CIRCULAR



Subject: <u>2021 COACH REMUNERATION</u>

Date: 5 October 2021

Document ID: 58, 2020-21

From: Natalie Couch, Administration Manager

Ph: 9287 5592 (Office Hours Mon to Fri, 8.30am to 5pm)

Email: ncouch@wafc.com.au

Audience: Club Committees, Board Members

Summary:	Action:			
Summary of Coach remuneration for the 2021 season.	Information only.			

76% of Coaches (228 of 299) were remunerated in 2021, down from 77% in 2019. A total of \$928,850 was spent on Coaches across the Perth Football League this season.

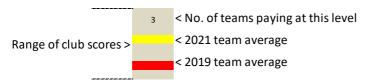
To assist clubs with Coach appointments for the 2022 season, please find a summary of payments on the following pages.

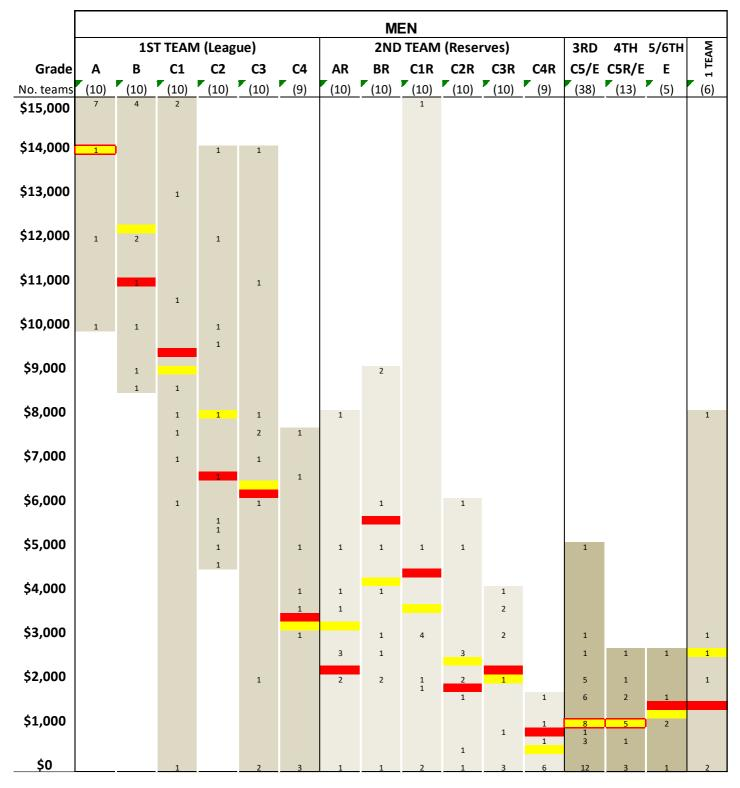
2021 PERTH FOOTBALL LEAGUE COACH REMUNERATION SUMMARY										ARY
Grade	Minimum Remuneration		Maximum Remuneration		Average Remuneration		# Unpaid Coaches	2019 Average		Change from 2019
Α	\$	10,000	\$	15,000	\$	14,100	0/10	\$	14,100	0.00%
AR	\$	-	\$	8,000	\$	3,200	1/10	\$	2,250	42.22%
В	\$	8,500	\$	15,000	\$	12,250	0/10	\$	11,500	6.52%
BR	\$	-	\$	9,000	\$	4,250	1/10	\$	5,720	-25.70%
C1	\$	-	\$	15,000	\$	9,050	1/10	\$	9,575	-5.48%
C1R	\$	-	\$	15,000	\$	3,575	2/10	\$	4,350	-17.82%
C2	\$	4,500	\$	14,000	\$	8,030	0/10	\$	6,730	19.32%
C2R	\$	-	\$	6,000	\$	2,430	1/10	\$	1,730	40.46%
C3	\$	-	\$	14,000	\$	6,300	2/10	\$	6,150	2.44%
C3R	\$	-	\$	4,000	\$	1,975	3/10	\$	2,275	-13.19%
C4	\$	-	\$	7,500	\$	3,289	3/9	\$	3,373	-2.49%
C4R	\$	-	\$	1,500	\$	333	6/9	\$	727	-54.15%
Single Team	\$	-	\$	8,000	\$	2,583	2/6	\$	1,200	115.28%
3rds	\$	-	\$	5,000	\$	1,000	12/38	\$	943	6.04%
4ths	\$	-	\$	2,500	\$	2,500	3/13	\$	1,045	139.23%
5ths/6ths	\$	-	\$	2,500	\$	1,000	1/5	\$	1,250	-20.00%
Womens A	\$	-	\$	4,000	\$	1,444	3/9	\$	963	50.07%
Womens B	\$	-	\$	1,500	\$	563	4/8	\$	875	-35.71%
Womens C1	\$	-	\$	2,500	\$	1,233	2/9	\$	489	152.27%
Womens C2	\$	-	\$	3,000	\$	1,194	2/9	n/	a	
Womens C3	\$	-	\$	3,000	\$	1,188	4/8	n/	a	
Womens C4	\$	-	\$	2,500	\$	1,100	2/10	n/	a	
Integrated	\$	-	\$	3,000	\$	818	5/11	\$	500	63.64%
PSC	\$	-	\$	5,000	\$	2,350	1/10	\$	2,075	13.25%
DBC	\$	-	\$	10,800	\$	3,230	1/10	\$	5,720	-43.53%
IDC	\$	-	\$	12,000	\$	2,325	2/10	\$	1,850	25.68%
LKC	\$	-	\$	2,500	\$	971	3/7	\$	985	-1.38%
WCC	\$	-	\$	4,000	\$	1,438	4/8	n/	a	
BJC	\$	-	\$	2,500	\$	1,250	1/10	\$	1,400	-10.71%
							71/299			

Figure includes payments to assistant coaches.

2021 PERTH FOOTBALL LEAGUE COACH REMUNERATION BENCHMARK

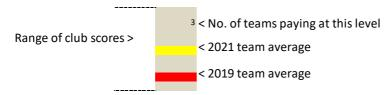
Measuring a club's remuneration of coaches per team. (Senior/Head/Assistants)






2021 PERTH FOOTBALL LEAGUE COACH REMUNERATION BENCHMARK

Measuring a club's remuneration of coaches per team. (Senior/Head/Assistants)



	WOMEN									
Grade	Α	_ B	C1	C2	C3	C4				
No. teams	(9)	(8)	(9)	(9)	(8)	(10)				
\$13,000										
\$12,000										
\$11,000										
\$10,000										
\$9,000										
\$8,000										
\$7,000										
\$6,000										
\$5,000										
\$4,000	2									
\$3,000				1	1					
. ,			1		1	1				
\$2,000	1		2	1	2	1				
72,000	1	2	2	2		2				
ć1 000	1	1	1	2 1		3				
\$1,000	1	1	1	1		1				
\$0	3	4	2	2	4	2				



INT

(11)