
# SKILL HIRE WAAFL GRAND FINALS



Saturday 8 & 15 September 2018

Community Based Football Since 1922 Official Publication of the Western Australian Amateur Football League (inc)



### FINALS SCHEDULE

	FINAT.

A	
(	
ξ.	
R	
١	
4	
T	
)	
F	
a	
0	
Ν	
1	
(	
)	
R	
I	
2	
Ī	
S	
ı	
R	
Ī	
7	
ď	
7	
1	
١	
(	
3	
(	
)′	
Γ	
T	
۱ ٔ	
R	
F	
3	
ς	
F	
1	
Ś.	
V	
7	
E	

PS Colts:	University	v	Curtin Uni Wesley	10.40am
Reserves:	Trinity Aquinas	v	Fremantle CBC	12.35pm
League:	Fremantle CBC	v	North Beach	2.30pm

### **GRAND FINALS**

### B GRADE @ EAST FREMANTLE OVAL

DB Colts:	Whitford	v	Swan Athletic	10.00am
Reserves:	Swan Athletic	v	North Fremantle	12.10pm
League:	Kingsley	v	North Fremantle	2.30pm

### C1 GRADES @ BASSENDEAN OVAL

ID Colts:	Bullcreek Leeming	v	Ballajura	10.00am
Reserves	Quinns Districts	v	Ballajura	12.10pm
League	Ballajura	v	Willetton	2.30pm

### C2 GRADES @ WYONG RESERVE 1

Reserves:	Warnbro Swans	v	Ocean Ridge	12.00pm
League:	Ocean Ridge	v	Warnbro Swans	2.30pm

### C3 GRADES @ KINGSWAY RESERVE

Reserves:	Cooldinia	V	Ellenbrook	12.00pm
League:	Coolbinia	v	Kwinana	2.30pm

### C4 GRADES @ GOSNELLS OVAL

LK Colts:	Jandakot	V	Secret Harbour	10.00am
Reserves:	Jandakot	v	Cobras	12.10pm
League:	Iandakot	v	Osborne Park	2.30pm

### D1 GRADES @ RICHARD GUEFLI RESERVE

BJ Colts:	University	v	Whitford	10.00am
Reserves:	Curtin Uni Wesley	v	University	12.10pm
League:	Fremantle CBC	v	University	2.30pm

### E GRADES @ WANNEROO SHOWGROUNDS

E3:	Ballajura	v	Forrestfield	11.00am
E2:	Fremantle CBC	v	North Beach	1.15pm
E1:	Noranda	v	Roleystone	3.30pm

PATRONS ARE NOT PERMITTED TO BRING ALCOHOL INTO ANY VENUE OR CONSUME IT OUTSIDE OF LICENSED AREAS

### A BRIEF HISTORY

Beginning in 1922, the WAAFL has grown from what started as a small six team competition to the largest single organised football league in WA.

In its 97th year with 66 clubs, 248 teams and over 10,500 registered players, the WAAFL caters for male players as young as 16 and female players as young as 17 to provide a quality high standard competition whilst accommodating considerable volunteer personnel and social supporters.

For many players the WAAFL provides a superior football competition for those not wishing to endure the commitment to WAFL training due to study commitments, career commitments or simply a lifestyle that considers football as a recreational pursuit.

The WAAFL is also the beginning point for many well-known WAFL and AFL personnel, starting their careers in amateur football and becoming the football champions of tomorrow.

High profile players and our Colts League name-sakes include Phil Scott, Drew Banfield, Laurie Keene, Brett Jones and two-time Sandover Medallist Ian Dargie all who played for the West Coast Eagles.

### 2018 BOARD MEMBERS



SAM BIRMINGHAM President



GEORGE NICHOLLS Vice President



BILL ARMSTRONG Board Member



MARK BURGESS Board Member



MATT GRANT Board Member



JON KNOX Board Member



SARAH MICHELL Board Member



SCOTT RAUSCHENBERGER Board Member



ROB STEEL Board Member

### **STAFF**

DAVID ARMSTRONG- General Manager GEOFF PALMER- Operations Manager ASHLEA RENSHAW- Operations Coordinator NATALIE COUCH- Administration Manager JESSICA HANCOCK- Marketing & Media Officer GREG GILBEE- Integrated Football Coordinator BRENDAN KAYS- Competition Integrity Officer

### PRESIDENT'S REPORT

The 97th WAAFL season concludes with 25 grades competing in Grand Finals across the first three Saturday's in September.

On behalf of the WAAFL I would like to congratulate each club and its players, officials, coaches and volunteers who are involved in this year's Grand Finals.

Congratulations also to all award winners who were recognised at our annual Medal Presentation Dinner held on Monday 3 September.

On behalf of the competition, I would also like to congratulate the umpires who have been rewarded with selection to officiate in the most important matches of the year. Without umpires it would not be possible to have a game and we thank you for your time and effort over the course of the season.

The WAAFL was once again greatly supported by our sponsors, the West Australian Football Commission, West Coast Eagles Football Club, Carlton and United Breweries, Burley, Midway Ford, Elastoplast, Australian Physiotherapy Equipment and Skill Hire.

The WAAFL is recognised as one of Western Australia's leading metropolitan sporting competitions and plays a vital role in

developing and encouraging participation at various levels of ability across the community. At a club level, our volunteers selflessly contribute many hours each weekend and we thank you for your dedication to keep your club striving forward.

Many thanks to all those associated with clubs who have not made the Grand Final this year. I wish you all the best in your preparations for the 2019 season and we look forward to seeing you again next year.

I am privileged to be part of a group of dedicated volunteers who make up the WAAFL Board. Together they give their time to implement strategies to keep improving our competition; partnering with key stakeholders to help attract new players and officials, investing in the development of club administrators, and supporting the continued growth of Australian Rules Football throughout the metropolitan community.

Good luck to all our competing teams and I hope you enjoy the 2018 Grand Finals.

Sam Birmingham President



# COMMUNITY TAB SPORTS GRANTS

\$4000 TO GO TOWARDS YOUR SPORTING CLUB



### Community TAB is giving one grant EVERY month to sporting clubs in WA!

Community TAB is providing grants to regional and metropolitan sporting clubs in WA to further our support of the WA sport and recreation industry.

Don't miss your chance to receive a donation from Community TAB for your local sporting club.

### Apply today at *communitytab.com.au*

\*Terms & Conditions apply







Community TFB



### WAAFL INTEGRATED FOOTBALL

The WAAFL Integrated Program welcomed two new teams to the competition in 2018 with North Beach and Willetton Football Clubs fielding sides to bring the total number of teams to nine. The Integrated program grew to 234 players in 2018.

On Sunday 8 April, 51 players were given the opportunity to play on Optus Stadium as a curtain raiser to the West Coast Eagles v Geelong match. The curtain raiser is an annual event in the Integrated Program and one which all players look forward to.

The WAAFL State Integrated Team competed at the AFL National Inclusion Carnival in June. The week-long event held in Launceston, Tasmania kicked off with a lightning carnival which saw WA win two out of the seven matches played, leaving them to qualify for Pool B along with the Northern Territory, Tasmania and NSW/ACT.

WA had wins over NSW/ACT and Tasmania in their Pool B matches, finishing on top of the ladder by percentage in the Pool B division.

Coming into the Grand Final, WA had lost their previous two matches against the Northern Territory at the carnival going down by 26 points in the lightning carnival and 13 points in their Pool B Game 1 match.

Western Australia ran out 14-point winners, giving them their best finish at an AFL National Inclusion Carnival.

David Hallows was awarded the Best on Ground Medal for the Grand Final and was also rewarded with All Australian selection for his performance across the carnival.

Kyron Timms was named as WA's Most Valuable Player while Alex Seymour received the most improved/coaches award.

While the trip was predominantly about football there were some sightseeing opportunities as well with the team enjoying a day trip to Ben Lomond to see snow as well as visiting the iconic Cataract Gorge.

# **Elastoplast**

SPORT

**Prevention is** better than cure.

Protect yourself against injury with the Elastoplast Sport range of sports medicine products. Exclusively used by Sports Medicine Australia and the Australian Institute of Sport and many other elite sports clubs across Australia and New Zealand.

For all your Sports Medicine needs.

Official Supplier







**PHYSIOTHERAPY** ASSOCIATION

- RIGID STRAPPING TAPES
  ELASTIC ADHESIVE BANDAGES
  HOT&COLD PACKS
  MOUTHGUARDS





Available from your Local Pharmacy, Grocery Store or preferred Sports Medicine Wholesaler.



Customer Service: 1800 269933 toll free

www.elastoplastsport.com

Beiersdorf ®=Reg. tm. Beiersdorf AG. Always read the label. Use only as directed. If sympotms persist see your healthcare practitioner.

# WEST COAST EAGLES STATE U23 AMATEUR TEAM



The West Coast Eagles State U23 Amateur Team came up against the WA Country Football League on Friday 1 June.

It was a closely contested match during the first quarter with the WACFL kicking the first goal more than twelve minutes into the match. The WAAFL responded well with goals to Ryan Ekert and Lucas Francis. The margin just four-points to the WACFL at quarter time.

The second quarter was dominated by the WACFL which saw them kick six goals straight to two behinds in a quarter which ultimately decided the match and blew the margin out to thirty-eight points at half time.

The WAAFL held the country side to just one goal in the second half but couldnt close the margin, going down by 34 points.

Matthew Ah Siu was named Best on Ground for the WAAFL.

WAAFL 2.3 2.5 3.6 4.7 (31) WACFL 3.1 9.1 9.4 10.5 (65) On Saturday 7 July the team travelled to Trevor Barker Oval in Melbourne to take on the Victorian Amateur Football Association.

The oval in Sandringham was situated just metres from the beach as the swirly winds made for challenging conditions.

The WAAFL side started strong with just three points separating the teams at quarter time.

After half time the WAAFL managed to push the lead to 15 points but unfortuantly the VAFA dominated play after this kicking five goals to one in the second half to run out 16 point winners.

Matthew Ah Siu was named Best on Ground while Luke Pearson was voted by the VAFA as WA's best player.

WAAFL 2.4 5.4 6.6 6.8 (44)



# WEST COAST EAGLES STATE COLTS AMATEUR TEAM



The WAAFL Colts took on the WACFL Colts at Lightning Park on Friday 1 June. It was a fast start from the WAAFL with early inside fifty's. Their structures also held up well with the ball rebounding into the forward line on several occasions. They managed just two goals despite controlling most of the play.

The second quarter was closely contested with the WACFL kicking two goals within the first ten minutes to even up the score. The WAAFL fought back in the last half of the quarter to dominate play with Cooper Caimanos kicking the only WAAFL goal for the quarter.

The match remained even throughout the second half however, the WAAFL were rewarded for their first half efforts by putting more pressure on the scoreboard. The WAAFL kicked a further three goals in the third quarter and five goals in the fourth quarter, holding the WACFL to just three goals for the entire half.

The WAAFL Colts running out thirty-seven-

point winners, claiming the Neil Judge Shield for the first time since 2013.

WAAFL 2.3 3.4 6.6 11.7 (73) WACFL 0.1 2.1 3.5 5.6 (36)

The second match of the program was against the WAFL State 16's on Friday 15 June at Subiaco Oval.

The WAAFL kicked the first goal of the match from the boot of Jackson Bowen however, the WAFL dominated the play from this point kicking nine goals to one in the first half.

In the second half, the WAFL added a further eight goals with the WAAFL managing just the five goals for the half to eventually go down by 66 points.

WAAFL 1.0 1.0 4.3 6.7 (43) WAFL State 16's 2.2 9.4 15.4 17.7 (109)





DON BAKER joined the Wembley AFC in 1961 playing 50 A Grade games.

From 1970-1974 he was the Club Secretary before taking on the role of President from 1978-1979.

At the WAAFL he held the role of Junior Vice President, Vice President and was the President from 1992-1995. Don was also part of the WAAFL reinstatement sub committee and the WAAFL Hall of Champions Selection Subcommittee.

Don was also heavily involved with the WAAFL State programs from 1974 to 1988.

Don was made a Life Member of the WAAFL in 1983 and Life Member of the AAFC in 2015.

The B Grade Grand Final winning team is awarded the D.R Baker Cup.

DOUG FRAME started playing at Bayswater in 1960 playing 197 games.

He was the club delegate to the WAAFL from 1969-1975. He was the Bayswater Reserves Coach in 1975 and 1976.

He was on the club's executive for more than 21 years.

Away from his club, Doug was on the WAAFL board of Management for 23 years .

Doug was also the assistant Team Manager, a State Team Selector, State Team Manager and the Manager of the WAAFL State carnival team.

Doug goal umpired 789 WAAFL games.

The clubrooms at the Bayswater FC are known

as "The Jamieson Frame Pavilion", named after Doug Frame and Colin Jamieson, another Bayswater Hall of Champions Inductee.

Doug was elected a Life Member of the WAAFL in 1986 and passed away on 31 July 2007.

GREG MASKIELL started playing with the University FC in 1969, playing over 125 games.

He played A Grade from 1970 to 1977 playing in grand finals in 1970, '71, '72, '73 and '77, winning two premierships in 1970 and 1977.

He won the Club Fairest and Best in 1972 and was runner up in 1973 and 1977.

Greg was a WAAFL State Representative in 1972 and 1973 and was selected as an All Australian Amateur Representative in 1973.

Greg held roles at University such as Treasurer, Vice President, Club Physiotherapist and in 1981 he was recognised as the Clubman of the Year.

In 1985 he was awarded Life Membership of the University Football Club.

Greg also held roles as the State Team Physiotherapist, State Selector and All Australian Amateur Team Physiotherapist. He also spent nine years on the WAAFL Board.

In 1995 Greg was the recipient of the WAFC Certificate of Recognition for Voluntary Service to Football and was made a Life Member of the WAAFL.

The Best on Ground player in the Phil Scott Colts Grand Final is awarded the Greg Maskiell Medal.

### **BOARD UPDATE**

### WAAFL TO REBRAND TO PERTH FOOTBALL LEAGUE

As presented at the WAAFL Medal Presentation Night, 3rd September 2018, the WAAFL is proposing to rebrand to the Perth Football League for 2019.

After gaining feedback from clubs, sponsors and WAAFL Life Members, the WAAFL Board proposes to re-brand the competition to reflect the transformation of the WAAFL and the footy landscape over recent years.

"We believe the Perth Football League reflects our transformation from that 6 team mens competition in 1922 to a contemporary league with 248 mens and womens teams across 25 grades as we are today", remarked WAAFL General Manager, David Armstrong.

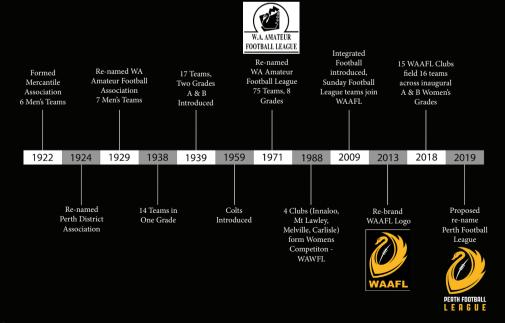
"We play in Perth, we play football and we play in a league", he added.

Armstrong further added that dropping the word "amateur" and being known as the Perth Football League will not diminish our commitment to remaining an amateur competition.

The Perth Football League will identify a clearer pathway for young men and women from across the Perth metropolitan area transitioning from junior to senior football clubs.

The proposed name change will be the WAAFL's fifth name change in its 97-year history.

### WAAFL HISTORY TIMELINES



### **BOARD UPDATE**

### PLAYER POINTS SYSTEM

The WAAFL Board has agreed in principle to implement a Player Points System for the 2019 season.

A player points system was identified by WAAFL Amateur Status Working Party as the preferred strategy to limit player inducements to change clubs and thereby reduce the payment of players.

The WAAFL Amateur Status Working party, comprising 15 clubs, met throughout 2015 and explored all facets of alleged player payment.

"Clubs wanted the League to crack down on alleged player payments," said WAAFL General Manager, David Armstrong.

"A player points system is effectively the last recommendation from the working party to be implemented", he added.

A player points system primarily restricts clubs from playing a high number of elite players. This is achieved by each player being assigned player points based on their previous playing history within a total team points cap. The WAAFL Board has reviewed player points system from Victorian and South Australian community leagues together with previous WAAFL Amateur Status Working Party models trialled in 2016.

The WAAFL Board gained feedback from clubs in 2018 regarding proposed models.

The WA Football Commission has endorsed the introduction of a state-wide player points framework across the WAAFL and WA Country Football League to support its strategy on player payments.

A final player points system is yet to be determined for 2019.

Other working party recommendations that have been implemented include the introduction of a Whistleblower Policy, additional penalties and increasing player information and education of the amateur status

The WAAFL employed a Competition Integrity Officer in 2016 to support this work.






# PROUD TO BE THE OFFICIAL FOOTBALL OF THE WAAFL

With over 110 years of manufacturing footballs in Australia, Burley is pleased to continue its support the of WAAFL.

All WAAFL footballs are made in Western Australia by an Australian owned company.



visit our website to view the extensive range of quality footballs.

www.burley.net.au



### **GRAND FINAL QUIZ**

- How many teams were undefeated after the home and away season in 2018?
  - a) 10
  - b) 4
  - c) 20
- 2. How many WAAFL matches were fixtured this year?
  - a) 2543
  - b) 1580
  - c) 2025
- 3. How many Clubs had a Women's team in 2018?
  - a) 15
  - b) 17
  - c) 20
- 4. What was the highest winning margin?
  - a) <u>155</u>
  - b) 200
  - c) 100

- 5. How many matches were a draw in the 2018 Home & Away season?
  - a) 15
  - b) 25
  - c) 5
- 6. Which Club had the most teams make finals this season?
  - a) Fremantle CBC
  - b) North Beach
  - c) University
- 7. How many clubs have a tiger as their emblem?
  - a) 8
  - b) 3
  - c) 5
- 8. What was the average winning margin in matches this season?
  - a) 30
  - b) 56
  - c) 22



326 Great Eastern Highway Midland WA 6056

PH: 9274 4444

www.midwayford.com.au

PROUD SPONSORS OF THE WA AMATEURS FOR 10 YEARS

# BRIGHT FUTURE FOR WOMEN'S COMPETITION AFTER SUCCESSFUL FIRST SEASON

The WA Amateur Football League launched a Senior Women's competition in 2018.

The formation of the WAAFL Women's competition identified the need for a senior community competition as well as creating a pathway towards the WA Women's Football League.

After significant interest in the competition, two grades were formed with seven teams-Bayswater, Curtin Uni Wesley, Kingsley, North Beach, Quinns Districts, University and West Coast fielding teams in A Grade. While nine teams- Cockburn Lakes, Cottesloe.

Forrestdale, Gosnells, Hills Rangers, Nollamara, Rossmoyne, University and Warnbro Swans fielded teams in the B Grade division.

The competition saw 649 players take the field with 498 of those being newly registered players and 151 transferring in from other leagues.

With new clubs already looking to field a Women's side in 2019 the WAAFL Senior Women's competition is set to build on what was already a successful first season.

University A Grade Premiers



Cottesloe B Grade Premiers





### ASHMAN CLAIMS TOP HONOUR AT WAAFL AWARDS

On Monday 3 September the Crown Ballroom was filled with over 900 guests to celebrate the 2018 WAAFL season.

One of the biggest attendances in recent years saw many awarded for their outstanding seasons.

Scarborough's Joel Ashman took out the night's top award as he received the CJ Jamieson Medal as the A Grade Best and Fairest player.

A first-time winner of the award, Ashman polled 20 votes in eight games including five best on ground performances. Ashman finished runner up for the award in 2017 falling short by just one vote.

Ashman finish two votes ahead of Nicolas Reid from North Beach, while a three-way tie for third position saw Trinity Aquinas' Jamie Birrell and Dene White and Scarborough's Marc Re finish on 16 votes.

Andrew Fisher from Kingsley won the TR Howard Medal as the B Grade Best and Fairest winner. The win saw Fisher claim a fourth straight association Best and Fairest after claiming the C1 medal for the past three seasons.

The top colts award went to Oskar Tothill from North Beach who claimed his first NK Donaldson Medal. Oskar finished eleven votes clear of second placed Samuel Bourne from Curtin Uni Wesley. Oskar polled votes in ten matches including an impressive seven best on ground performances.

For the first time the night featured Women's Awards as 2018 saw the launch of our Women's competition.

The A Grade Women's Best and Fairest was a tie between Rebecca Viney from North Beach and Jessie Barker from Curtin Uni Wesley. Rossmoyne's Phoebe Cahill took out the Best and Fairest award for the Women's B Grade while Clair Edwards kicked 23 goals for the season to be awarded the Women's A Grade leading goal kicker.

The Men's A Grade Leading Goal Kicker award went to Kingsway player Michael Wood who kicked 61 goals for the year. Kingsley's James Del Borrello won the B Grade Leading Goal kicker award with 74 goals.

The Ron Webster Memorial Award for the Senior Champion Club was awarded to Jandakot Football Club who had an impressive year with their league, reserves and colts' sides all making the Grand Final.

The TK Naylor award for the Colts Champion Club was awarded to Secret Harbour. The champion club awards are calculated by both on and off field points with points awarded for each win, meeting attendance, payments, paperwork submitted on time. Points are deducted for send offs and for match day fines.

The LA Tetley award for best player of the 2018 State Program was awarded to Matthew Ah Siu from Bullcreek Leeming for his performance across the two state matches which saw him awarded Best on Ground on both occasions.

Ian Wright from Kalamunda won the Administrator of the Year while Secret Harbour's Russell Swanson won the Ken Armstrong Senior Community Coach of the Year Award.

Full list of winners can be found on the next two pages.

# 2018 FAIREST & BEST MEDAL WINNERS

A GRADE				C2 RESERVES	
1 Joel	Ashman	Scarborough	20	1 Jack Coppen Warnbro Swans	16
2 Nicolas	Reid	North Beach	18	2 Jake Brearley Swan Valley	14
3 Jamie	Birrell	Trinity Aquinas	16	2 Anthony O'Connell Ocean Ridge	14
3 Dene	White	Trinity Aquinas	16	3 Storm Janczyk Warnbro Swans	13
3 Marc	Re	Scarborough	16	3 Jarryd Singleton Ocean Ridge	13
A RESERVE	S			C3	
1 Klinton	Williams	Curtin Uni Wesley	17	1 Jake Tregear Kwinana	27
2 Matlias	Calligaro	Trinity Aquinas	14	2 Steven Wilby Mosman Park	19
3 Christian	Gillard	Wembley	13	3 Michael Piper Brentwood Boora- goon	16
3 Adam	Swain	North Beach	13	goon	
				C3 RESERVES	
B GRADE				1 Neill Madeira Coolbinia	25
1 Andrew	Fisher	Kingsley	25	2 Sam St Jack Kwinana	15
2 Jake	Mirco	North Fremantle	19	3 Josh Satie Ellenbrook	14
3 David	Mckinlay	Mt Lawley	17		
D DECEDIA	0			C4	
B RESERVE				1 Jesse Musika Cockburn Lakes	23
1 Brent	Mcpherson	Swan Athletic	24	2 David Cass Rossmoyne	17
2 Jack	Byrne	Maddington	17	3 Neil Martin Yanchep	15
3 Michael	Clark	Whitford	14	3 Anthony Nodari Jandakot	15
3 Joseph	Dearnley	Maddington	14		
3 Kempton	Sing	North Fremantle	14	C4 RESERVES	
				1 Mitchell Cornell Cobras	21
C1				2 William Korosec Jandakot	15
1 Jayden	Woods	Gosnells	38	3 Matthew Hatch Yanchep	14
2 Mitch	Kleppe	Willetton	23		
3 Daniel	Macaulay	Bassendean	17	D1	
C1 RESERV	EC			1 *Monte Pollard Fremantle C.B.C	21
1 Jake	Roberts	Bassendean	28	2 Andrew Jonson Curtin Uni Wesley	20
2 Nathan	Hansen	Gosnells	17	3 Thomas O'Sullivan Fremantle C.B.C	18
3 Chan Woo		Willetton	15		
				D1 RESERVES	
C2				1 Jesse Wilson Curtin Uni Wesley	31
1 Jayden	Magro	High Wycombe	28	2 Andrew McCarrey Curtin Uni Wesley	20
2 Benjamin		Ocean Ridge	21	3 Robert Scantlebury North Beach	18
3 Alan	McDonald	Warnbro Swans	16	*Incligible	
	C: 1	0 : 0 : 1 = 1	1,		

3 Jack

Steel

Canning South Perth 16

the second secon	all face de allegans de la participa de la par	Make the state of				in the second		7,00	
E1				PHIL SC	ОТ	T COLTS			
1 Blake	Collins	Forrestdale	24	1 Oskar		Tothill	North Beac	:h	23
2 Peter	Garrett	Noranda	23	2 Samu	el	Bourne	Curtin Uni	Wesley	15
3 Samuel	Lewis	Roleystone	22	3 Ryan		Donaldson	University		14
				3 Jack		Jennings	Wanneroo		14
E2				3 Samu	el	Monkhouse	University		14
1 James	Hay-Hendry	North Beach	31	3 Zaac		Morgan	Scarborouş	gh	14
2 Jay	Allison-Gree	n North Beach	21						
3 Bradley	Robertson	Warnbro Swans	19	DREW F	BAN	FIELD COLTS			
				1 Ben		Marmion	Whitford		16
E3				2 Maxp	hil	Kelly	Forrestdale	:	14
1 Philip	Shaw	Forrestfield	20	2 Jordo	n	Long	Swan Athle	etic	14
1 Daniel	Wilson	Ballajura	20	3 Ben		Avery	Collegians		12
2 Benjamin	Pitcher	Ecu	18						
3 Daniel	Fitzgerald	Gosnells	17			E COLTS			
				1 Elliot	t	Laurance	Ballajura		30
WOMEN'S A	GRADE			2 Scott		Price	Canning V	ale	24
1 Jessie	Barker	Curtin Uni Wesley	16	3 Jesse		Millar	Melville		18
1 Rebecca	Viney	North Beach	16						
2 Clare	Harper	Kingsley	15			ENE COLTS			
3 Lauren	Carrick	<b>Quinns Districts</b>	10	1 Darcy		Sunter	Mosman Pa	ark	24
3 Ebany	Goddard	<b>Quinns Districts</b>	10	2 Thom		Leary	Cobras		20
				3 Lewis		Daisley	Mosman Pa	ark	18
WOMEN'S B	GRADE			3 Lachl	an	Wilkins	Jandakot		18
1 Phoebe	Cahill	Rossmoyne	16			TO COTTO			
2 Taniesha	Quince	Nollamara	13		ION	ES COLTS	7171 to C 1		
2 Michelle	Watson	Gosnells	13	1 Luke		Hinchliffe	Whitford		17
3 Kelly	Lawrie	Forrestdale	11	2 Danie		O'Leary	University		13
3 Natasha	Rigby	Cottesloe	11	3 Jayden		Bradley	Whitford Fremantle	C D C	12
				3 Matth 3 Luke	iew	Geaney Mann	North Beac		12 12
LEADING G	OAL KICKER	s		3 Luke		Mann	North Beat	:11	12
A Grade	Michael Woo		61	ADMIN	OF	THE YR Ian	Wright	Kalamuno	da
B Grade		orello Kingsley	74	COACH	OF	THE YR Rus	sell Swanson	Secret Ha	rbour
Women's A	Clair Edward		y 23	L.A TET	LEY	AWARD Mat	thew Ah Siu	Bullcreek	Leeming
				Best Sta					
MIDWAY FO	ORD UMPIRE	OF THE YEAR							
Panel Umpir	e Jarrod Hodg	e				TER MEMORI	AL		
Club Umpire	Harrison Ma	rino Bullcreek Leemin	g	CHAMP				Jandakot	
				TK NAY CHAMP		R N COLTS CLUI	3	Secret Ha	rbour

CATOM CONTRACTOR

### **B GRADE**

EAST FREMANTLE OVAL 2.30PM KINGSLEY V NORTH FREMANTLE





1 Fisher A (C)	1 Palumbo J
2 Djulbic T	2 Feeney T
3 Djulbic B (VC)	3 Main N
4 Gavranich B	4 Hill M
5 Stanton L	5 Prigmore D
6 Langeberg C	6 Feeney A
8 Del Borrello J	7 O'Donnell L
9 Mant M	8 Stephen A
10 Chamberlain M	9 Hunter J
11 Arnold M	10 Carlson C
12 Dearle S	11 Sgherza J
13 Chambers M	12 Barton A
14 Mackay B	13 Clayton J
15 Rozario J	14 Ryan L
16 Mitchell J	15 Fannon C
17 Kezic A	16 Dalton R
18 Mackay C	17 Mirco J
19 Drummond D	18 Clark D
20 Caputi B	19 Stacey G
21 Green D	20 Sorrell K
22 Pegoraro N	21 Battel J
23 Barton C	22 Leech B
24 Dickie M	24 Turner L
25 McCormack D	25 Mirco J
26 Hardman A	Cripps A
27 Symes J	Crisci G
39 Atkinson J	Looby C
40 Loo J	Marusco A

COACH	COACH
Antoni Grover	Shane Woewodin

1/4 Time	1/2 Time	3/4 time	Final
UMPIRES			
F: D Hitchco	ock, N DeGr	aaf, J Smart	

Rees A

B: D Appleby, M Bonini, P Pooley G: N Ascott, J Norman

### LAST TIME THEY MET

<u>B</u>	G	R	A.	D.	<u>E</u>	
R	D	5				

Kingsley 15.6 (96) North Fremantle 12.11 (83)

RD 14

North Fremantle 9.11 (65) Kingsley 8.9 (57)

2nd Semi Final

Kingsley 17.12 (114) North Fremantle 5.7 (37)

### **B RESERVE**

RD 9

Swan Athletic 5.7 (37) North Fremantle 7.9 (51)

RD 18

North Fremantle 8.3 (51) Swan Athletic 7.8 (50)

2nd Semi Final

North Fremantle 5.3 (33) Swan Athletic 7.6 (48)

### **DREW BANFIELD COLTS**

RD 1

Whitford 5.6 (36) Swan Athletic 7.7 (49)

RD 10

Swan Athletic 10.8 (68) Whitford 4.7 (31)

2nd Semi Final

Swan Athletic 6.8 (44) Whitford 11.6 (72)

B Grade Winning Team Awarded the D.R Baker Cup.

Drew Banfield Colts Winning Team Awarded the C.R Gibson Trophy

### **B RESERVE**

EAST FREMANTLE OVAL 12.10PM SWAN ATHLETIC V NORTH FREMANTLE





1 Foster I 2 Corcoran D 3 Mcdonald I 4 Palumbo J 5 Rees A 6 Huddleston T 7 Pepe D 9 Rees J 10 Marusco A 11 Consolati A 12 Crisci G 13 Lawler B 14 Cripps A 15 Delahaunty M 16 Webster K 18 D'Alton R 19 Clarkson L 21 Sing K 22 Mainwaring S 23 O'Neill S 24 Mcgrath J 25 Looby C 26 D' Andrea N 27 Golding B 28 Turner J 29 Minervini A 30 MinervinI L 33 Price S

1 McArthur L
2 Barker N
3 Herron S
4 Best C
5 Ker B
6 Erceg A
7 Davey C
8 Polmear B
9 Stewart L
10 Barbato L
11 Chrisp K
12 Laurie S
13 Pavlinovich D
14 Saines T
15 Kalimeris T
16 Mcpherson B
17 Scarfone C
18 McWilliam T
19 Embley J
20 Chabriere J
21 Finlay D
22 Grey D
23 Mcpherson L
26 Beirouti S
30 Yukich C

COACH		COACH	
Luke Pratt		Clint Wilts	hire
1/4 Time	1/2 Time	3/4 time	Final

UMPIRES
F: S Scott, L Bowie
B: M Popham, C Taylor
G: S Campagna, C Pyper

### **DREW BANFIELD COLTS**

EAST FREMANTLE OVAL 10.00AM WHITFORD V SWAN ATHLETIC





POTRALL CLUB	TOOTBALL CLUB
1 Boyce S	1 Hodgkin S
2 Knights J	3 Manning Z
3 Marmion B	4 Maringoni R
4 Falstead D	5 Ashby D
5 South A	6 Hunter J
6 Cooper J	7 Fowler S
7 Hunter J	8 Taylor L
8 Higgins J	9 White J
9 Hazzard J	10 Hay S
10 Kirwin C	11 Alvaro J
11 Somers R	12 Fryer J
12 Mola Z	13 Ashby L
13 Saunders L	14 Hearne Z
14 Higgins C	15 Stanicich T
15 Carter N	16 Neretlis I
16 Moore J	17 Beale M
17 Michell L	18 Marrell M
18 Tapper B	19 Houston J
19 Ward L	20 (P) Long J
20 Benstead J	21 Grimson J
21 Johnson C	22 McPherson L
22 O'Callaghan L	23 Sarich Z
23 Fitzpatrick R	24 Collins M
24 Wasley B	25 Higgins K
25 Allen C	26 Walsh J
26 Keyser C	27 Begovich D
27 Mackay L	28 Philip A
28 McCallum G	29 Godsell N
29 Monaghan B	34 Russo M
30 Wall B	Hatch M

1/4 Time	1/2 Time	3/4 time	Final
UMPIRES			
F: B Nairn, T Cooper			
B: D Hopkins, S Pooley			
G: B Tait, B	Ricetti		

COACH

Jason Borg

COACH

Adam Salecic

### C1

### BASSENDEAN OVAL 2.30PM BALLAJURA V WILLETTON





1 Blackley M	1 Burvill M
2 Rimbas M	2 Legg B
3 Vernon A	3 Myors D
4 Hooper K	4 Palmer M
5 Mirco N	5 Bennett J
6 Blanch H	6 Kennedy J
7 Hodgson C	7 Pratley J
8 Dougan B	8 Ingram H
9 Bergman B	9 Clouter A
10 Shea W	9 Doig A
11 Grygorcewicz B	10 Halton S
12 Hodgson T	11 Chandler D
13 Gare J (VC)	11 Fry T
14 Rodger D	12 Anderson H (C)
15 Oxtoby R	13 Hallam W
16 Kane J (C)	14 Gotti B
18 Dobson J	15 Coleman J
19 Middleton B	17 Ho N
20 Bolin J	18 Steacy M
21 Caporn K	19 Rowlands S
22 Blackley M	20 Kleppe M
23 Tran K	21 Ellis B
24 Edwards J	22 Douglas L
25 Noble J	23 Philp D
26 Ross R	25 LoCicero A
20 1000 10	23 Lociccio 11

COACH	COACH
Neil Harvey	Lance Lennen

28 Mirabella T 29 Bunter A

1/4 Time	1/2 Time	3/4 time	Final
UMPIRES			
F: E Frahamer, J McMahon, B Blechynden			
B: D Holland, A Popham			
G: M Tompkins, G D'Uva			

### LAST TIME THEY MET

### C1 GRADE

KD 4	
Willetton	8.3 (51)
Ballajura	8.6 (54)

DI	1	2
	- 1	.)

KD 13	
Ballajura	15.7 (97)
Willetton	11.3 (69)

### C1 RESERVES

RD 5	
Ballajura	9.4 (58)
Quinns District	11.11 (77)

### RD 14

Quinns District	5.5 (35)
Ballajura	8.10 (58)

### 2nd Semi Final

ziia ociiii i iiiai	
Ballajura	9.10 (64)
Ouinns District	11.5 (71)

### **IAN DARGIE COLTS**

### RD 1

Ballajura	9.11 (65
Bullcreek Leeming	4.5 (29)

### RD 10

Bullcreek l	Leeming	7.11	(53)
Ballajura		4.3	(27)

### C1 RESERVES

### BASSENDEAN OVAL 12.10PM QUINNS DISTRICTS V BALLAJURA





1 Lovera L	1 Simonides S
2 Garrett K	2 Power B
3 Short J	3 Charles T
4 Pankasz B	4 Hicks A
5 Forsyth D	5 Dennis K
6 Lewis D	6 Duva T
7 Andrew S	7 Letch G
8 Ioppolo J	8 Unwin D
9 Jones J	9 Barnett K
10 Saleh I	10 Bowers A
11 Aylward S	11 Saylor P
12 Yorkshire H	12 DeCorsey A
13 Towler J	13 Cross D
14 Scott K	14 Hockaday D
15 Colella R	15 Noble J
16 Fitch A	16 Dazkowskyj N
17 Michell W	18 Grygorcewicz B
18 Gordon J	19 Linthorne D
20 Hawkins E	20 Blackley M
21 Morrell T	21 Russell C
22 Westlund R	22 Bunter A
23 Tippett S	23 Jenkins S
24 Cream J	24 Wright B
25 Waterfield R	26 Wylde M
26 Santino W	27 Edmonds T
27 Cordiano M	28 Parfitt M
28 Allardyce S	

COACH	COACH
Steve Russell	Stuart Jenkins

29 Wilkins C

IAN	DAR	KGI.	ΕC	OL1	ľS
-----	-----	------	----	-----	----

BASSENDEAN OVAL 10.00AM BULLCREEK LEEMING V BALLAJURA





1 French M	1 Linthorne B
2 Gray C	2 Scott L
4 Giudicatti J	3 Gare J (C)
5 Barone D	4 Maye K
6 Briffa V	5 Mitchell B
7 Stewart J	6 Gare J
8 Whitaker M	7 Spero P
9 Turley J	8 Laurance E
10 Hall L	9 Bolin T
11 Hardie J	10 Coci D
12 Turner M	11 Franklin J
13 Fuller Z	12 Britza A
14 Watts M	13 Jolley M
15 Peake T	14 Martin J
16 Roche B	15 Valenti J
17 Nichols A	16 Eades T
18 Thomas Z	18 Young J
19 Spalding C	19 Marriott B
20 Liddelow C	20 Watterston M
21 Whitaker S	21 Fougt D
22 Gedge L	22 Golos M
23 Wilson B	23 Rose L
24 James C	24 Cataldo J
25 Fairbairn J	26 Blair B
26 Smith Z	29 Hedlam M
27 Donjerkovich	D 30 Mckenna H
28 Newton R	31 Callaghan A
29 Waters N	35 De Nicolis J
30 Reid M	

31 Spelice N	
COACH	COACH
John Mansbridge	Paul Mitchell

1/4 Time   1/2 Time   3/4 time   Final			1/2 Time	3/4 time	Final		
		TIMDIDEC					
CIVII IICEO							
G: R Clarke, C Johns			G: L Hicks, M Tomsons				
	eves olmes	eves	UMPIRES eves F: C Giglia- olmes B: C Duxbu	UMPIRES eves F: C Giglia-Smith, A Iro olmes B: C Duxbury, D Duxbu	UMPIRES eves F: C Giglia-Smith, A Ironside olmes B: C Duxbury, D Duxbury		

### C2

### WYONG RESERVE 1 2.30PM OCEAN RIDGE V WARNBRO SWANS



1 Kos I

2 Mackie J

3 Cooper D



2 Gaiger J

4 Ware M

3 Sermon M

3 Cooper D	4 Walt Wi
4 Blurton D	5 Tyler H
5 Maitland R	6 Agnew L
6 Brazier E	7 Palermo K
7 Price C	8 Lynn J
8 O'Dea R	9 Rozvaczy M
9 Whitaker B	10 Adams J
10 Gould R	11 Ball J
11 Harrison R	12 Hunter S
12 Maxwell J	13 Victor A
13 Gilbody S	14 Voges B
14 Reynolds J	15 Schubert T
15 Ashworth T	16 Booth J
16 Eversden R	17 Davis H
17 McKenzie A	18 Hawksley J
18 Meyers B	20 Shepherd L
19 Richards L	21 Gazzola T
20 Nixon S	22 Pearce M (C)
21 Mckenzie B	23 Harris-geoghegan B
22 Gilbody J	24 Elward R
23 Crisp A	25 Bell M
24 Russell J	26 Smith M
25 Richardson J	30 Wilson C
	33 Shepherd L
	35 McDonald A

COACH	COACH
Regan Duckworth	Paul Lenzarini

### C2 RESERVES

WYONG RESERVE 1 12.00PM WARNBRO SWANS V OCEAN RIDGE





1 Fernandez D 1 Patrick C 2 Harrison T 2 Broome M 3 Coppen J 3 Eversden R 4 Slater D 4 Plakakis Z 5 Smogavec C 5 Tully G 6 Agnew L 6 Hampton M 7 Ashling R 7 Taylor R 9 Schneider R 8 Sedgley C 10 Janczyk S 9 Willis R 11 Croxon M 10 Hyslop R 12 Lowe J 11 Gould P 13 Coppen T 12 Zannino I 14 Faithfull J 13 Duckworth R 15 Hanlon C 14 Frver D 16 Christie D 15 O'Connell A 18 Elward R 16 Kennedy R 19 Jackson P 17 Abduramanoski J 20 Jackson D 18 Gilbody N 21 Anderson I 19 Hollands B 22 Hunter M 20 Martland A 24 Lynn J 21 Singleton J 25 Abel D 22 England C 26 Flynn S 23 Spensieri T 27 Hanlon L 24 Maxwell I 28 Robertson B 25 Newton M 29 Hind J 26 O'Regan T 31 Boardman J 27 Frame I 28 Harrison R

COACH James Hawksley

COACH Matt Waters

1/4 Time	1/2 Time	3/4 time	Final	1/4 Time	1/2 Time	3/4 time	Final	
UMPIRES				UMPIRES				
F: D Streeton, N Whan, N Blanchard			F: G Regan, S Rafferty					
B: N Scata, S	B: N Scata, S Pooley			B: M Purcel	l, J Salt			
G: C Herron, M Bonini			G: G Lill, S Roth					

### LAST TIME THEY MET

C2 GRADE		C2 RESERVE	
RD 4		RD 4	
Ocean Ridge	8.9 (57)	Ocean Ridge	12.4 (76)
Warnbro Swans	14.15 (99)	Warnbro Swans	5.7 (37)
RD 13		RD 13	
Warnbro Swans	17.8 (110)	Warnbro Swans	9.9 (63)
Ocean Ridge	7.9 (51)	Ocean Ridge	3.3 (21)
2nd Semi Final		2nd Semi Final	
Warnbro Swans	9.10 (64)	Ocean Ridge	6.6 (42)
Ocean Ridge	10.9 (69)	Warnbro Swans	9.4 (58)



### **C3**

### KINGSWAY RESERVE 2.30PM COOLBINIA V KWINANA





1 Allsop D	2 Adamkiewicz T
2 Agostino P	3 Kirkwood J
3 Scafidi N	5 Moore B
4 Kalphas D	6 Townsend B
5 Ricciardello J	7 Allum J
6 Baxter R	8 Tregear M
7 Puff C	9 Peirce-Mcneil M
8 Forte L	10 Indich Z
9 Scafidi C	11 Hatch D
10 Biglin T	12 Tregear G
11 Warwick L	13 Tregear J
12 Godden L	16 Deabreu B
13 Douglas L	17 Rossi J
14 Fitzpatrick M	18 Berglund J
15 Sceresini T	19 Howarth C
16 Pember J	20 James S
17 Gardner P	21 Hemmings C
18 Tilley C (C)	22 Hart S
19 Berendsen L	23 Lepa N
20 Nordstrom T	25 Kickett J
21 Agostino F	26 Wedding A
22 Watts J	28 Garlett A
24 Normoyle R	Cleaver A
25 Marevic A	Lewis L
26 Ditchburn J	Parker B

COACH
Wayne Bonjour

COACH Tony Morley

### C3 RESERVES

### KINGSWAY RESERVE 12.00PM COOLBINIA V ELLENBROOK





4 O'Hearn 5 Watkins 2 Bessell S (VC) 6 Christo 7 Austen D 8 Madeira N 9 Kerr K 6 Leunig J 10 Walker B 7 Holmes Q 12 Wybrow N 13 Douglas L 14 Godden L 15 O'Reilly L 15 O'Reilly L 16 Ford S 12 Evans S 20 Martin M 13 Boddington T 21 Turner K 14 Schnaars R 22 Sceresini K 15 Harris H 23 Divita R 16 Menaglio P 24 Ims S 17 Dunning A 28 Kimber S 30 Andrews M (C) 31 Catwell S 33 Nordstrom T 34 Nichols A Johnson T Christides T Vasoli M 21 Turnes A 22 Stack J 26 McShera B		
6 Christo 7 Austen D 8 Madeira N 9 Kerr K 6 Leunig J 10 Walker B 7 Holmes Q 12 Wybrow N 13 Douglas L 15 O'Reilly L 15 O'Reilly L 16 Ford S 20 Martin M 13 Boddington T 21 Turner K 14 Schnaars R 12 Sceresini K 15 Harris H 23 Divita R 16 Menaglio P 24 Ims S 17 Dunning A 28 Kimber S 30 Andrews M (C) 31 Catwell S 33 Nordstrom T 34 Nichols A Johnson T Christides T 25 Innes A	4 O'Hearn	1 Benfield A
7 Austen D 8 Madeira N 9 Kerr K 10 Walker B 12 Wybrow N 13 Douglas L 15 O'Reilly L 16 Ford S 20 Martin M 12 Turner K 12 Sceresini K 13 Divita R 14 Genden L 15 O'Reilly L 16 Ford S 17 Turner K 18 Seresini K 19 Harris H 19 Dean J 10 Tuckwell J 11 Bishop C 12 Evans S 13 Boddington T 14 Schnaars R 15 Harris H 16 Menaglio P 17 Dunning A 18 Power A (C) 19 Dean J 10 Catwell S 10 Andrews M (C) 11 Phelan L 12 Stack J 13 Johnson T 12 Baker K 15 Harris H 16 Menaglio P 17 Dunning A 18 Power A (C) 19 Dean J 10 Catwell S 11 Phelan L 12 Stack J 13 Johnson T 13 Baker K 15 Harris H 16 Menaglio P 17 Dunning A 18 Power A (C) 19 Dean J 19 Dean J 19 Dean J 19 Dean J	5 Watkins	2 Bessell S (VC)
8 Madeira N 9 Kerr K 6 Leunig J 10 Walker B 7 Holmes Q 12 Wybrow N 8 Coxall A 13 Douglas L 14 Godden L 15 O'Reilly L 16 Ford S 20 Martin M 13 Boddington T 21 Turner K 14 Schnaars R 12 Sceresini K 15 Harris H 23 Divita R 16 Menaglio P 24 Ims S 17 Dunning A 28 Kimber S 18 Power A (C) 30 Andrews M (C) 19 Dean J 31 Catwell S 20 Lee R 33 Nordstrom T 24 Baker K Christides T 25 Innes A	6 Christo	3 Grey J
9 Kerr K 10 Walker B 12 Wybrow N 13 Douglas L 15 O'Reilly L 16 Ford S 12 Evans S 20 Martin M 13 Divita R 14 General S 28 Kimber S 19 Wagland B 16 Menaglio P 17 Dunning A 18 Power A (C) 19 Dean J 31 Catwell S 20 Lee R 33 Nordstrom T 21 Phelan L 24 Baker K Christides T 25 Levans S 20 Lee R 21 Phelan L 22 Stack J 24 Baker K 25 Innes A	7 Austen D	4 Thorn J
10 Walker B 12 Wybrow N 13 Douglas L 14 Godden L 15 O'Reilly L 16 Ford S 20 Martin M 13 Boddington T 21 Turner K 14 Schnaars R 22 Sceresini K 15 Harris H 23 Divita R 16 Menaglio P 24 Ims S 17 Dunning A 28 Kimber S 18 Power A (C) 30 Andrews M (C) 19 Dean J 31 Catwell S 20 Lee R 33 Nordstrom T 21 Phelan L 34 Nichols A Johnson T 24 Baker K Christides T 25 Innes A	8 Madeira N	5 Purdy M
12 Wybrow N 13 Douglas L 14 Godden L 15 O'Reilly L 15 O'Reilly L 16 Ford S 20 Martin M 21 Turner K 22 Sceresini K 23 Divita R 24 Ims S 28 Kimber S 30 Andrews M (C) 31 Catwell S 33 Nordstrom T 34 Nichols A Johnson T Christides T 29 Wagland B 10 Tuckwell J 10 Tuckwell J 11 Bishop C 12 Evans S 12 Evans S 13 Boddington T 14 Schnaars R 15 Harris H 16 Menaglio P 17 Dunning A 18 Power A (C) 19 Dean J 20 Lee R 21 Phelan L 24 Baker K Christides T 25 Innes A	9 Kerr K	6 Leunig J
13 Douglas L 14 Godden L 15 O'Reilly L 15 O'Reilly L 16 Ford S 20 Martin M 13 Boddington T 21 Turner K 14 Schnaars R 22 Sceresini K 15 Harris H 23 Divita R 16 Menaglio P 24 Ims S 17 Dunning A 28 Kimber S 18 Power A (C) 30 Andrews M (C) 19 Dean J 31 Catwell S 20 Lee R 33 Nordstrom T 21 Phelan L 34 Nichols A Johnson T Christides T 25 Innes A	10 Walker B	7 Holmes Q
14 Godden L 15 O'Reilly L 11 Bishop C 16 Ford S 12 Evans S 20 Martin M 13 Boddington T 21 Turner K 14 Schnaars R 22 Sceresini K 15 Harris H 23 Divita R 16 Menaglio P 24 Ims S 17 Dunning A 28 Kimber S 18 Power A (C) 30 Andrews M (C) 19 Dean J 31 Catwell S 20 Lee R 33 Nordstrom T 21 Phelan L 34 Nichols A Johnson T Christides T 25 Innes A	12 Wybrow N	8 Coxall A
15 O'Reilly L 16 Ford S 12 Evans S 20 Martin M 13 Boddington T 21 Turner K 14 Schnaars R 22 Sceresini K 15 Harris H 23 Divita R 16 Menaglio P 24 Ims S 17 Dunning A 28 Kimber S 18 Power A (C) 30 Andrews M (C) 19 Dean J 31 Catwell S 20 Lee R 33 Nordstrom T 21 Phelan L 34 Nichols A Johnson T 24 Baker K Christides T 25 Innes A	13 Douglas L	9 Wagland B
16 Ford S  20 Martin M  21 Turner K  22 Sceresini K  23 Divita R  24 Ims S  28 Kimber S  30 Andrews M (C)  31 Catwell S  33 Nordstrom T  34 Nichols A  Johnson T  Christides T  20 Evans S  14 Schnaars R  15 Harris H  16 Menaglio P  17 Dunning A  18 Power A (C)  19 Dean J  20 Lee R  21 Phelan L  24 Baker K  Christides T	14 Godden L	10 Tuckwell J
20 Martin M 13 Boddington T 21 Turner K 14 Schnaars R 22 Sceresini K 15 Harris H 23 Divita R 16 Menaglio P 24 Ims S 17 Dunning A 28 Kimber S 18 Power A (C) 30 Andrews M (C) 19 Dean J 31 Catwell S 20 Lee R 33 Nordstrom T 21 Phelan L 34 Nichols A Johnson T Christides T 25 Innes A	15 O'Reilly L	11 Bishop C
21 Turner K 22 Sceresini K 15 Harris H 23 Divita R 16 Menaglio P 24 Ims S 17 Dunning A 28 Kimber S 18 Power A (C) 30 Andrews M (C) 19 Dean J 31 Catwell S 20 Lee R 33 Nordstrom T 21 Phelan L 34 Nichols A Johnson T Christides T 25 Innes A	16 Ford S	12 Evans S
22 Sceresini K 15 Harris H 23 Divita R 16 Menaglio P 24 Ims S 17 Dunning A 28 Kimber S 18 Power A (C) 30 Andrews M (C) 19 Dean J 31 Catwell S 20 Lee R 33 Nordstrom T 21 Phelan L 34 Nichols A Johnson T Christides T 25 Innes A	20 Martin M	13 Boddington T
23 Divita R  24 Ims S  17 Dunning A  28 Kimber S  18 Power A (C)  30 Andrews M (C)  19 Dean J  31 Catwell S  20 Lee R  33 Nordstrom T  21 Phelan L  34 Nichols A  Johnson T  Christides T  25 Innes A	21 Turner K	14 Schnaars R
24 Ims S 17 Dunning A 28 Kimber S 18 Power A (C) 30 Andrews M (C) 19 Dean J 31 Catwell S 20 Lee R 33 Nordstrom T 21 Phelan L 34 Nichols A 22 Stack J Johnson T 24 Baker K Christides T 25 Innes A	22 Sceresini K	15 Harris H
28 Kimber S 18 Power A (C) 30 Andrews M (C) 19 Dean J 31 Catwell S 20 Lee R 33 Nordstrom T 21 Phelan L 34 Nichols A Johnson T Christides T 25 Innes A	23 Divita R	16 Menaglio P
30 Andrews M (C)  31 Catwell S  32 Dee R  33 Nordstrom T  21 Phelan L  34 Nichols A  Johnson T  Christides T  25 Innes A	24 Ims S	17 Dunning A
31 Catwell S 20 Lee R 33 Nordstrom T 21 Phelan L 34 Nichols A 22 Stack J Johnson T 24 Baker K Christides T 25 Innes A	28 Kimber S	18 Power A (C)
33 Nordstrom T 21 Phelan L 34 Nichols A 22 Stack J Johnson T 24 Baker K Christides T 25 Innes A	30 Andrews M (C)	19 Dean J
34 Nichols A 22 Stack J Johnson T 24 Baker K Christides T 25 Innes A	31 Catwell S	20 Lee R
Johnson T 24 Baker K Christides T 25 Innes A	33 Nordstrom T	21 Phelan L
Christides T 25 Innes A	34 Nichols A	22 Stack J
	Johnson T	24 Baker K
Vasoli M 26 McShera B	Christides T	25 Innes A
	Vasoli M	26 McShera B
Florido L 27 Casey P	Florido L	27 Casey P
	Atkinson D	29 Satie J (DVC)
Atkinson D 29 Satie J (DVC)	Bodey J	30 Hayden B
Florido I 27 Casey P	33 Nordstrom T 34 Nichols A Johnson T Christides T Vasoli M	21 Phelan L 22 Stack J 24 Baker K 25 Innes A 26 McShera B
1.11		, , ,
	Rodey J	<i>3</i> 0 Hayden B

COACH
Lindsay Marinkovic

COACH ch Kelvin Andrews

1/4 Time	1/2 Time	3/4 time	Final	1/4 Time	1/2 Time	3/4 time	Final
UMPIRES				UMPIRES			
			F: R Adams, G Bridge				
B: G Thomas, B Kenny			B: M Walker, D Ashman				
G: A Brunt, M Harvey			G: M Volk, N Couch				

### LAST TIME THEY MET

C3 GRADE		C3 RESERVES	
RD 9		RD 4	
Coolbinia	15.12 (102)	Coolbinia	19.5 (119)
Kwinana	6.9 (45)	Ellenbrook	4.4 (28)
RD 18		RD 13	
Kwinana	14.12 (96)	Ellenbrook	6.6 (42)
Coolbinia	11.7 (73)	Coolbinia	17.8 (110)
		Qualifying Final	
		Coolbinia	12.12 (84)
		Ellenbrook	7.4 (46)



### **C4**

### GOSNELLS OVAL 2.30PM JANDAKOT V OSBORNE PARK





1 Lewis A	1 Cappello M
2 Pickett B	2 Jones L
3 Barnes G	3 Hartzer T
4 Metselaars A	4 Gelissen L
5 Van Manen A (VC)	5 Hastie J
6 Millar J	6 Wood C
7 Walley J	7 Honey R
8 Nodari A (VC)	8 Gray B
9 Litherland J	9 Wood D
10 Condon J	10 Gardner L
11 McKinnon J	11 Pember L
12 Perkins R	13 Pattinson J
13 Burnet C	14 Battocchio D
14 Copley J	15 DiPasquale J
15 Bolt J	17 Caddy T
16 McGuiness C	18 Black M
17 Anderson A	20 Thomas K
18 Enkuzis T	21 Thomas L
19 Laird B	23 Sartori L
20 Ham O	24 Pascov C
21 Black A	25 Waller C
24 Colpitts J	29 Randall J
25 Colbung B	30 Pizzali M
26 Burke S (C)	32 Thornton A
29 Sutton L	35 Albert A
30 Pyle J	36 Mahony T

COACH COACH Rocco Ferrero Jarrad Gardner

1/4 Time	1/2 Time	3/4 time	Final
UMPIRES	D	M.C. I	
F: C Gibson, D Thurtell, M Coleman			
B: J Rampant, B Mitting			
G: F Ward, R Cox			

### LAST TIME THEY MET

### C4 GRADE

RD 6

Osborne Park 8.6 (54) Jandakot 17.14 (116)

2nd Semi Final

Jandakot 11.11 (77) Osborne Park 5.5 (35)

### **C4 RESERVES**

RD 5

Cobras 7.5 (47) Jandakot 12.10 (82)

RD 16

Jandakot 10.6 (66) Cobras 0.11 (11)

### LAURIE KEENE COLTS

RD 7

Secret Harbour 4.4 (28) Jandakot 9.9 (63)

RD 16

Jandakot 7.7 (49) Secret Harbour 10.4 (64)

2nd Semi Final

Secret Harbour 8.8 (56) Jandakot 8.9 (57)



### **C4 RESERVES**

GOSNELLS OVAL 12.10PM JANDAKOT V COBRAS





1 Jordan M	1 Ryan M
2 Manifis N	2 Chappell M
3 Slatter J	3 Harris T
4 Jessop R	4 Wernlein D
5 Korosec W	5 Henwood D
6 Headland D	6 Congleton M
7 Narrier S	7 Little R
8 Ramsay T	8 Chesson J
9 O'Malley B	9 Pengilly S
10 Leigh R	10 Cornell M
12 Nuttall J	11 Pausin J
13 Willett B	12 Cornell R
14 Graham S	13 Moreira M
15 Bracken E	14 Burrows R
16 Narrier T	15 O'Brien C
17 Brown T	16 Bertani R
18 Kersten B	17 Antulov-Mortensen
19 Gilks R	18 Stigwood J
21 Steiger J	19 Mastrantonio E
22 Anderson A	20 Marbeck J
23 Schroder C	21 Readon M
24 Sampey B	22 Lazic B
25 Sutton L	23 Garic J
26 Burrows M	24 Forgol Z
27 Boxall B	25 Bonham-Smith G
28 Burrows N	26 Gabriel T
29 Bini A	27 Vodanovich J
	28 Winmar G

COACH COACH Greg Adams Troy Harris

### LAURIE KEENE COLTS

GOSNELLS OVAL 10.00AM JANDAKOT V SECRET HARBOUR





1 Serociak J	1 Chilvers C
2 Perkins R	2 Hunter T
3 Hyun J	3 McClay R
4 Myers J	4 Rutherford T
5 Leech-Hines D	5 Rutherford J
6 McClennan K	6 Bullock K
7 Carrick P	7 Enright D
8 Lyon T	8 Smart E
9 Macintyre C	9 Colton L
10 Perkins B	10 Gunther J
11 Clarke D	11 Viereck B
12 Shultz C	12 Watson S
13 Gandy J	13 Swanson B
14 Connon J	14 Lambert S
15 Series L	15 Jones H
16 Gandy J	16 Pascoe R
17 Brierly T	17 Mitchell I
18 Black C	18 Holthouse C
19 Laird J	19 Goodbody A
20 Reeve J	20 Ashfold C
21 Marriott D	21 Panhuysen A
22 Gelmi K	22 Mclaren M
23 Melfi X	23 Edwards B
24 Wilkins L	24 Hancock A
25 Kimberly B	25 Cummings J
26 Matera N	26 Pugh B
27 Nuttle R	27 Samuels T
28 Burgess C	28 Nind M
29 Hill B	29 Welhan D
30 Carbone P	30 Smith B

COACH
Brodie Laird

COACH Russell Swanson

1/4 Time	1/2 Time	3/4 time	Final	1/4 Time	1/2 Time	3/4 time	Final
UMPIRES				UMPIRES			
F: B Adams, M Vivian		F: R Fuentes, E McAulliffe					
B: J Fawcett, C Fawcett			B: G Cassidy, E Holmes				
G: D Morgan, L Rowland		G: K Nolan, G Breen					

Е

### **D**1

## RICHARD GUEFLI RESERVE 2.30PM FREMANTLE CBC V UNIVERSITY





1 Powers J	1 Bailey M
2 Ruggiero M	2 Weber I
3 Seers A	3 Rawlinson N
4 Dart M	4 Angelkov C
5 McKay A	5 Aspley C
6 Wedge C	7 Hopkinson J
7 O'Sullivan T	8 Bignell J
8 Hallion B	9 Dykes A
9 Liew J	10 Diamond A
10 Hornby N	11 Briers E
11 Wright B	12 Ryan N
12 Lewis J	13 Caldow S
13 Smith C	14 O'Rourke T
14 Vinci A	15 Dale J
15 Hardie C	16 Lingham G
16 Iannello N	17 Nelmes M
17 Wille K	18 Winfield F
18 Wirth G	19 O'Malley J
19 Pollard V	20 Stewart S
20 Wilson C	21 Anderson B
21 Horsley C	22 O'Shannassy T
22 Delmenico S	23 Taylor J
23 John D	24 James T
24 Basile T	25 Neuwert S
25 Pollard M	26 Morris W
26 Stammers M	27 Pascoe W
27 Thomas J	28 Driscoll L
	29 Novatscou A

COACH	COACH
David John	Jake Day

	•		•	
	1/4 Time	1/2 Time	3/4 time	Final
	UMPIRES			
F: R Corrigan, J Meotti				
B: Z Hollyoak, N Thorp				
	G: P Sawiak	, G Morrow		

### LAST TIME THEY MET

University 9.10 (64) Fremantle CBC 5.3 (33)  RD 13 Fremantle CBC 9.7 (61) University 3.1 (19)  2nd Semi Final University 7.11 (53) Fremantle CBC 9.6 (60)
Fremantle CBC 9.7 (61) University 3.1 (19) 2nd Semi Final University 7.11 (53)
2nd Semi Final University 7.11 (53)
University 7.11 (53)
D1 RESERVES
RD 5 Curtin University Wesley 7.6 (48)
University 5.13 (43)
RD 14
University 3.2 (20) Curtin University Wesley 10.8 (68)
2nd Semi Final
Curtin University Wesley 14.8 (92) University 7.3 (45)
BRETT JONES COLTS
RD 3
Whitford 7.12 (54) University 12.3 (75)
University 12.3 (75)
RD 12
University 11.11 (77) Whitford 3.4 (22)
Qualifying Final
University 12.4 (76) Whitford 5.11 (41)
J.II (II)

### D1 RESERVE

### RICHARD GUEFLI RESERVE 12.10PM **CURTIN UNI WESLEY V UNIVERSITY**





28 Amphlett S

29 Woodger J

30 Circosta A

1 Melsom T

2 Nicholas E
3 White A
4 Johnston O
5 Bragg C
6 Erskine G
7 Clark R
8 Doney B
9 James T
10 Offerman M
11 Applegate
12 Leslie M
13 Proposch B
14 Speelman I
15 Miller H
16 Morey D
17 Hudson F
18 Driscoll L
19 Maslen T
20 Lanagan E
21 Stevens T
22 Wahlsten R
23 Ecclestone J
24 Haslam N
25 Palmos L
26 Little J

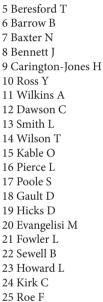
COACH Chris Bragg

### **BRETT JONES COLTS**

### RICHARD GUEFLI RESERVE 10.00AM UNIVERSITY V WHITFORD







26 O'Leary D 27 Morris J 28 Thorpe A 29 Perkins B 30 Kalajzic B COACH

Richard Macliver



2 Horgan R
3 Tunnis H
4 South A
5 Albury J
6 Hobbs J
7 Hinchliffe L
8 Monaghan B
9 Spensieri J
10 Mackay L
11 Wasley B
12 Waldock N
13 Bradley J
14 Kelly Z
16 Starr T
17 Benstead J
18 Semmens C
20 Keyser C
21 Files A
22 Emms M
23 Brunton A
27 Banks M
33 Burns M
35 Semenov N

COACH
Brett Waldock

36 Fitzpatrick R

38 Deng C

50 Bartle R

48 Roberts D

49 Bourbeau D

1/4 Ti	me	1/2 Time	3/4 time	Final	1/4 Time	1/2 Time	3/4 time	Final
UMPIR	ES				UMPIRES			
F: I Monck, A Campbell			F: B Howard, I Clare					
B: J Appleby, K Hodgson			B: G Purcell, Z Molgaard Angel					
G: V Carnevale, N Edgar			G: J Armstro	ong, A Morr	row			

### E1

### WANNEROO SHOWGROUNDS 3.30PM NORANDA V ROLEYSTONE





1 Gianatti G	1 Holyoak-Roberts L
2 Powell M	2 Myall-Brown J
3 Cullinan R	4 Costolloe J
4 Sharp J	5 Lewis M
5 Bryce L	6 Myall-Brown T
6 Houwen M	7 Chmielewski M
7 Slama J	9 Mason J
8 Quartermaine U	10 Olsen D
9 Pernice S	11 Gadomski C
10 Kingi S	12 Smedley B
11 Freestone J	13 Mcgrail M
12 Alger J	14 Holloway C
13 Garrett P	16 House A
14 Johns J	17 Stuart T
15 Green S	19 Langoulant K
16 Payne J	20 Markovic T
17 Bavoillot B	21 Harrison J
18 Florido A	23 Mccomber C
19 Martins D	24 Rose A
20 Ripper T	26 Edmiston R
21 Misener T	30 Walkley W
22 Fragomeni G	Dickinson T
23 Monastra M	Lewis S
25 Johns C	Mcmerrin D
26 Houwen J	Morfitt J
27 Clements J	Ostler M
29 Fortune B	Pearce R
30 Mcdonald A	Vanderlaan R

COACH Steven Chapman

COACH James Graham

### **E2**

### WANNEROO SHOWGROUNDS 1.15PM FREMANTLE CBC V NORTH BEACH





1 Mccomiskie R 1 Fletcher M 2 Harrison S 2 Angel C 3 Walton B 3 Smith M 4 Anthony B 4 Hall R 5 Green J 5 Cronan T 6 Cavanagh P 6 Farmer Z 7 Gelle D 7 Evans B 8 Copley J 8 Polain L 9 Harbers B 9 Cook T 10 Bowden B 10 Pietroniro C 11 Veitch D 11 Newman A 12 Humphry C 12 O'Dell B 13 Keating P 13 McIntosh J 14 Hunter L 14 Azzollini R 15 Mirabile A 15 Fraser L. 16 Bryce J 16 Towes B 17 O'connell B 17 Scott K 18 Green L 18 Hind Y 19 Sadler M 19 Tolman M 20 Vance B 20 Wake I 21 Bramley M 21 Forrest K 22 Ferreri M 22 Kimmel T 23 Winerton J 23 Geaney J 24 Smith N 24 Page R 25 Pike D 25 Hinchliffe D 27 Hay-Hendry J 26 Azzollini M 29 Collins J 27 Farcas G 30 Gardiner D

COACH Ryan Hinchliffe COACH Novak Smith

	1/4 Time	1/2 Time	3/4 time	Final	1/4 Time	1/2 Time	3/4 time	Final
	UMPIRES			UMPIRES				
F: R Zoch, P Smith			F: M Scott, L Pervan					
	B: C Morrison, K Morrison, A Dowrick			B: J Nazaroff, P Boland				
	G: I Ireland, T Myers			G: L Gupanis, S Leudar				

### **E3**

### WANNEROO SHOWGROUNDS 11.00AM BALLAJURA V FORRESTFIELD





1 Clohessy R	1 Kulacz S
2 Cross D	2 Whalley J
3 Goddard J	3 Gangell L
5 Rakich L	4 Webster P
6 Lambrinidis D	5 Brooks M
7 Wiggers A	6 Price C
8 Pirone J	7 Batsioudis Z
9 Smith J	8 Ransted L
10 George-Kennedy T	9 Myles B
11 Kelly N	10 Baker T
12 Munachen D	11 Miller P
14 Jankowski D	12 Wolfsbauer Z
15 Carruthers J	14 Batsioudis M
16 Jaeschke B	15 Shaw P
18 Rogers N	16 Stallard C
19 Munachen L	17 Sharpe M
20 Cutler J	19 O'Brien R
21 Barnes J	20 Thomas M
22 Jolley B	22 Kitscha A
23 Jenkins S	25 Jenkins J
24 Wright B	26 Chisholm C
25 Sanders L	27 Annan R
26 Sharrett H	28 Wheeler R
27 Daniells J	36 Adam A
28 Hockaday B	37 Tilbury J
29 Holmes P	38 Wright C
30 Wilson D	41 Macarthur C
31 Clarke A	42 Ugle W

COACH COACH
Mark Campbell Mark Urbani

1/4 Time	1/2 Time	3/4 time	Final				
UMPIRES							
F: T Sullivan, D Conway							
B: C Twine, B Flanders							
G: B Swerlowycz, M Holland							

### LAST TIME THEY MET

<u>E1</u>	<b>GRADE</b>
<u>EI</u>	GRADE

KD 3	
Noranda	5.6 (36)
Roleystone	15.15 (105)

RD 14

KD 14	
Roleystone	6.4 (40)
Noranda	9.15 (69)

2nd Semi Final

Roleystone	10.5 (65)
Noranda	14.14 (98)

### E2 GRADE

RD 8	
Fremantle CBC	9.7 (61)
North Beach	6.5 (41)

RD 16

North Beach	3.5 (23)
Fremantle CBC	9.11 (65)

### E3 GRADE

RD 9	
Forrestfield	7.9 (51)
Ballajura	10.7 (67)

2nd Semi

Forrestfield	9.8 (62)
Ballajura	10.6 (66)





Skill Hire is your lasting solution for all your employment and training needs - from apprenticeships/traineeships to casual and permanent staffing.



Whether it's temporary or permanent staffing, payroll management or cleaning services, Skill Hire's industry trained consultants can help you find the right people for your business or new employment opportunities. For more information on any of our Labour Hire services, contact our Perth Office today!



As a Registered Training Organisation (RTO), we offer a diverse range of courses from pre-apprenticeships to high-risk. Our team of specialist trainers deliver Forklift Licences, Confined Space, Working at Heights, EWP, Dogging and many more - ensuring that you're trained to work safely and in accordance to industry standards.



We are WA's largest provider of apprentices to the building and construction industry. We also offer traineeships in business admin, warehousing and hospitality. If you are looking to take on an apprentice or are keen to learn a trade to kickstart your career, we want to hear from you!



With ISMAA, we can provide guidance on work-related and non-work related issues to help you complete your apprenticeship! Industry Specialist Mentoring for Australian Apprentices (ISMAA) is funded by the Australian Government and provides intensive support to apprentices and trainees in the first two years of their training in industries that are undergoing structural change.

### 2018 LADDERS

The State of the S

LEAVE CLUET HE SELL WALL

A GRADE	P	W	L	D	В	FF	FOR	AGST	%	PTS
Scarborough	18	17	1	0	0	0	1559	817	190.82	68
Fremantle C.B.C.	18	15	3	0	0	0	1417	971	145.93	60
Trinity Aquinas	18	12	6	0	0	0	1448	1076	134.57	48
University	18	12	6	0	0	0	1310	1079	121.41	48
North Beach	18	11	7	0	0	0	1467	1112	131.92	44
Wembley	18	7	11	0	0	0	1194	1373	86.96	28
Kingsway	18	5	13	0	0	0	1326	1487	89.17	20
Wanneroo	18	5	13	0	0	0	1146	1622	70.65	20
Curtin Uni Wesley	18	4	14	0	0	0	1048	1507	69.54	16
Kalamunda	18	2	16	0	0	n	881	1752	50.29	R

**B GRADE** P W L D B FF For Agst % PTS Kingsley 1 0 0 0 1719 964 178.32 68 North Fremantle 18 3 2 0 0 1782 839 212.4 56 Whitford 0 0 0 1236 1162 106.37 44 Mt Lawley 1 0 0 1341 1097 122.24 42 Swan Athletic 0 0 0 1485 1233 120.44 40 Collegians 0 1112 1394 79.77 34 0 West Coast 10 0 0 0 1293 1207 107.13 32 Maddington 0 0 1200 1274 94.19 28 Thornlie 18 2 160 0 0 859 1519 56.55 8 Hamersley Carine 18 2 16 0 0 0 580 1918 30.24 8

C1 GRADE W L D B FF For Agst % PTS Ballajura 18 15 3 0 0 0 1776 1048 169.47 60 Willetton 0 1558 1033 150.82 52 Bassendean 18 13 5 0 0 0 1641 1167 140.62 52 Gosnells 1457 1259 115.73 44 0 0 Carlisle 0 0 0 1482 1291 114.79 40 Melville 0 0 1305 1397 93.41 40 18 10 8 0 Kenwick 1133 1433 79.06 24 Bullcreek 18 5 13.0 0 0 1080 1335 80.9 20 Leeming Quinns District 18 4 140 0 0 1287 1458 88.27 16 Stirling 0 863 2161 39.94 12 15 0 0

A RESERVES W L D B FF FOR AGST % PTS North Beach 0 0 1456 558 260.93 60 Fremantle C.B.C. 18 144 0 n 0 1381 628 219.9 56 **Trinity Aquinas** 18 144 0 0 0 1205 709 169.96.56 Scarborough 126 0 0 1162 664 175 University 18 126 0 0 0 1244 851 146.18 48 Curtin Uni Wesley 18 11 0 0 0 764 1095 69.77 28 1025 Wembley 0 0 94.54 24 Wanneroo 13 0 0 0 742 1305 56.86 20 13 0 0 0 715 1395 51.25 20 Kingswav Kalamunda 417 1825 22.85 0

B RESERVE PTS W L D B FF For Agst % North Fremantle 18 18 0 0 0 0 1434 408 351.47 72 Swan Athletic 0 0 1573 546 288.1 56 Whitford 1 0 0 1017 922 110.3 46 Kingsley 0 0 0 859 880 97.61 44 Mt Lawley 0 0 957 850 112.59 36 Collegians 11 1 0 0 674 1230 54.8 26 Maddington 1016 85.04 24 12 0 0 0 864 West Coast 12 0 0 782 1069 73.15 22 Hamersley Carine 18 5 13 0 0 0 691 1083 63.8 20 Thornlie 18 3 14 1 0 0 465 1312 35.44 14

C1 RESERVE P W L D B FF For Agst % PTS Ballajura 18 16 2 0 0 0 1518 774 196.12 64 Gosnells 18 14 4 0 0 0 1774 604 293.71 56 Quinns District 18 14 4 0 0 0 1554 750 207.2 56 Willetton 0 1189 715 18 13 5 0 0 166.29 52 Bassendean 18 11 7 0 0 0 1391 694 200.43 44 Bullcreek Leeming 18 8 9 1 0 0 959 974 98.46 34 Carlisle 0 919 1226 74.96 24 Melville 12 1 0 0 927 1392 66.59 22 Kenwick 18 2 16 0 0 0 516 1867 27.64 8 Stirling 18 0 0 0 366 2117 17.29 0

### **2018 LADDERS**

Cocan Ridge																							
Marnhowams   18   17   18   19   20   0   0   1073   1073   1073   1083   1084   1084   1084   1084   1084   1084   1084   18   18   18   18   18   18   18	C2 GRADE	P	W	LI	D	В	FI	For	Agst	%	PTS	'	C2 RESERVES	P	W	L	D	В	FF	For	Agst	t %	PT
Nollamara   18	Warnbro Swans	18	18	0 (	)	0	0	2104	799	263.33	72	,	Ocean Ridge	18	17	1	0	0	0	1912	361	529.6	4 68
Nollamara 18 1 1 7 0 0 0 0 1090 1355 124.72 44  Dianella Mortey 18 10 8 0 0 0 0 1055 1545 101.23 40  Canning South 18 8 10 0 0 0 0 1055 1546 101.23 40  Canning South 18 8 10 0 0 0 0 1055 1546 101.23 40  Canning South 18 8 10 0 0 0 0 1055 1546 101.23 40  Canning South 18 8 10 0 0 0 0 1051 1556 77 24  High Wycombe 18 8 0 12 0 0 0 0 1051 190.39  Canning South 18 1 1 0 0 0 0 10 1151 144 1542 74.19 20  Canning South 18 1 1 0 0 0 0 10 1151 144 1542 74.19 20  Canning South 18 1 1 0 0 0 0 10 1151 144 1542 74.19 20  Canning South 18 1 1 0 0 0 0 1 1151 144 1542 74.19 20  Canning South 18 1 1 0 0 0 0 1 1151 144 1542 74.19 20  Canning South 18 1 1 0 0 0 0 1 1151 144 1542 74.19 20  Canning South 18 1 1 0 0 0 0 1 1151 144 1542 74.19 20  Canning South 18 1 1 0 0 0 0 0 1 1151 144 1542 74.19 20  Canning South 18 1 1 0 0 0 0 0 1 1151 144 1542 74.19 20  Canning South 18 1 1 0 0 0 0 0 0 1051 190.39  Canning South 18 1 1 0 0 0 0 0 0 1051 190.39  Canning South 18 1 1 0 0 0 0 0 0 1051 190.39  Canning South 18 1 1 0 0 0 0 0 0 0 1051 190.39  Canning South 18 1 1 0 0 0 0 0 0 0 1051 190.39  Canning South 18 1 1 0 0 0 0 0 0 0 0 1051 190.39  Canning South 18 1 1 0 0 0 0 0 0 0 0 1051 190.39  Canning South 18 1 1 0 0 0 0 0 0 0 0 0 1051 190.39  Canning South 18 1 1 0 0 0 0 0 0 0 0 0 0 0 0 0 0 0 0	Ocean Ridge	18	12	6 (	)	0	0	1575	1197	131.58	48	,	Warnbro Swans	18	17	1	0	0	0	1737	561	309.6	3 68
Dianella Mortey   18   1	High Wycombe	18	12	6 (	)	0	0	1493	1414	105.59	48	:	Swan Valley	18	12	6	0	0	0	1181	823	143.5	48
Sanching Vale    18   8   10   0   0   10   127   148   88.19   32   128.69   18   0   0   0   0   0   100.3   798   128.69   10   10   10   10   10   10   10   1	Nollamara	18	11	7 (	)	0	0	1690	1355	124.72	44	]	Lynwood Ferndale	18	11	7	0	0	0	1131	743	152.2	2 44
Dianella Morey   18   9   9   9   0   0   0   950   1039	Dianella Morley	18	10	8 (	)	0	0	1565	1546	101.23	40		Snesa	18	10	8	0	0	0	1003	798	125.6	9 40
Part	Canning Vale	18	8	10 (	)	0	0	1277	1448	88.19	32	j	Dianella Morlev	18	9	9	0	0	0	950	1051	1 90.39	36
Nollamara   18		18	6	12 (	)	0	0	1205	1565	77	24												
Canning South Perh   18	Swan Valley	18	5	13 (	)	0	0	1144	1542	74.19	20	,	Canning Vale	18	5	13	0	0	0	741	1216	60.94	20
Carriage		18	4	14 (	)	0	0	1115	1644	67.82	16												8
Coolbinia	Snesa	18	4	14 (	)	0	0	1064	1722	61.79	16	ľ	Canning South Perth	18	1	17	0	0	0	359	1824	1 19.68	3 4
Coolbinia																							
Coolbinia   16   14   2   0   2   0   1432   893   159.29   56   Coolbinia   16   14   2   0   0   2   0   1508   688   291.19   201.19	C3 GRADE	P	W	L	D	В	FF	For	Agst	%	PTS	,	C3 RESERVES	I	e w	L	D	В	FF	For	Ags	t %	PT
Secret Harbour   16   10   6   0   2   0   1354   93   136.35   40   Secret Harbour   16   9   7   0   2   0   1100   922   119.31	Coolbinia	16	14	2	0	2	0	1729	950	182	56		Brentwood Booragoor	1 l	6 14	2	0	2	0	1431	602	237.7	1 50
Mosman Park   16   10   6   0   2   0   1403   1078   130.15   40   Secret Harbour   16   9   7   0   2   0   1006   871   115.5   150.1	Kwinana	16	14	2	0	2	0	1432	899	159.29	56	,	Coolbinia	1	6 14	2	0	2	0	1508	688	219.1	9 56
Relmont Districts   16	Secret Harbour	16	10	6	0	2	0	1354	993	136.35	40	1	Ellenbrook	1	6 9	7	0	2	0	1100	922	119.3	31 36
Cottesloe 16 7 8 1 2 0 1139 1077 105.76 30  Belmont Districts 16 8 8 0 2 0 1199 848 141.39  Mosman Park  Id 1 1 1 0 2 0 1113 1258 88.47 20  Belmont Districts 16 8 8 0 2 0 0 1199 848 141.39  Mosman Park  CARESERVES  Park Waters  Id 1 1 15 0 2 0 0 624 1611 38.73  Cottesloe  P W L 0 1 0 10 10 2 0 10 10 10 10 10 10 10 10 10 10 10 10 1	Mosman Park	16	10	6	0	2	0	1403	1078	130.15	40	;	Secret Harbour	1	6 9	7	0	2	0	1006	871	115.	5 30
Brentwood Booragoon	Belmont Districts	16	8	8	0	2	0	1276	1098	116.21	32	1	Kwinana	1	6 9	7	0	2	0	1042	918	113.5	36
Piara Waters   16   5   1   2   8   11   1   2   8   11   1   12   8   8   4   2   4   4   4   4   4   4   4   4	Cottesloe	16	7	8	1	2	0	1139	1077	105.76	30	1	Belmont Districts	1	6 8	8	0	2	0	1199	848	141.3	39 32
Ellenbrook 16 8 8 12 1 2 8 0 971 1297 74.87 14 Piara Waters 16 8 0 16 17 2 0 17.09 2496 29.21 0  C4 GRADE P W L D D D D D D D D D D D D D D D D D D		16	5	11	0	2	0	1113	1258	88.47	20												
Piara Waters	Ellenbrook	16	3	12	1	2	0	971	1297	74.87	14												
Manning   16 16   7   7   7   7   7   7   7   7   7	Piara Waters	16	0	16	0	2	0	729	2496	29.21	0		Cottesioe	1	<b>6</b> I	15	U	2	U	426	1/4.	2 24.4:	5 4
Manning   16 16   7   7   7   7   7   7   7   7   7																							
Osborne Park 16 15 1 0 2 0 1735 749 231.64 60 Osborne Park 16 13 3 0 2 0 1353 516 262.21 5. Cockburn Lakes 16 11 5 0 2 0 1400 968 144.63 42 Manning 16 11 5 0 2 0 1205 800 150.62 4 Coolbellup 16 8 8 0 2 0 1205 1305 1438 89.22 32 Cobras 16 10 6 7 9 0 2 0 1103 789 139.8 44 Manning 16 7 9 0 2 0 1205 1305 1400 94.17 28 Bayswater 16 7 9 0 2 0 1400 167 87.2 22 Cobras 16 17 9 0 0 2 0 1400 167 87.2 22 Cobras 16 7 9 0 0 2 0 1400 167 87.2 22 Cobras 16 7 9 0 0 2 0 1400 167 87.2 22 Cobras 16 7 9 0 0 2 0 1400 167 87.2 22 Cobras 16 7 9 0 0 2 0 1400 167 87.2 22 Cobras 16 7 9 0 0 2 0 1400 167 87.2 22 Cobras 16 7 9 0 0 2 0 1400 167 87.2 22 Cobras 16 7 9 0 0 2 0 1400 167 87.2 22 Cobras 16 7 9 0 0 2 0 1400 167 87.2 22 Cobras 16 7 9 0 0 2 0 1400 167 87.2 22 Cobras 16 7 9 0 0 2 0 1400 167 87.2 22 Cobras 16 7 9 0 0 2 0 1400 167 87.2 24 Cobras 16 7 9 0 0 2 0 1400 167 87.2 24 Cobras 16 7 9 0 0 2 0 1400 167 87.2 24 Cobras 16 7 9 0 0 2 0 1400 167 87.2 24 Cobras 16 7 9 0 0 2 0 1400 167 87.2 24 Cobras 16 7 9 0 0 2 0 1400 167 87.2 25 Cobras 16 7 9 0 0 2 0 1400 167 87.2 25 Cobras 16 7 9 0 0 2 0 1400 167 87.2 25 Cobras 16 7 9 0 0 2 0 1400 167 87.2 25 Cobras 16 7 9 0 0 2 0 1400 167 87.2 25 Cobras 16 7 9 0 0 2 0 1400 167 87.2 25 Cobras 16 7 9 0 0 2 0 1400 167 87.2 25 Cobras 16 7 9 0 0 2 0 1400 167 87.2 25 Cobras 16 7 9 0 0 2 0 1400 167 87.2 25 Cobras 16 7 9 0 0 2 0 0 1400 167 87.2 25 Cobras 16 7 9 0 0 2 0 0 1400 167 87.2 25 Cobras 16 7 9 0 0 2 0 0 1400 167 87.2 25 Cobras 16 7 9 0 0 2 0 0 1400 167 87.2 25 Cobras 16 7 9 0 0 2 0 0 1400 167 87.2 25 0 0 1400 167 87.2 25 0 0 1400 167 87.2 25 0 0 1400 167 87.2 25 0 0 1400 167 87.2 25 0 0 1400 167 87.2 25 0 0 1400 167 87.2 25 0 0 1400 167 87.2 25 0 0 1400 167 87.2 25 0 0 1400 167 87.2 25 0 0 1400 167 87.2 25 0 0 1400 167 87.2 25 0 0 1400 167 87.2 25 0 0 1400 167 87.2 25 0 0 1400 167 87.2 25 0 0 1400 167 87.2 25 0 1400 167 87.2 25 0 0 1400 167 87.2 25 0 0 1400 167 87.2 25 0 0 1400 167 87.2 25 0 0 1400 167 87.2 25 0 0 1400 167 87.2 25 0 0 1400 167 87.2 25 0 0 1400 167 87.2 25 0 0 1400 167 87.2 25 0 0 140	C4 GRADE	PV	W I	L	D I	<b>B</b> 1	e)E)	For	Agst	%	PTS		C4 RESERVES	P	W I	D	В	F	F F	or A	Agst	%	PTS
Cockburn Lakes         16 11 5 0 1 2 0 1 327         2 0 1327 859 154.48 44         Wanneroo         16 1 2 4 0 2 0 2 0 983 752 130.72 4         130.72 4	Jandakot	16	6	0	0 :	2 (	0 2	2002	635	315.28	64	J	Jandakot	16	16 0	0	2	0	16	564 4	12	403.88	64
Rossmoyne       16 10 5 1 2 0 1 20 0 1400 968 144.63 42       Manning       16 11 5 0 2 0 1205 800 150.62 4         Coolbellup       16 8 8 0 2 0 1 20 1000 1400 160 160 160 160 160 160 160 160 160 1	Osborne Park	16	5	1	0 :	2 (	0 1	1735	749	231.64	60		Osborne Park	16	13 3	0	2	0	13	353 5	16	262.21	52
Coolbellup         16 8         8 8 0 2 0 1 283         1283 1438 89.22         32         Cobras         16 1 0 6 0 2 0 0 103 789         139.8 4 0 139.8 4 0 139.8 4 0 139.8 4 0 139.8 1438 1438 1438 1438 1438 1438 1438 143	Cockburn Lakes	16	1	5	0 :	2 (	0 1	1327	859	154.48	44	,	Wanneroo	16	12 4	0	2	0	98	83 7	52	130.72	48
Manning       16 7       9 0 2 0 1 130       1200 94.17 28       Bayswater       16 7 9 0 2 0 9 0 2 0 940 1078 87.2 20         Yanchep       16 7 9 0 2 2 0 940 1078 87.2 20         Cobras       16 5 11 0 2 0 1045 1470 71.09 20       Coolbellup       16 6 10 0 2 0 1048 103 1049 1058 100.96 20         Bayswater       16 4 11 1 2 0 0 1045 1470 71.05 18       18 Rossmoyne       16 4 12 0 2 0 72 0 72 1059 1059 1059 1059 1059 1059 1059 1059	Rossmoyne	16 1	0	5	1 :	2 (	0 1	1400	968	144.63	42	j	Manning	16	11 5	0	2	0	12	205 8	00	150.62	44
Yanchep 16 7 9 0 2 0 1052 1267 83.03 28 Cockburn Lakes 16 7 9 0 2 0 826 969 85.24 20 Cobras 16 5 11 0 2 0 1045 1470 71.09 20 Coolbellup 16 6 10 0 2 0 1048 1038 100.96 2 Bayswater 16 4 11 1 2 0 1003 1421 70.58 18 Rossmoyne 16 4 12 0 2 0 724 1357 53.35 1003 1003 1003 1003 1003 1003 1003 10	Coolbellup	16 8	3	8	0 :	2 (	0 1	1283	1438	89.22	32		Cobras	16	10 6	0	2	0	11	103 7	89	139.8	40
Cobras 16 5 11 0 2 0 1045 1470 71.09 20 Coolbellup 16 6 10 0 2 0 1048 1038 100.96 2  Bayswater 16 4 11 1 2 0 1003 1421 70.58 18 Rossmoyne 16 4 12 0 2 0 724 1357 53.35 10	Manning	16 7	1	9	0 :	2 (	0 1	1130	1200	94.17	28	1	Bayswater	16	7 9	0	2	0	94	40 1	078	87.2	28
Bayswater 16 4 11 1 2 0 1003 1421 70.58 18 Rossmoyne 16 4 12 0 2 0 724 1357 53.35 10	Yanchep	16 7	1	9	0 :	2 (	0 1	1052	1267	83.03	28		Cockburn Lakes	16	7 9	0	2	0	82	26 9	69	85.24	28
	Cobras	16 5	5	11	0 :	2 (	0 1	1045	1470	71.09	20		Coolbellup	16	6 1	00	2	0	10	048 1	038	100.96	24
Wanneroo 16 4 12 0 2 0 816 1657 49.25 16 Armadale 16 1 15 0 2 0 536 1556 34.45 4	Bayswater	16 4		11	1 :	2 (	0 1	1003	1421	70.58	18	1	Rossmoyne	16	4 1	20	2	0	72	24 1	357	53.35	16
	Wanneroo	16 4		12	0 :	2 (	0 8	816	1657	49.25	16		Armadale	16	1 1	50	2	0	53	36 1	556	34.45	4

Yanchep

16 1 15 0 2 0 534 1649 32.38 4

16 0 16 0 2 0 744 1873 39.72 0

Armadale

### 2018 LADDERS

D1 GRADE	P W	L	D	В	FF	For	Agst	%	PTS
University	18 16	2	0	0	0	1429	583	245.11	64
Fremantle C.B.C	18 14	3	1	0	0	1428	506	282.21	58
North Fremantle	18 13	4	1	0	0	1312	822	159.61	54
North Beach	18 13	5	0	0	0	1423	687	207.13	52
Trinity Aquinas	1811	7	0	0	0	1232	1017	121.14	44
Curtin Uni Wesley	188	10	0	0	0	1179	835	141.2	32
Kingsley	187	11	0	0	0	993	1224	81.13	28
Wembley	183	15	0	0	0	631	1443	43.73	12
Whitford	183	15	0	0	0	490	1491	32.86	12
Mt Lawley	18 1	17	0	0	0	414	1923	21.53	4

E1 GRADE	P	w	L	D	В	FF	For	Agst	%	PT
Roleystone	18	16	2	0	0	0	1800	682	263.93	64
Noranda	18	15	3	0	0	0	1657	573	289.18	60
Swan Athletic	18	13	5	0	0	0	1397	999	139.84	52
Forrestdale	18	11	7	0	0	0	1356	1102	123.05	44
Kingsway	18	8	10	0	0	0	1128	1231	91.63	32
Scarborough	18	8	10	0	0	0	1012	1106	91.5	32
West Coast	18	8	10	0	0	0	879	1159	75.84	32
East Fremantle	18	5	13	0	0	0	829	1366	60.69	20
Hamersley Carine	18	4	14	0	0	0	804	1417	56.74	16
Kalamunda	18	2	16	0	0	0	285	1512	18.85	8

E3 GRADE	P	w	L	D	В	FF	For	Agst	%	PTS
Forrestfield	16	15	1	0	2	0	1707	428	398.83	60
Ballajura	16	14	2	0	2	0	1412	540	261.48	56
Ecu	16	13	3	0	2	0	1477	380	388.68	52
Gosnells	16	13	3	0	2	0	1534	538	285.13	52
Ellenbrook	16	9	7	0	2	0	981	834	117.63	36
Melville	16	8	8	0	2	0	846	1109	76.28	32
Swan Valley	16	7	9	0	2	0	908	888	102.25	28
Brentwood Booragoon	16	7	9	0	2	0	799	1078	74.12	28
Jandakot	16	5	11	0	2	0	753	1157	65.08	20
<b>Belmont Districts</b>	16	5	11	0	2	0	690	1182	58.38	20
Snesa	16	4	12	0	2	0	545	1427	38.19	16
North Beach	16	3	13	0	2	0	727	1371	53.03	12
Piara Waters	16	1	15	0	2	0	475	1922	24.71	4

D1 RESERVE	P	W	L	D	В	FF	For	Agst	%	PTS
Curtin Uni Wesley	18	17	1	0	0	0	1866	446	418.39	68
University	18	16	2	0	0	0	1772	456	388.6	64
North Beach	18	13	5	0	0	0	1521	631	241.05	52
Fremantle C.B.C	18	13	5	0	0	0	1330	603	220.56	52
Mt Lawley	18	9	9	0	0	0	1059	1067	99.25	36
North Fremantle	18	9	9	0	0	0	1062	1102	96.37	36
Trinity Aquinas	18	6	12	0	0	0	924	1336	69.16	24
Wembley	18	5	13	0	0	0	694	1361	50.99	20
Kingsley	18	1	17	0	0	0	569	1806	31.51	4
Whitford	18	1	17	0	0	0	247	2236	11.05	4

E2 GRADE	P	W	L	D	В	FF	For	Agst	%	PTS
Fremantle C.B.C	18	17	1	0	0	0	1529	596	256.54	68
North Beach	18	16	2	0	0	0	1683	480	350.62	64
<b>Bullcreek Leeming</b>	18	14	4	0	0	0	1242	837	148.39	56
Ocean Ridge	18	9	9	0	0	0	845	813	103.94	36
Willetton	18	8	10	0	0	0	953	1028	92.7	32
Coolbinia	18	7	11	0	0	0	898	1006	89.26	28
Bassendean	18	6	12	0	0	0	949	1314	72.22	24
<b>Quinns District</b>	18	6	12	0	0	0	688	1152	59.72	24
Curtin Uni Wesley	18	5	13	0	0	0	738	1444	51.11	20
Warnbro Swans	18	2	16	0	0	0	747	1602	46.63	8



-	45 to 1	-	2.4	Ť,		1.8		*	111	100,700	19 X 10
	PS COLTS	P	w	L	D	В	FF	FOR	AGST	· %	PTS
	University	18	17	1	0	0	0	1492	379	393.67	68
	North Beach	18	14	4	0	0	0	1114	616	180.84	56
	Scarborough	18	14	4	0	0	0	1010	708	142.66	56
	Curtin Uni Wesley	18	11	7	0	0	0	1030	709	145.28	44
	Wanneroo	18	11	7	0	0	0	1000	767	130.38	44
	Kalamunda	18	8	9	1	0	0	775	908	85.35	34
	Fremantle C.B.C	18	6	12	0	0	0	917	888	103.27	24
	Trinity Aquinas	18	5	13	0	0	0	708	1120	63.21	20
	Kingsway	18	3	14	1	0	0	713	1277	55.83	14
	Wembley	18	0	18	0	0	0	386	1773	21.77	0
	LK COLTS	P	W	L	D	В	FF	For	Agst	%	PTS
	Secret Harbour	18	17	1	0	0	0	1423	471	302.12	68
	Jandakot	18	15	3	0	0	0	1560	705	221.28	60
	Ocean Ridge	18	12	6	0	0	0	1355	747	181.39	48
	Mosman Park	18	10	7	1	0	0	1143	913	125.19	42
	Cobras	18	10	8	0	0	0	1247	990	125.96	40
	High Wycombe	18	9	9	0	0	0	1184	1151	102.87	36
	Kwinana	18	6	11	1	0	0	731	1211	60.36	26
	Dianella Morley	18	5	13	0	0	0	721	1368	52.7	20
	Warnbro Swans	18	3	15	0	0	0	617	1355	45.54	12
	Manning Rippers	18	2	16	0	0	0	552	1622	34.03	8
	WOMEN'S A	P	W	L	D	В	F	F For	Agst	%	PTS
	Curtin Uni Wesle	y 12	2 11	1 0	1	2	0	490	171	286.55	46
	West Coast	12	2 7	2	3	2	0	438	222	197.3	34
	North Beach	12	2 7	4	1	2	0	404	226	178.76	30
	University	12	2 7	4	1	2	0	405	254	159.45	30
	Quinns District	12	2 5	7	0	2	0	169	294	57.48	20
	Kingsley	12	2 1	11	0	2	0	193	538	35.87	4
	Bayswater	12	2 1	11	0 1	2	0	103	497	20.72	4
	WOMEN'S B	P	w	L	D	В	FI	For	Agst	%	PTS
	Rossmoyne	12	10	2	0	2	0	470	130	361.54	40
	Cockburn Lakes	12	10	2	0	2	0	430	252	170.63	40
	Cottesloe	12	8	4	0	2	0	368	208	176.92	32
	Nollamara	12	7	5	0	2	0	449	236	190.25	28
	Warnbro Swans	12	6	6	0	2	0	226	250	90.4	24
	Forrestdale	12	5	7	0	2	0	251	396	63.38	20
	University	12	4	8	0	2	0	212	371	57.14	16
	Gosnells	12	3	9	0	2	0	260	384	67.71	12
	Hills Rangers	12	1	11	0	2	0	123	562	21.89	4

		-41.				72.7				727.2
DB COLTS	P	W	L	D	В	FF	For	Agst	%	PTS
Swan Athletic	18	17	1	0	0	0	1602	380	421.58	68
Whitford	18	14	4	0	0	0	1277	531	240.49	56
Collegians	18	14	4	0	0	0	1186	626	189.46	56
West Coast	18	10	8	0	0	0	905	786	115.14	40
North Fremantle	18	9	9	0	0	0	980	881	111.24	36
Mt Lawley	18	9	9	0	0	0	1000	970	103.09	36
Thornlie	18	8	10	0	0	0	844	924	91.34	32
Forrestdale	18	7	11	0	0	0	931	1134	82.1	28
Kingsley	18	2	16	0	0	0	707	1598	44.24	8
Hamersley Carine	18	0	18	0	0	0	18	1620	1.11	0
ID COLTS	P	w	L	D	В	FF	For	Agst	%	PTS
Bassendean	18	15	2	1	0	0	1550	742	208.89	62
Melville	18	15	3	0	0	0	1639	690	237.54	60
Bullcreek Leeming	18	13	4	1	0	0	1083	696	155.6	54
Canning Vale	18	13	5	0	0	0	1393	767	181.62	52
Ballajura	18	12	6	0	0	0	1312	831	157.88	48
Willetton	18	8	10	0	0	0	1107	1066	103.85	32
Quinns District	18	6	12	0	0	0	1023	1177	86.92	24
Carlisle	18	4	14	0	0	0	940	1287	73.04	16
Gosnells	18	2	16	0	0	0	577	1996	28.91	8
Kenwick	18	1	17	0	0	0	522	1894	27.56	4
BJ COLTS	P	w	L	D	В	FF	For	Agst	t %	PTS
North Beach	18	16	2	0	0	0	132	7 575	230.7	8 64
University	18	15	2	1	0	0	119	3 491	242.9	7 62
Whitford	18	13	5	0	0	0	1128	8 810	139.20	6 52
Fremantle C.B.C.	18	12	5	1	0	0	928	756	122.7	5 50
Curtin Uni Wesley	18	9	9	0	0	0	102	928	110.2	4 36
North Fremantle	18	7	11	0	0	0	888	879	101.0	2 28
Wanneroo	18	7	11	0	0	0	830	1022	81.21	28
Scarborough	18	4	14	0	0	0	716	1197	59.82	16
Collegians	18	4	14	0	0	0	622	1496	41.58	16
Swan Athletic	18	2	16	0	0	0	665	1166	5 57.03	8
INTEGRATED	P	w	L	D	В	FF I	For A	Agst	%	PTS
Kingsway	13	12	1	0	0	0	871 3	353	264.74	48
High Wycombe	13	11	2	0	0	0	924 5	506	182.61	44
Fremantle CBC Gr	13	10	3	0	0	0	641 3	392	163.52	40
Coolbinia	13	8	5	0	0	0	717 4	138	163.7	32
Fremantle CBC Go	13	7	6	0	0	0	581 3	864	159.62	28
Willetton	13	4	8	0	0	0	492 6	535	77.48	16
Warnbro Swans	13	4	9	0	0	0	446 7	700	63.71	16
Wembley	13	1	12	0	0	0	323	167	27.68	4
North Beach	13	0	11	0	0	0	252 6	592	36.42	0

### PREMIERSHIP LIST

University	88	Forrestfield	8	South Fremantle	3	National Bank	1
Wembley	50	High Wycombe	8	South Perth	3	Navy	1
North Fremantle	46	Kingsley	8	Wonderers	3	Nedlands T.T.C	1
Collegians	29	Swan Valley	8	Ascot	2	Perth	1
Mount Lawley	29	Maylands	7	East Victoria Park	2	Roleystone	1
North Beach	28	Bayswater	6	Floreat Park	2	Safety Bay	1
Trinity Aquinas	28	East Perth	6	Forrestdale	2	Secret Harbour	1
Fremantle CBC	26	Thornlie	6	Girrawheen	2	Southern River	1
Scarborough	23	T.T.C.	6	Gosnells	2		
West Coast	21	Applecross	5	Graylands T.C.	2		
Whitford	16	Brentwood Booragoon	5	Jandakot	2		
Bull Creek Leeming	15	Canning Vale	5	Maddington	2		
Stirling	15	Commonwealth Bank	5	Muresk	2		
Curtin Uni Wesley	15	Ellenbrook	5	Nedlands T.C.	2		
Belmont Districts	14	Lynwood Ferndale	5	Osborne Park	2		
Melville	14	Midland Junction	5	T.T.C. Mt Lawley	2		
Cockburn Lakes	13	Noranda	5	W.A.C.A.E.	2		
Coolbinia	13	Rockingham	5	ANZ	1		
Nollamara	13	Swan View	5	Beechboro	1		
Carlisle	12	Swanbourne	5	Canning VPSP	1		
Innaloo	12	T.C. Churchlands	5	Churchlands	1		
Swan Athletic	12	Victoria Park	5	City of Perth	1		
Bassendean	11	Kelmscott	4	Claremont Nedlands	1		
Dianella Morley	11	Mosman Park	4	Cottesloe	1		
Hamersley Carine	11	Rossmoyne	4	Fire Brigade	1		
Willetton	11	Sandovers	4	Fremantle	1		
Kalamunda	10	SNESA	4	Inglewood Mt Lawley	1		
Ocean Ridge	10	T.T.C. Claremont	4	John 23rd	1		
Wanneroo	10	Coolbellup	3	Kenwick	1		
Warnbro Swans	10	Hellenics	3	Mallocks	1		
Kingsway	9	Manning Rippers	3	Marangaroo	1		
Ballajura	8	Postals	3	Midland	1		
East Fremantle	8	Quinns Districts	3	Mundaring	1		















# THE BEER BEHIND WAAMATEUR FOOTY



Brewery Fresh

OFFICIAL BEER OF THE



