WESTERN AUSTRALIAN AMATEUR FOOTBALL LEAGUE

15 & 22 SEPTEMBER 2012



COMMUNITY BASED FOOTBALL SINCE 1922 OFFICIAL PUBLICATION OF THE WESTERN AUSTRALIAN AMATEUR FOOTBALL LEAGUE (INC.)



WAAFL FINALS

A Grade @ Rid League: Reserve: Colts (PSC):	thard Guelfi Reserve Trinity Aquinas North Beach University	VS VS VS	North Beach North Fremantle Mount Lawley	2.30pm 12.35pm 10.45am	(Preliminary Final) (Preliminary Final) (Preliminary Final)
B Grade @ Me League: Reserve: Colts (DBC):	edibank Stadium Wesley Curtin Wembley Wesley Curtin	VS VS VS	Fremantle CBC Fremantle CBC Fremantle CBC	2.30pm 12.20pm 10.15am	(Grand Final) (Grand Final) (Grand Final)
C1 @ Claremo League: Reserve: Colts (IDC):	nt Oval Bullcreek Leeming Bullcreek Leeming Bullcreek Leeming	VS VS VS	High Wycombe Melville Wanneroo	2.30pm 12.20pm 10.15am	(Grand Final) (Grand Final) (Grand Final)
C2 @ Brownes League: Reserve: Colts (LKC):	s Stadium Gosnells Gosnells Bassendean	VS VS VS	Lynwood Ferndale Bassendean Swan Valley	2.30pm 12.20pm 10.15am	(Grand Final) (Grand Final) (Grand Final)
C3 @ Mills Par League: Reserve: Colts (WCC):	rk Canning Vale SNESA Ballajura	VS VS VS	SNESA Ellenbrook Carlisle	2.30pm 12.20pm 10.15am	(Grand Final) (Grand Final) (Grand Final)
C4 @ Kingswa League: Reserve:	y Reserve Nollamara Jandakot	VS VS	Noranda Bullcreek Leeming	2.30pm 12.20pm	(Grand Final) (Grand Final)
D1 @ Forster League: Reserve: Colts (BJC):	Park Trinity Aquinas University Trinity Aquinas	VS VS VS	North Fremantle Mount Lawley North Fremantle	2.30pm 12.20pm 10.15am	(Grand Final) (Grand Final) (Grand Final)
D2 @ Wanner League: Reserve:	oo Showgrounds Wembley Fremantle CBC	VS VS	Scarborough Wesley Curtin	2.30pm 12.20pm	(Grand Final) (Grand Final)
E1/E2/E3 @ G E3: E1: E2:	il Fraser Oval Noranda Swan View Thornlie	VS VS VS	Quinns Districts Rossmoyne Ocean Ridge	12.20pm 2.30pm 5.00pm	(Grand Final) (Grand Final) (Grand Final)

Patrons are NOT PERMITTED to bring alcohol into any venue or consume it outside licensed areas

Severe Penalties apply

A brief history

Beginning in 1922, the WAAFL is now in its 91st year of operation. With 65 clubs, 235 teams and over 14,500 registered players, the WAAFL has grown from a six team competition to the largest single organised football league in WA, catering for players from the age of 16 years, as well as considerable volunteer personnel and social supporters.

The WAAFL provides a high standard competition for those players not wishing to endure the commitment to WAFL training due to study commitments, career commitments or simply a lifestyle that considers football a recreational pursuit.

The WAAFL also bridges the gap between amateur football and the champions of tomorrow, with many well-known WAFL and AFL personnel beginning their careers in the WAAFL. Former West Coast Eagles and Hawthorn coach Ken Judge began his coaching career at an A Grade amateur club and former Dockers coach Gerard Neesham played several seasons of amateur football and was even selected to represent the WAAFL at a state level.

Other high profile players include Drew Banfield, Phil Scott, Troy Wilson (West Coast Eagles), Gary Buckenara (Hawthorn), Shane Parker (Fremantle), Simon Beasley (Western Bulldogs), Sandover Medalists Ian Dargie (2), Alistair Pickett (2) and Shane Beros.

Former amateur players who have gone on to be senior administrators include former WA Football Commission Chairmen Dr Neale Fong (a triple A Grade Fairest & Best medalist with the WAAFL) and Dr Peter Tannock, current Chairman of Sydney Swans Richard Colless, and former West Coast Chairman and AFL Commissioner Terry O'Connor.

2012 officials



JOHN DAVIES President



PETER GROSSER Vice President



BILL ARMSTRONG Board Member



PETER D'ALESSANDRO Board Member



Board Member



WAYNE MOLLOY Board Member



GEORGE NICHOLLS Board Member



MILTON SANDERS Board Member



BRUCE WAINWRIGHT Board Member



DAVID ARMSTRONG General Manager



GEOFF PALMER Operations Manager



NATALIE COUCH Volunteer and Administration Manager



Administration

Assistant

DYLAN MELLON Media and Communications Officer



HLEA RENSHAW Operations Coordinator



CHRISSY DICKIE Operations Assistant



President's report

Starting in April, the 2012 season concludes over the next two weekends with 50 teams competing in Grand Finals across 25 grades.

On behalf of the WA Amateur Football League Board I would like to firstly congratulate each club and its players, officials, coaches and volunteers who are involved in Grand Finals either Saturday the 15th or 22nd of September.

Congratulations must also be given to the Field, Boundary and Goal umpires who have been rewarded for their outstanding seasons with selection to officiate in the most important matches of the year. Without umpires it would not be possible to have a game and we thank you for your efforts not only today, but throughout the year.

Amateur football plays a major role in developing and encouraging participation in football either as a player, official or administrator. All of the WA Amateur Football League's 63 clubs provide facilities and activities in their local area at a minimal cost, enabling all people to enjoy the great game of football.

This would not be possible without the extraordinary work done by volunteers at Club and Board level. It

is a reflection of all the tireless work contributed by dedication volunteers that the WAAFL is recognised as Western Australia's leading community sporting competition. Thank you to all volunteers for your contributions to the WAAFL.

I also wish to congratulate the WAAFL Fairest and Best Medal winners, leading goal kickers in A and B grade, members of the West Coast Eagles State Teams, Champion Clubs and Best Club Administrator.

Thank you to the members of the WAAFL elected Board who actively give their time as volunteers to enhance, direct and formulate policies for the betterment of our competition. Thanks to the WAAFL staff who have again serviced all clubs to assist them in the running of a professional organised competition.

Thank you for supporting or participating in any of the teams on Grand Final Day, enjoy the moment and saviour the memories. It's your involvement that makes the Amateur Football League a winner.

John Davies President.



HALL of CHAMPIONS

THE WA Amateur Football League inducted seven new members into its Hall of Champions in front of more than 190 guests at the Subiaco Sports Bar this May.

The WAAFL Hall of Champions was introduced in 2010 as a way to recognise the outstanding contribution to amateur football by players, coaches, umpires and administrators, as well as those who began their careers at an amateur level before going on to higher tiers.

Speaking to guests, President of the WA Amateur Football League John Davies said that the Hall of Champions was a unique way of honouring significant people for their unselfish contribution to amateur football over many years.

"We are all here to honour them, to welcome or remember them, to embrace them for their efforts and to add their names to the already prestigious list of people currently in our Hall of Champions," he said

"It is right and proper that amateur football has this event because for just over 90 years, community football has held a great place in the overall structure of Australian Football."

Six inductees were recognised in the High Achiever category, and Wembley's Malcolm Murray was inducted as a Champion of the WAAFL for his 30-year contribution to amateur football.

Murray began his amateur footballing career with Wembley in 1955 and went on to play 252 games for the black and white, captaining the side from 1963 to 1966, and winning the best and fairest in 1965 and 1969.

He was selected to represent Western Australia four times – in 1962, 64, 65 and 67 – and also earned selection in the All Australian team at the conclusion of the 1962 National Championship.

Murray later went on to coach Wembley's A Grade side in 1972, 74 and 75, winning the Premiership in 72 and 74. He was also selected by the WAAFL to coach the 1974 and 1975 state teams.

Another six former WAAFL greats were recognised in the High Achievers category, as players who began their career at an amateur level before going on to higher tiers.

Former Fremantle coach Gerard Neesham, former West Perth player and Fremantle Chairman Ross Kelly, former AFL umpire Paul Smith, Subiaco and Sydney Team of the Century member Bill Faul, Wembley great Brian Featherby and Scarborough co-founder Jim McGann were all recognised as High Achievers.

The High Achievers join the likes of Peter Featherby, Simon Beasley and Gary Buckenara as players who came from humble beginnings in the WA Amateur Football League before contributing to the game at higher levels.

A full list of previous years Champions and High Achievers can be viewed in the history section of the website.



West Coast Eagles under 23 state amateur team



IN 2012 the West Coast Eagles State Amateur under 23's program culminated in a match against the Victorian Amateur Football Association, with the WAAFL rep side looking to become only the second WAAFL team to beat the Vics on home soil.

After an eight week preparation that included matches against the WA Country Football League and the Peel Football League, the WAAFL state side headed east to Victoria looking to recreate the famous 2006 victory at Sportscover Arena, Elsternwick.

The VAFA got out to an early lead but were unable to kick clear of the West Coast Eagles State Amateur 23's, who remained in touch by nine points at the first break and 15 at the major change.

After half time the tide turned and the Big V, who had kicked 7 goals 13 to that stage, kicked 6 goals 3 to lead by 33 points heading into the last.

The West Coast Eagles State Amateur under 23's, led by Benjamin Grace, Luke Conca and Jamie Del Borrello refused to give up, cutting the margin back to 10 points during the final term.

It proved too little too late however, Victoria claiming the win and bragging rights by 26 points.

Benjamin Grace was awarded best on ground for the West Coast Eagles State Amateur under 23's for his performance.

This years' match against the VAFA was the beginning of the tri-annual series – a three year competition between Western Australia, Victoria, South Australia and Tasmania. Under the tri-annual series rules, each team plays each other once with the team who finishes at the top of the ladder at the end of the series crowned champion.

The West Coast Eagles State Amateur under 23's finished in second place in the 2008-2010 tri-annual series, defeating Tasmania and Victoria but suffering a narrow loss to South Australia in their final game. Victoria, after having already defeated South Australia, claimed the series on percentage.

The loss to Victoria was the second loss of the program for the 23's, after they were also knocked off by the WA Country Football League by 26 points earlier in the year.

It wasn't all doom and gloom however, the West Coast Eagles State Amateur under 23's managed to record a win against a talented Peel Football League rep side just days after the loss to the Country.

The West Coast Eagles State Amateur Colts shared a similar fate to their 23 counterparts – losing their matches against the State 16's and the WA Country Football League, but recording a win against the Peel Football League.

The 2012 West Coast Eagles State Amateur 23's side was as follows: Xavier Foley, Darren Mumford, Matthew Breen, Max Alexander (Vice Captain), Fraser MacDougall (Vice Captain), Jake Nuich, James Grierson, Benjamin Grace, Matthew Bluett, Joseph Pantano, Bernard Sneeuwjagt, Luke Conca (Captain), Daniel Chambers, Toby McNamara, Jaden Guidi, Corey Hutchings, Liam O'Connor, Andrew Walker, Mitchell Dwyer, Joshua Bollen, James Del Borrello, Rhys D'Alton, Ra Rohizat.





WAAFL Integrated Football

Now in its fourth year, the Integrated Football Program provides players with an Intellectual Disability the opportunity to play in a fully structured football competition.

The 2012 season had five clubs involved in the competition, hosting six teams. Kingsway, High Wycombe, Lynwood Ferndale and Warnbro all hosted Integrated teams, while Fremantle CBC had an abundance of players and was able to field two teams this season, Gold and Green.

The 8 round season, played with modified rules, was the fortnightly highlight for most players, with weekly training being an essential part of their football commitment.

The competition targets players aged 16 years and older to become involved in their community and ultimately enjoy the game of football.

Many players say being involved in the competition has been a life changing experience. Kirk Barker (20) from Fremantle CBC stated that "It's good to be able to be part of a sport team. My brother is and I wanted to be like him, and now I am... It's good that he comes to watch me now."

Integrated Football hosted its second Grand Final on the 26th of August, 2012, with the home team, Lynwood Ferndale defeating Fremantle CBC Gold. Each team had only one loss during the season and the Grand Final showcased the talent each team had with a final score of Lynwood-Ferndale 6.2 (38) to Fremantle CBC Gold 5.5 (35). The game was a close match, full of drama, with the Best on Ground being awarded to Damien Watson from Lynwood Ferndale, who was awarded the match ball for his performance.

Integrated Coordinator Sophie James said she was very pleased to see how many players had stayed on board after the inaugural year, and how the league looked to be a sustainable competition in the future.

"It's fantastic to see that the five WAAFL clubs continued to host an Integrated team in 2012. The time, effort, and additional volunteers needed to run these teams is, at times, especially difficult," She said.

"The success of the season is proof of how hard everyone worked to have players on the field, and competing in a fortnightly competition".

She said she was impressed by the pro-active mindset of some of the clubs, and that it was obvious this was a league that wanted to grow.

"Fremantle CBC had two teams this season, the amount of effort put into their Integrated teams was enormous. CBC's team lists grew throughout the season and they were always able to lend players to their opposition on game day."

As the Integrated players continue to play and train, 2013 will definitely see some players move up the grades and into mainstream amateur football league.

WAAFL broadcast

FOR the first time in WA Amateur Football League history the A Grade Grand Final will be broadcast on TV, radio and internet.

Continuing on from last years' success, the WAAFL A Grade Grand Final will be available to watch on the WAAFL website and will now also be broadcast live on Radio Fremantle 107.9.

In addition to the radio broadcast, an hour highlights package will screen on Monday, October 1 on Foxtel channel Aurora.

General Manager of the WAAFL David Armstrong said that he's excited at the prospect of bringing amateur football to more people than ever before.

"The A Grade Grand Final is our showcase game of the year and it's exciting that fans will be able to watch it across so many platforms," he said

"We anticipate a tough fought contest that will show the spirit of amateur football"

As well as showcasing the WAAFL A Grade Grand Final, the B Grade League, Reserves and Drew Banfield Colts will also be broadcast via the WAAFL website, with DVD's of all three games available for purchase, as will the C1, C1 Reserves and Ian Dargie Colts.

After being relegated from A Grade at the end of 2011, Wesley Curtin and Fremantle C.B.C have been the standout teams of B Grade to earn their spot in the B Grade Grand Final.

In the Reserves it will again be Fremantle CBC, this time taking on Wembley, while the Drew Banfield Colts will be a preview of the main event with Wesley Curtin taking on CBC.

All three games will be available to watch on the WAAFL website the following week.

A Grade Grand Final Information September 22, 2:30pm Medibank Stadium, Leederville Entry \$9 Adult and \$6 concession



Pink Tigers raise money for Breast Cancer

IN 2012 the Wesley Curtin Amateur Football Club did what many teams and football traditionalists would consider unthinkable – wear a pink jumper.

Long considered a macho sport, the Wesley Curtin Amateur Football Club showed a different side to football when they ran out for their match against Scarborough wearing pink jumpers.

Starting last season, "Pink Tiger Day" is a ladies only event that sees the Wesley Curtin league team don a pink jumper as part of a fundraiser for the McGrath Foundation.

The event attracts between 100 - 150 women who are provided food, drinks and entertainment, including being served drinks by some of the Wesley Curtin players.

Pink Tiger Day was a huge success in 2011, raising \$17,500 for the McGrath Foundation, but remarkably, the total was bettered in 2012 with \$21,000 being raised by the event.

Wesley Curtin Fundraising Co-ordinator Mark Hayter said that all funds go to the McGrath Foundation, who fund breast cancer research and provide nursing support for breast cancer sufferers.

"We have 11 sponsors who donated \$1,000 each with the rest coming from auctions and fundraising on the night" He said

"Everything goes to the McGrath Foundation"

Mr Hayter said the event wouldn't be possible without sponsors and the help of volunteers Anne

Pride, Josie Caputo and Sue Rickleman who work tirelessly to make the day happen.

Sponsors for the event are Shakespeare Partners Chartered Accountants, Galvin Engineering, Habitat Finance, Philips Technology Transport, Soco Realty, Cottesloe Constructions, Rhino Water Tanks, Phoenix Insurance Brokers, Fuller Fitness, Structurre Consulting Engineers, Roadbend Jaguar, Breakwater Tavern and Lenton Brae Wines.

Mr Hayter said the event came about as the club wanted to give back to the community.

"As one of the bigger clubs we felt it was important we did a community based event"

"This event helps to engage all of the wives and girlfriends at the club, as well as the community as a whole.

Although not a traditional football colour, Mr Hayter said that so far the players have enthusiastically embraced the pink jumpers.


"Twenty years ago the players may have told us to get stuffed but they have really warmed to it (the jumpers)"

"They have been great, last year they really enjoyed it"

Wesley Football Club President Rod Phillips said some players even used them as training jumpers. "We sold the jumpers to the players at \$100 each and they all wanted one," He said

"Even the players who didn't play, the rest of the club guys asked if there were any jumpers for sale"







Kingsley remembers

TEN years on from their first WA Amateur Football League Premiership in 2002, the Kingsley Amateur Football Club this year both celebrated the achievement and grieved for the tragedy that followed.

Kingsley joined the WAAFL E Grade competition after moving from the Sunday Football League in the 1990's. The club received its first taste of team success in 2002 when both the E and E Reserves sides made the Grand Final – the reserves winning the clubs first ever flag while the league just fell short of premiership triumph.

Sadly, what should be remembered as one of the clubs proudest moments will also serve as a reminder for all at the club of how precious life can be.

After a successful season where both their league and reserves sides made the Grand Final, 20 Kingsley players headed to Bali on an end of season trip that should have been one of their happiest football memories.

Instead, just six hours into their trip, what was meant to be a celebration turned into a tragedy as a bomb planted by terrorists in a car outside the Sari Club where the team was partying exploded with devastating effect.

202 people lost their lives in the Bali Bombings on the 12th October 2002, 88 of them Australian and seven from Kingsley Amateur Football Club. A further two Kingsley players suffered burns so severe they had to be airlifted back to Australia for treatment.

On their return to Australia the 13 survivors worked to raise funds to build a memorial clubroom for

their fallen teammates (pictured).

Now, ten years on, Kingsley remembered the outstanding season as well as the tragedy that befell the group of 20 mates, many of whom were on their first trip outside of Australia.

Following the conclusion of the B Grade's last home and away match for the season, a Kingsley Amateur Football Club "Legends Team" took to the field against representatives from the Kingsley Junior Football Club, celebrating their 30th year.

The Kingsley Legends side was compromised of players from the early years of the club, with the game also involving other football identities such as former West Coast Eagles, Port Adelaide and Fremantle Dockers star Jarrad Schofield.

Former Essendon, Port Adelaide and West Coast Eagles player Scott Cummings was also on hand to provide entertainment.

The match itself started at 6:00pm, with other entertainment such as a DJ and bouncy castles keeping the crowd entertained throughout the evening.

The Legends game reunited players from the early days of both Clubs, many who have not been back to Kingsley for years.

Showing that the tragedy is never far from the minds of those at Kingsley, part of the proceeds raised on the night went towards funding a trip for Bali Bombing victims and victims' families wishing to return to Bali to pay their respects on the tenth anniversary of the tragedy.





supply of official match balls for the 2012 season.

www.burley.net.au

Fairest and best medal winners

VOTES - TOTAL

А	GRADE		
1	D'ALTON Rhys	North Fremantle	16
	CARTER Jake	Collegians	13
	EVANS Jeremy	Mt Lawley	13
3	,	Trinity Aquinas	12
0	HOLWELL Reece	Trinity Aquinas	12
	GREANEY Timothy	University	12
	GREARET HIHOUTY	University	12
А	RESERVE		
1	PEARCE Simon	North Beach	17
2	MATHER Steven	Trinity Aquinas	12
	BOWDELL Tim	North Beach	12
3	NORTHOVER Adam	Trinity Aquinas	10
		.,	
В	GRADE		
1	PICCOLI Andrew	Wembley	19
	MACKENZIE Ryan	Wembley	17
2	GRAVINA Stephen	Wesley Curtin	17
3	COOPER Michael	Scarborough	15
	BONGIOVANNI Steven	Kalamunda	15
В	RESERVE		
1	FONDACARO Daniel	Willetton	19
	PICKETT Michael	Scarborough	19
2	CREEDON Liam	Kalamunda	15
3	LOEBERT Daniel	Kingsley	9
	MIDDLETON Dougal	Wesley Curtin	9
	CALLANAN Mitchell	Scarborough	9
		-	
C1	L		
1	WOLFENDEN Brett	High Wycombe	20
2	LENZO Giuseppe	Wanneroo	16
3	SMITH Benjamin	Ocean Ridge	15
	RESERVE		
	CARRUTHERS David	Bullcreek Leeming	17
	ALONE Jordan	Kingsway	16
3	RUDRUM Callum	Ocean Ridge	14
C2			
1	BROOKS Matthew	Gosnells	19
	CARR Heath	Lynwood Ferndale	18
3	SPANO Peter	Gosnells	14
<u> </u>	2 RESERVE		
	DE LACY Cristian	Swan Vallov	15
т	MICALLEF Michael*	Swan Valley	15 15
2		Swan Valley	
2	DELUCA David	Gosnells	13
2	FORKNALL Todd	Manning Rippers	13
3	GALLAGHER Wade	Gosnells	12

2	SPRY Daniel BULL Daniel KOVAL Jack	Canning Vale SNESA Carlisle	31 21 20
C3 1 2	RESERVE ROCHFORD Duane BISHOP Carl OTTOWAY Aaron DIMER Brett	Canning Vale Ellenbrook Canningvale Dianella Morley	21 18 11 11
2		Osborne Park Noranda Jandakot	29 27 22
1 2	RESERVE WOODS Steven LEIGH Richard WALKER Anson BURROWS Rohan	Southern River Jandakot Noranda Cobras	21 16 15 15
2	COSGROVE Jamie HAINES Cameron WYLIE Robert	North Beach Trinity Aquinas University	16 14 12
1 2	RESERVE YOUNG Wayne OWENELL David JONES Christopher SMOKER Trent	Mt Lawley University Trinity Aquinas University	18 15 9 9
2	HARDWICK Aaron BYCROFT Simon THOMSON Robert	Wembley Kalamunda Scarborough	25 24 18
1 2	RESERVE PHILLIPS Ashley SHAND Danny RICETTI Daryl	Wesley Curtin Scarborough Melville	18 15 13
2	COLLARD William WATTLEWORTH Brendan LICASTRO Matthew BELLOUBRA Alexander	West Coast Cowan	27 16 16 15
2	SAYER Travis PIKE Daniel MARRETT Adam LUCAS Mark	Wesley Curtin North Beach Thornlie Whitford	18 17 14 14

E3		
1	COOPER Ben	Noranda
2	HICKEY Mark	Quinns District
3	RANSFIELD Kieran	Noranda
PH	IIL SCOTT COLTS	
1	Colreavy Gerard	Trinity Aquinas
2	SMITH Nic	Trinity Aquinas
-	ATKINS Tim	Collegians
3	MONACO Daniel	Mt Lawley
5	GREEN William	Swan Athletic
		Swall Athletic
DF	REW BANFIELD COLTS	
	COLLARD Callum	Kelmscott
2	LOUGHNAN William	Scarborough
2	WISHAW Cameron	
э		West Coast Cowan
	BARRATT Dylan	Kalamunda
	VAN DER WIELEN Harley	Fremantle C.B.C
	N DARGIE COLTS	T he set P -
1	PRYOR Joshua	Thornlie
2	EDWARDS Samuel	Bullcreek Leeming
3	WILLIAMS Christopher	High Wycombe
	URIE KEENE COLTS	
1	HOLMES Aaron	Manning
2	CHAPMAN Jackson	Manning
3	KILLEN Cody	Quinns District
	LANGDON Guy	Bassendean
W	EST COAST EAGLES COLTS	
1	CONGDON Ryan	Swan View
2	TOIA Ryan	Ballajura
3	AMBROSE Christopher	Swan View
	BARBER Jordan	Ellenbrook
BR	ETT JONES COLTS	
1	POWER Jeremy	Trinity Aquinas
2	BOCKNALL Nic	Trinity Aquinas
3	STONE Benjamin	North Fremantle
	HRIBERNIK Conrad	Trinity Aquinas
	ZITO Matthew	North Fremantle
A	GRADE LEADING GOAL KIC	KER
1	MCNAMARA Toby	Trinity Aquinas
	CARUTI Ben	North Fremantle
	POLICH Jeremy	Swan Athletic
5	i o Lion Jereniy	
B	GRADE LEADING GOAL KICI	(FR
1	PICCOLI Andrew	Wembley
2	VINCI Joshua	Fremantle C.B.C.
2	KERCHEVAL Chris	Stirling
5		Juning



CHAMPION CLUB - Noranda Football Club CHAMPION COLTS CLUB - Bassendean Amateur Football Club ADMINISTRATOR OF THE YEAR - Justin Stirling -

 LA TETLEY - Joseph Pantano - Fremantle CBC

B GRADE

MEDIBANK STADIUM 2.30PM WESLEY CURTIN V FREMANTLE CBC В G B G 1 York C 1 Crisafio C 2 Smith T 2 Armstrong S 3 Stanford B 3 Vinci A 4 Olman J 4 Hall T 5 Taylor C 6 Boatwright E 6 Foster M 7 Basile C 7 Dennis J 8 Pantano J 8 Gravina S 9 Sewell M 9 McCarrey M 10 Glaskin M 10 Penter M 11 Borovac St 11 Vick J 12 Evans B 12 Alexander R 13 Boatwright Z 13 Aidan F 14 Basile T 16 Harman S 15 Thompson B 17 Williams I 16 Haskell B 18 Amesz D 17 Harding L 20 Sippe T 18 Vinci J 21 Wilson I 19 Olds N 22 Clarkson L 20 D'mello R 25 Dawes D 21 Seers A 26 Heather A 22 Boyell T 27 Scott T 23 Avent M 28 Williams K 24 King T 25 Boni F COACH COACH **Clinton Testa** Earl Spalding 1/4 TIME 1/2 TIME **3/4 TIME** FINAL UMPIRES F: M Beavis, D Hitchcock, C Douglas B: M Hillier, J Taylor, F Rowe G: J Dolin, N Ascott

After being relegated from A Grade at the end of 2011, Wesley Curtin and Fremantle C.B.C have been the standout teams of B Grade to earn their spot in today's Grand Final.

Wesley Curtin finished in top spot on the ladder on 16 wins, losing just the two matches for the year, and earned their passage into the Grand Final with a convincing win over Fremantle C.B.C in the second Semi Final two weeks ago.

Their Semi Final win was their third victory over C.B.C this year after defeating them both times the two sides met during the home and away season.

The first time they met was in a clash of the undefeated sides in round 5, and Wesley handed C.B.C their first loss of the year by 6 points at South Oval.

Wesley Curtin's Paul Ransom was awarded three votes by the umpires, while Joshua Vinci from C.B.C got the two and Stephen Gravinia of Wesley got the one.

They extended the winning margin at Moris Buzzacott when the teams next met in Round 14, taking out C.B.C by 43-points on their home turf.

Wesley's dominance was reflected in the umpires voting with all votes going to Wesley Curtin players – David Daes received the three, Dennis Jackson the two and Lloyd Williams the one.

The sides then met again in the second Semi Final on Septmber 1, with the winner going through to the Grand Final, and it was again Wesley Curtin too good for their opponents, this time by 48-points.

Despite the losses to Wesley, C.B.C have also had an impressive year, winning 13 matches to finish in second spot.

Getting close to the minor premiers in round 5 will boost the confidence of C.B.C, as will their performances against Kalamunda over the past two weeks, defeating the third placed side in the Qualifying and Preliminary finals.

Now though, they must defeat the side that has had the wood on them and the majority of the competition for the entire year.

The match, along with the Reserves and Drew Banfield Colts Grand Final will be available to view in full and purchase on DVD by visiting www.waafl.com.au the Monday following the game.

B GRADE	- RESERVE	DREW BAN	FIELD COLTS
-	ADIUM 12.20PM REMANTLE CBC		ADIUM 10.15AM V FREMANTLE CBC
VEMBLEY	FEMILIE CIC AMATEUR FOOTBALL CLUB		FEMALIA CUB
G B	G B	G B	G B
1 Bandy S	1 Tarquinio N	1 Whittleston D	1 Bilton S
2 Kirwan T	2 Griffiths J	2 Hansen M	2 Bowra J
3 Savietto A	3 Shugg B	3 O'Malley J	3 Brennan A
4 Carania L 5 Shardlow D	4 Athanassiou J 5 Ainsworth J	4 Itzstein T 5 Rendell D	4 Butler B 5 Cooper B
6 VonBergheimB	6 Hughes B	6 Barnsley M	6 Deeks M
7 Jefferies N	7 Edgar B	7 Cooper M	7 Douglas C
8 Allison C	8 Franklin J	8 Dewar C	8 Fienberg J
9 Osborn C	9 Boyell T	9 Brunner N	9 Ford B
10 Ham S	10 Naldrett C	10 Forsyth J	10 Gonnella L
11 Galantino C	11 May J	11 Millington S	11 Hart M
12 O'Leary B	12 Stammers M	12 Nicholls J	12 Hewitt B
13 Connell C	13 Cullen J	13 Bodycoat J	13 Hill J
14 Watkins C	14 Maisey L	14 Lofthouse B	14 Hughes O
15 O'Leary K	16 Ricci J	15 Musca N	15 James B
16 Smith L	17 Meadowcroft R	16 Hyde L	16 Killian C
17 Burns-Wallace D	18 Odowd W	17 letto A	17 MacKenzie-Rae H
18 Forsyth S	19 Tolman M	18 Bowman M	18 McDonald J
19 Toohey C	20 Bleakley B	19 letto A	19 Meadowcroft B
20 Munro B	21 Wake J	20 Watkins R	20 Mitchell B
21 Tedeschi R	22 Wardle M	21 Clarkson L	21 Munro J
22 Pendelbury B	23 John D	22 Mearns B	22 Naylor J
	24 Roberts T	23 Cransberg D	23 Read A
	25 Butchart B 26 Vidovich N	24 Everett D	24 Reen M
	27 Stewart B	25 Piper S 26 Taylor C	25 Rogers J 26 Sebalja K
		27 Lorimer J	27 Smith A
		28 Hawkins M	28 Smith M
		29 Grant C	
		30 Wood R	
COACH	COACH	COACH	COACH
David Connell	Adrian Rapanaro	Robert Bender	Tristian Cromarty
1/4 TIME 1/2 TIME	3/4 TIME FINAL	1/4 TIME 1/2 TIME	3/4 TIME FINAL
UMPIRES		UMPIRES	
F: A Zappavigna, S Rafferty		F: Y Street, B McPheat	
B: Z Crisa, Z Rhodes		B: J Knowles, J Haywood	
G: B Rac, J Novak		G: T Banthit, A Lerino	

CLAREMONT OVAL 2.30PM BULLCREEK LEEMING V HIGH WYCOMBE G В G B Edwards G 1 Ryan R 1 2 Leed A 2 Wolfenden B 4 Gibbons C 3 Lucas N 5 Liew T 4 Sermon B 6 Gannaway M 5 Jansen R 7 Sanders D 6 Rowlands R 8 Humble D 7 Weston M 9 Boyes C 8 Johnson T 9 Della-Vedova K 10 Turner M 11 Walters J 10 Rudd A 12 Killgour R 11 Rudd H 13 Robinson J 12 Hynam A 14 Maior P 13 Taylor G 15 Macdougall F 14 Williams C 15 Mullane S 16 Dale T 17 Spencer S 16 Shaw A 18 Cocks R 17 Johnson M 19 Kellv L 18 Bozanich 7 19 Miller T 20 Sudjovic T 21 Doyle M 20 Howard Ad 22 Pansini D 21 Dessauvagie J 23 Johnson K 22 Boddy C 24 Henderson D 23 Kirkup J 25 Roberts A 24 Barnes P 25 Carruthers D 25 Brinkworth J 26 Nicholson J 26 Mclaughlin G 27 MaguireS 27 Long S 28 Miller T 28 Worsley C COACH COACH Shane Thompson Mark Doyle 1/4 TIME 1/2 TIME **3/4 TIME** FINAL UMPIRES F: I Salt, L Baker, A Treeby B: S Hadlow, J Mazza, B Wilson G: J Norman, G Eastwood

With both sides finishing the home and away season in first and second place, Bullcreek Leeming and High Wycombe will fittingly battle it out in today's C1 Grand Final.

The two sides have been neck and neck at the top of the ladder throughout the home and away season, splitting results in their two encounters in Rounds 7 and 16.

Bullcreek Leeming easily accounted for High Wycombe by 75-points in their round 7 clash, but the Bulldogs bounced back to defeat Bullcreek by 12-points at Bullcreek when the sides met in round 16.

Daniel Henderson from Bullcreek Leeming picked up the three votes in their first encounter, while former Swan Districts player Brett Wolfenden collected the three in the second game.

The three votes in Round 16 was one of six games the former Swan polled top votes in to secure the C1 WAAFL Fairest and Best award last Monday night.

The Round 16 win also brought High Wycombe level on points and just percentage behind Bullcreek at the top of the ladder, paving the way for yet another encounter in the second semi final.

After finishing top of the ladder and earning a week off in the first week of the finals, Bullcreek Leeming proved too strong in the Grand Final qualifier, earning their place in the biggest game of the year and a subsequent B Grade berth next season.

High Wycombe had to earn their spot in the Grand Final the hard way, playing the extra two games and defeating third-placed Melville in the Preliminary final to advance through.

Now, in the final match of the year, they have a chance to upset the Bullcreek Leeming party and even the ledger at two all.

This match, along with the Reserves and Ian Dargie Colts will be available for to watch and purchase by visiting www.waafl.com.au the week following the game.

C1 - RESERVE

BULLCREEK LEEN							E	
		*			MELVILI	E RAM	s	
		G	В				G	В
1	Macguire S			1	Ging O			
2	Munsie N			2	Ricetti D			
4	Gibbons B			3	Pietroniro	D C		
5	Gibbons C			4	Buller J		<u> </u>	
6	Crocker A			5	Stephens			
7	Sanders D			6	Beenham	Ν		
8	Lucy C			7	Ryan M			
9	Petkovich P			8	Bridges V			
10	Lamont J			9	Gardner J			
11	Carruthers D	<u> </u>			Gardner I	-	-	
12	Bubrzycki J				Austin M		-	
13	Carrick S				Ryall S	,		
15	Barrett M				Murphy k			
16 17	Benson T				Stanley S Fulton S			
17 18	Wildy B Richter P				Gaerth R			
18 19	Hocek M				Kernagha	N.4		
19 20	Nicholson J				Corragan			
20	Staite P				Stedman			
22	Miller R				Scott D	5		
23	Hallam K				Matera K			
24	Spencer J				Gilbert C			
25	Lewis C				Bathurst	s		
26	Riely S				Smythe D			
27	Lloyd J				White D			
28	, McCorkhill L			26	Sciascia J			
29	Lee C			27	Silke B			
30	John P			28	Green Z			
				29	Reed A			
				30	McSweer	ney S		
	ACH Jl Petkovich				ACH ark Parnell			
1/-	4 TIME 1/2	TIŅ	1E_	3/	4 TIME	FIN	IAL	_
U	VIPIRES							_
	A Cox, C Burns							
	Sharp, C O'Neil G Weatherhead,	T Co	oulta	as				

IAN DARGIE COLTS

CLAREMONT OVAL 10.15AM BULLCREEK LEEMING V WANNEROO GB G В 1 Loveland J 1 Webber A 2 Howe T 2 Godridge J 4 Turner B 3 Ostle J 5 Cox D 4 Butters A 6 Kenney S 5 Bomford D 7 Cox R 6 Tucker A 8 Stirrat T 7 Nind C 9 Dean J 8 Slodecki H 10 Lester-Smith D 9 Hall R 11 Lamont J 10 Bonomelli J 12 Brotherson M 11 Marsiglia S 13 Burford D 12 O'Day M 14 Pearson M 13 Clausen D 15 Farrar D 14 Ellis B 16 Edwards S 15 Sule A 17 Clark A 16 Waites M 18 Wilson I 17 Acres D 19 Meads A 18 Genovese D 20 Calton J 19 Sheppard J 21 Stewart Z 20 Palmer C 22 Noyens J 21 Nolan K 23 Marlow L 22 Nesbitt N 24 Kenny H 23 Finchett J 25 Smith J 24 Russell A 26 Hamilton E 25 Burnett M Loveland Z COACH COACH Gareth Ambridge **Charlie Holmes** 1/4 TIME 1/2 TIME 3/4 TIME FINAL UMPIRES F: A Tilley, S Williams B: B Chamberlain, L Liaros G: C Morrow, J Nelson

C2							
BROWNES STADIUM 2.30PM							
GOSNELLS	V LYN	WOOD FERNDA	LE				
Connells -		A	2				
 Stauborg D Atwell C Taylor D Spano P White J Gibson L White A Wright D Smith J Watterston C Green C Kendall L Taylor K Brooks M Davies M Davies M Mellowship J Luckens B Davies R Staines C Thurkle J Goodhew W Watkins B Smith D Handgraaf M Wise D Chapman L Griffiths I 	G B	 Putland L Carr H Woo A Holland S Pescod A Meyer D Fitzpatrick C Johnson B Bandy D Cunningham D Drew M Wainwright P Marwick S Davis L Taylor D Adshead C Webster J Shaw A Allir D Okley P Stewart K 	G				
COACH Gary Carruthers		COACH Sean Ritchie					
1/4 TIME 1/2	TIME	3/4 TIME FI	NAL				
UMPIRES	D. T	or					
F: M Gilday, B Nairn B: A Hudson-Hope, G: R Cox, C Farano							

The C2 Grand Final pits former Sunday Football League side Gosnells against a team that barely avoided relegation to C3 last season, Lynwood Ferndale.

Gosnells joined the WA Amateur Football League in 2009 in the C Black division, making an immediate impact and winning the C Black Premiership in their inaugural year in the competition.

The following year proved tough for the former Sunday Football League club however, winning only three games for the season in B Grade and they were relegated back to C1 competition.

The next season Gosnells again failed to find the form that saw them claim the 2009 flag, recording only the one win for 2011 and again being relegated, this time to C2.

However, like all quality teams, Gosnells has rebounded strongly this season to finish on top of the ladder on 15 wins.

Their opponents too have had an impressive year after struggling in 2011.

Lynwood Ferndale finished just one place above relegation from C2 at the end of last season, but have rebounded strongly to now be just one win away from a Premiership.

Amongst their 13 wins for the season was a 29point victory over their Grand Final opponents in Round 6, proving they are more than capable of beating anyone on their day.

They will need to be at their best however, as Gosnells late season form saw them win eight matches in a row, including their round 16 return match against Lynwood Ferndale, to storm to the minor premiership.

1 Gould A 1 Brearley D 2 Deluca D 2 McMahon A 3 Gallagher W 3 Roberts J 4 4 Hamblin A 4 Cirillo A 5 5 Hibbit-Murray T 5 Spade B 6 6 Hopewell M 6 Ducas A 7 7 Ainsworth B 7 Steer S 6 8 Lennon P 8 Macmillan R 9 Gucanus A 7 9 Millsteed T 9 Collins A 10 Stuton J 8 Joiner R 11 Newing S 11 Friend S 12 Langdon G 10 Resuggan J 13 Reid N 13 Hartis R 13 Stone J 13 Stone J 13 Reid N 13 Hartis R 14 Dizensus A 12 Hange A 14 Bayais B 16 Malard K 13 Stone J 13 Staden A 15 Grodon C 20 Mulder R 12 10	C2 - I	RESERVE		LAURIE	KE		ΓS
Image: Second							,
1 Gould A 1 Brearley D 2 Deluca D 2 McMahon A 3 Gallagher W 3 Roberts J 4 Hamblin A 4 Cirillo A 5 Hibbitt-Murray T 5 Spadek B 6 Hopewell M 6 Ducas A 7 Ainsworth B 7 Steer S 8 Lennon P 8 Macmillan R 9 Millsteed T 9 Collins A 10 White P 10 Roberts B 11 Newing S 11 Fried J 11 Newing S 11 Fried J 11 Newing S 11 Fried S 12 Affact G 13 Hill M 13 Naider A 14 Dreenwell J 12 Langdon G 10 Resuggan J 13 Hail M 13 Harris J 14 Byrene N 14 Dramond S 15 15 Coles R 16 Mallard K 19 17	GOSNELLS					SWAN VALLEY	
Jono Lawes Clinton Letizia Darren Young David Stephens 1/4 TIME 1/2 TIME 3/4 TIME FINAL 1/4 TIME 1/2 TIME 3/4 TIME FINAL UMPIRES Image: Stephens Image: Stephens Image: Stephens Image: Stephens Image: Stephens F: R Adams, R Fuentes F: C Snadden F: C Snadden F: C Snadden	1Gould A2Deluca D3Gallagher W4Hamblin A5Hibbitt-MurrayT6Hopewell M7Ainsworth B8Lennon P9Millsteed T10White P11Newing S12Hansen T13Reid N14Byrne N15Carberry S16Fitzgerald D17Gallagher L18Hugo S19Pope B20Gordon C21Lunt D22McWilliam J23Hilbers J24Preedy J25Narkle J	1Brearley D2McMahon A3Roberts J4Cirillo A5Spadek B6Ducas A7Steer S8Macmillan R9Collins A10Roberts B11Friend S12Afflect G13Harris R14Drummond S15Coles R16Mallard K17Hicks K18Letizia C19Slater B20Mulder R21Jones J22Ugle F23Smith W25Friend A24Thompson P	G B 	 3 Whisson A 4 Betts T 5 Pilbeam J 6 Daehn T 7 Drummond B 9 Lucanus A 10 Sutton J 11 Finlay B 12 Langdon G 13 Hill M 14 DziADowicz A 15 Stone J 16 Nallus C 17 Little T 18 Davis B 19 Jones J 20 Woodhouse S 21 Friend S 22 Magee J 	G B	 2 Brooks M 3 Copley T 4 Lee P 5 Brearley J 6 Fried J 7 Jeffries B 8 Joiner R 9 Greenwell J 10 Resuggan J 11 Roberts K 12 Harris J 13 Snadden A 14 Dyson B 15 Paulin S 16 Mabbs R 17 Hamsworth R 18 Jones B 19 Shambrook E 20 Edwards A 21 Martin T 22 Shepherd S 23 Walters J 24 McDonald O 	
UMPIRES UMPIRES F: R Adams, R Fuentes F: C Snadden	Jono Lawes	Clinton Letizia		Darren Young	TIME	David Stephens	NAI
F: R Adams, R Fuentes F: C Snadden			NAL	-1/4 THVIE 1/2	TIVIE	5/4 THVIE FI	NAL
F: R Adams, R Fuentes F: C Snadden							
G: R Breen, S Young G: K Kendrick, T Sideris	B: S Lewis, J Watson			B: M Voorn, B Bosw			

	C3							
				2.30PM E V SNES	SA			
	\ /	,			ESA S			
1 Thomason D	G	В	1	Farina A		G	В	
2 Spry D			2	Green G				
3 McGovern J			3	Clemons 1	г			
4 Coe T			4	Edmunds				
5 McCutcheon D			5	Gielingh J				
6 Jones Rhys			6	Evans R				
7 Jones Rhett			7	King T				
8 Taylor J			8	O'connor	С			
9 Duffy S			9	Wallace T				
10 Sillis J			10	Bull D				
11 Barter A			11	Parker J				
12 McIlvenny C			12	Galea J				
13 Duffy J			-	Salter B				
14 Jones Robert				Millsteed	С			
15 Brown A				Colace M				
16 Caulfield C				Burgoyne	Н			
17 Sands J				Kelly C				
18 Nelson J			-	Cassisi A				
19 Zelesko J			-	Holland S Harris B				
20 Waight A				Wallis D				
21 Royer Z 22 Nelson C				Mccullogi	D			
23 Thatcher J				Nurzenski				
24 Burns J			-	Gowland				
25 Rochford D				Chalon A				
27 Ottoway A			-	Williams (D			
30 Tafua T					-			
36 Hickling A								
37 Floyd D								
50 Courcha A								
СОАСН				ОАСН				
Steve Jones				itonio Cass	sisi			
1/4 TIME 1/2	TIM	IE	3/	4 TIME	FIN	IAL		
UMPIRES		_			·			
F: S Davis, J O'Malle	y, C	Gar	dne	r				
B: P Boland, J Cook	., -							
G: R Clarke, M Bonir	ni							

The C3 Grand Final see's minor premiers Canning Vale take on the team who finished the home and away season in third place, SNESA.

Canning Vale have taken all before them in 2012 to finish top of the ladder with 17 wins and just the one loss. Their dominance is further highlighted when looking at their percentage of 291 – conceding just over 800 points for the season and kicking 2,446, nearly a 1,000 more than their closest rival.

The minor premiership is the second in a row for the Cougars after they finished top of the ladder in C4 last season before going on to defeat Ellenbrook in the Grand Final.

SNESA too have had a successful season, finishing third on the ladder on 13 wins and five losses, four places higher than last year.

While they may not have had the same amount of wins as Canning Vale, they have recorded some impressive results, most notably last weekends' Preliminary Final upset over Ellenbrook.

Having finished in second place Ellenbrook looked certain to win their way into a 2011 C4 Grand Final rematch against Canning Vale. The rematch looked even more likely when they defeated SNESA by 13-points in the Qualifying final, but after losing to Canning Vale in the Second Semi Final they had to play SNESA again in the Preliminary Final.

Having defeated SNESA in two out of the past three encounters, Ellenbrook went into the game as favourites but a determined SNESA fought their way into a Grand Final with a 23point win.

SNESA will need a similar effort if they are to upset the Minor Premiers having lost to them both times throughout the year.

In Round 3 it was Canning Vale by 85-points and again it was Canning Vale in Round 12, this time by 57 points.

To win, SNESA will need to quell the influence of WAAFL C3 Fairest and Best winner Daniel Spry, who took home his second association Fairest and Best award in two years on Monday night.

C3 - RESERVE

MILLS PARK 12.20PM SNESA V ELLENBROOK SNESA **ELLENBROO** G В G B 1 Williams D 1 Hamilton D 2 Baptist J 2 Burgess K 3 Scott H 3 Innes R 4 Tufilli C 4 Robertson A 5 Brunner A 5 Hawrhorn J 7 Barr N 6 Colkers B 7 Butler C 8 Hicks K 8 Mortimer A 9 Wagland B 9 Whalan D 10 Tuckwell J 10 Tyson K 11 Bishop C 11 Kelly K 12 Withers S 12 Pizzali M 13 Glanville S 13 Cornwall J 14 Rutherford J 14 Salmon C 15 Porter C 15 Mitsopoulos K 16 Cassidy S 16 Rigg B 17 Anderson B 17 Cullen N 19 Mckenna B 18 Jarvis G 20 Hurlev L 19 Ginbey C 21 Maiden W 20 Mccullough R 22 Dann M 21 Chalan A 23 Burgess T 22 Danilo K 24 Best M 23 Panizza A 27 Jauncey M 24 Brock S 29 Casey P 25 Ben M 30 Cappa P 32 White C COACH COACH Matthew Brown Steve Burgess 1/4 TIME 1/2 TIME FINAL 3/4 TIME UMPIRES F: I Clarke, L Dunk B: C Currin, S Burke G: A Payne, J Lee

WEST COAST EAGLES COLTS

MILLS PARK 10.15AM BALLAJURA V CARLISLE						
X						
Barnett K Bayliss M Bolin C Breen B Bunter A Carruthers B Christo C Cucciarello A Cutler J Dobson J Doolan J Dougan B Farac D Gardner J Gilddon J Guiffre B Hockaday B Kalimeris T Kane J Linthorne D Martinz C McKibbin H Oates S Richardson M Schmidt D Stanton L Stephens D Toia R Winzer C	G	B	G B 1 Phillis D 2 Woodcock C 3 Mahlepala D 4 Kassem M 5 Scudds K 6 Holt J 7 Parry J 8 Busher J 9 Bakker B 10 Bresland A 11 Elliott R 12 Dolin N 13 Hammond M 14 Beech L 15 Bovell J 16 Walley R 17 Routledge N 18 Hart D 20 Melvin A 21 Griffin N 22 Sandy J 23 Spina M 24 Moreno A 25 Giles C			
not supplied by club COACH Neil Harvey			COACH Bryn Bennings			
1/4 TIME 1/2	TIN	1E	3/4 TIME FINAL			
UMPIRES						
F: C Dee, J regan B: S Karpathakis, V (G: D Morgan, L Perv		lan				

	(С	4		
			SERVE 2.30PM		
NOLLAI	VIAI				
 Bodney C Pickett A Alone G McPhee S McIntosh N Walley W Cullen M Garlett A Ryder J Garlett A May G Garlett S Horner M Alitovski B Dewar S Garlett A McIntosh R Woodley C Baley D Boundry S Pickett T 	G	B	 Smithies S Domanski B Donaldson P Purser J O'Reilly C Herbert A Warrener J Turner K Hart D Cottone K Gulland B Monteleone A Gardner P Agostino F Alexander J Cottone R Bostleman M Cottone M Sonovic B Marevic A 	G	
COACH Kevin Taylor			COACH Les Vizzari		
1/4 TIME 1/2	TIME	Ξ	3/4 TIME FIN	AL	
UMPIRES	h. 0.1				
F: D Streeton, J Smit B: S Roth, R McDona G: D Deering, G Bree	ald	Nil	kins		

After 18 weeks of the home and away season completed, the two top sides in the C4 competition will meet in todays' Grand Final.

Remarkably, Noranda have come from finishing second bottom on just four wins in 2011 to storm to this years' minor premiership with an almost perfect season of 17 wins.

Their only loss of the home and away season came at the hands of Osborne Park in Round 3, but their 15 game winning streak came to an end when they met Nollamara in the second Semi Final on September 1.

Despite having beaten Nollamara both times the two teams played throughout the year, Nollamara put on a stirring performance to upset the Minor Premiers by 46-points to book their place in the Grand Final.

Now, after defeating Osborne Park in the Preliminary Final, Noranda have earned their shot at redemption against the team which almost cost them their premiership dream. Both sides are littered with talented players with two of the top five vote getters playing in

Noranda's Frank Agostino finished in second place on 27 votes, just two behind the winner, while Nollamara's Ray McIntosh finished in fifth place on 16 votes.


either side.

Kristufer Turner from Noranda got the three votes in their Round 2 encounter, while Nollamara's Courtney Bodney got the 2 and Noranda's Chad O'Reilly the one.


Nollamara's Trevor Pickett got the three votes in the return match, while Noranda's Michael Bostleman and Adrian Monteleone picked up the two and one respectively.

With both sides already guaranteed to be in C3 next season, all that remains is to see if Noranda can rectify the mistakes they made in the second Semi Final or if Nollamara will once again cause an upset and finish the season as Premiers.

C4 -	-	RE	SERVE		
	V B		ERVE 12.20PM	G	>
 Mippy L Powell R Tippet L Singer C Hopkins L Briggs J Grose M Grose R Harris F Cagney J Metselaars A Leigh R La Fontaine C Laing J Hoogewerf B Matsaglia B Smith T Ferrero L Griffith J Pallister S Enkuzis T Nici S 	G	B	 Beermier C Ryan J Quackenbush P Greige E Hocek D Gibson J Snell M Riley B Saltmarsh J Vance B Genoni D Putland J Vale G Maratos A Martin R Jardine B Hallam R Bastin G Worley B Vu S Britten M Lamont M Ball J Hubbard N 	G	B
COACH Jim Hardinge			COACH Michael Lamont		
1/4 TIME 1/2	TIN	1E	3/4 TIME FIN	AL	
UMPIRES					
F: M Campbell, K Pir B: J Philippe, S Fitzge G: R Siudak, J Omod	eral				



D1 FORSTER PARK 2.30PM TRINITY AQUINAS V NORTH FREMANTLE Trinity Aquinas GB GB Abbott J 1 Rees A 2 Vukovich S Adringa-Bate J Bastow M 3 Riseley J Bean S 4 Thomas O 5 Pescud J Burger M Caddy D 6 Porter L 7 Grace W Dixon T Della Bosca J 8 Remaj B Ebbs N 9 Kiely S 11 Hall C Edwards A Faraone R 13 Schibli T Fleav B 14 Rees J 15 Farrell P Foley J Franich S 17 Farrell B Gardner I 18 Riseley J Haines C 19 Turco J House J 22 Medenis D Hull E 23 Minervini M 25 Miguel L Joseph R Liddlelow B 26 Korbl A McLean M Moore B Murphy A Pirie J Pover M Redenbach G Rintoul P Steele N Taylor M Zucconi Z Jumper numbers not supplied by club COACH COACH Andrew Dawe Victor Riseley **1/4 TIME** 1/2 TIME **3/4 TIME** FINAL UMPIRES F: J Hodge, G Regan B: D Beard, L Swerlowycz



G: B Anthony, S Spini

D1 - RESERVE

FORSTER PARK 12.20PM UNIVERSITY V MOUNT LAWLEY 14001 our club our Howe GB G В 1 Ball B 1 Slattery T 2 Prendiville P 2 Moore B 3 Sheard D 3 Robinson J 4 Boccamazzo J 4 Eames L 5 Howie D 5 Dood P 6 Baker J 6 Simpson J 7 Palmos L 7 Morrison J 8 Johnston O 8 Young W 9 Owenell D 9 Atkinson S 10 Humphrey O 10 Otway W 13 McCarthy T 11 Murace A 14 Franklyn M 12 Nicholas M 15 Inglis J 13 Wainright T 16 Donisi T 14 Kimber P 18 Hudson F 15 Bruins S 19 McGinity P 16 Beros D 20 Erbe J 17 Rocchi B 21 Fitch L 18 Copeland K 22 Doyle J 19 Tymensen T 23 Stralow D 20 Marevic S 21 Cato D 22 Hopkins D 23 Kingma T 24 Dood C 25 Crook S COACH COACH Anthony Unmack Scott Crook **1/4 TIME 1/2 TIME** 3/4 TIME FINAL UMPIRES F: M Edinger, C Hart B: K Bhatt, T Palmer G: W Riekie, G Morgan

BRETT JONES COLTS

DNLII	1	וכ		13	
FORST	ΓER	PA	RK 10.15AM		
TRINITY AQUIN	IAS	5 V	NORTH FREMA	ANTL	E.
				4	
		Sad	1		
Trinity			S Killin		
Aquinas			Start Land		
AMARTICE POTTALL CLUB	G	В		G	В
Baker C	6	Р	7 Rodgers C		D
Bucknall N			7 Rodgers C 27 Nuns J		
Butcher C			28 Sayce D		
Case W			29 Warren J		
Driscoll L			30 D'Ascanto J		
Fetherstonahaugh S			31 Chesson J		
Gazarelli J			32 Massara A		
Hill T			33 Mooney K		
Hink J			34 Stone B		
Jourdain O			35 Ranieri M		
Kelleway N			37 O'Neill S		
Levitzke G			38 Perich A		
Marsh R			40 Gavranic M		
Mettam H			41 Hamilton E		
Morgan-Hobbs A			42 Delaland B		
Mondy L			43 Delaland J		
Morrell T			44 Beros D		
O'dea B			45 Patat J		
Panizza S			46 Mott S		
Power J			48 Mirco J		
Roberts J			49 Marevich J		
Salamone L			50 Zito M		
Steffanoni L			55 Cicanese J		
Taylor L			57 Amaranti Z		
Vining M	L	I			
Jumper numbers					
not supplied by club					
COACH			COACH		
AlexPaljetak&MattC			James Matkovich		
1/4 TIME 1/2					
1/4 IIVIE 1/2	TIN	1E	3/4 TIME F	INAL	
	TI№	1E	3/4 TIME F	INAL	
	TI№	1E	3/4 TIME F	INAL	
UMPIRES	TI№	1E	3/4 TIME F	INAL	
UMPIRES	_	_		INAL	
	'Cor aufn	nor		INAL	

		D	2		
			GROUNDS 2.30P	Μ	
WEARBLEY	L		Socifociougi andre total cub	ð	
 Oliver T Warburton T James J Hardwick A Whyborn B White B Stewart G Saraceni L Costa S Eddison C Wood Z Ellard B Lawrence S Moore C Loughnan D Mills B Thompson L Barnett R Vlahov G Xooys S Mastan J Wilton M 		B	 Hales G Boschman B Lipple L Goddard H Isles J Kimber L Lyn J Peake D Hammersley R Salter A Molloy J Smith R Russell S Robinson D McAllum J Kiks G Maloney T Webb J Williams J Browne A Dingle L SWhite C Mark H 		B
СОАСН			25 Sheridan M 26 Lummis G 27 Armitage L 28 Browne J COACH		
Chris Shineand			Jason Wilson		
1/4 TIME 1/2	TIM	E	3/4 TIME FIN	AL	
UMPIRES					
F: A Cole, T Howard B: A Shanthi, P Albe G: K Gill, P Whetsto	rtani	i			

D2 - RESERVE

WANNEROO SHOWGROUNDS 12.20PM										
FREMANTLE CBC V WESLEY CURTIN										
	K									
	G B		G B							
1Bolton G2Jason Vowles3Christiansen M4Fletcher M5Ryan M6Fraser L7Lively T8Brown S9Scott D10Polain L11Baumann C12Lomax L13Cromarty T14Towes B15Laan D16Parker A17Moura F18Halbert N19Cabot M20Azzollini M21Roberts T22Hinchliffe D23Regan J24Bryden G25Campbell T26Kimmel T27Rapanaro D41Preston L		 2 Sayer T 3 Prendergast N 4 Diamond D 5 Phillips A 6 Mabarrack J 7 Collings P 10 Just S 11 Cameron P 13 Fagan J 14 Sandford M 15 Dunsire J 16 Hill J 17 Spurling A 18 McGuckin S 19 O'Loughlin D 20 Hobbs J 21 Visser N 22 Walker C 23 Atwell H 24 Tomini A 25 Metcalf G 26 Smith A 								
COACH Ryan Hinchliffe		COACH Daniel Drew								
1/4 TIME 1/2 T	IME	3/4 TIME FIN	JAL							
UMPIRES										
F: L Retallack, T McPhee B: J Dick, D Parslow										
G: K Gill, P Whetston	e									

Elastoplast

Sport Contraction

Prevention is better than cure so protect yourself against injury with the Elastoplast Sport range of sports medicine products. Exclusively used by The Australian Institute of Sport and many other elite sports clubs across Australia and New Zealand.

- Rigid Strapping Tapes
- Mouthguards
- Elastic Adhesive Bandages
- Hot/Cold Packs

For all your Sports Medicine needs. Available from pharmacy, sports medicine wholesalers and supermarkets.



www.elastoplastsport.com

Customer Service: 1800 269 933 toll free



- 01

Sport

Elastoplast

Supporting your Passion

Always read the label. Use only as directed. If symptoms persist see your healthcare practitioner. 🕲 = Reg. tm. Beiersdorf AG

E3

GIL FRASER OVAL 12.20PM NORANDA V QUINNS DISTRICTS





	VAS		CHTY BUT							
 Ransfield Nichols B Cooper B Smith C Black D Benson S King N Spadek C Martin D Warrener McGee M Lamers S Callander King J Smith R Linthorne Burns R Trusso M Sinclair A Moyke J Shropshal 	B	B	3 4 5 6 7 8 9 10 11 12 13 14 15 16 17 18 19 20 21 22 23 26 27	Morris C Gourdis J Keane A Pack S Salisbury James A Bayakly C Evans W Jerman L Doust S Valli C Attwood G Popham A Smith S Parry B Mcnally D Case S Winter S Abbott R Hickey M Wattie A Cream J Boyer B	L) G	G	B			
			Ch	ACH ris Kendric						
1/4 TIME	1/2 TIN	1E	3/	4 TIME	FIN	IAL				
UMPIRES										
F: L Saxon, S G B: R White, S	Csar									
G: B McDonald, S Sivanpathakvmar										



)val 2.30pm / Rossmoyne	=	
		R AL		
G 3 Wattleworth S 4 Fryer H 5 Rullo D 6 Pownall D 7 Rodney L 8 Ross T-H 9 Finlay D 10 Brasile P 11 Peters M 12 Malone A 13 Maddock M 14 Gordon C 15 Cid-Vandenesse K 16 Holland A 17 Peters M 18 Grey J 19 Lynch C 20 Wattleworth B 22 Ward A 23 Daly L 24 Musca J 25 Egan S	B	 Foster J Miller J Lynn T Hanrahan L Cornelius B Salzman K Newboult R Cabassi S Oostryck S Cass R U'chOng M Sounness L Claffey L Gordon J Goodgame P Rowboult A Bradshaw W Douglas R Chin G Goodgame B Newboult D Hulme T Styles J Newboult A Edwards O Goodgame J Cass D Newboult B Cass S 	G B	1 Pr 2 W 3 M 4 Hi 5 R 6 G 7 Fa 9 Hi 11 Li 12 M 13 Pr 14 Sto 16 Cl 21 Di 22 Ku 23 M 24 Di 25 Sto 26 M 27 Si 28 Sto 29 Sto 30 Le
COACH Martin Wattleworth		COACH Tim Dawson		COAC Micha
1/4 TIME 1/2 TIM	ИE	3/4 TIME	FINAL	1/4 T
UMPIRES				UMP
F: M Kennedy, R Zoch, B: D Rasaratnam, J Salt G: T Wrankmore, J Wra		ore		F: S Po B: G Be G: P Da

E2												
	GIL FR/ THORN				5.00P							
(LAN)				EAGLES								
4 Horn 5 Reyn 6 Guns 7 Fairlin 8 Syma 9 Highy 10 McKr 11 Lindh 12 Mess 13 Pryor 14 Steve 15 Johns 16 Chive 17 Lavel 18 Kell C 19 Blooc 20 Alexa 21 Drap 22 Kuhn 23 Marr 24 Davie 25 Steph 26 McKe 27 Sincla	e C ison D blow K olds R on R e B nns J vood P ill K ey P er N J ston T rs B I N d D nder B er D ert M ett A ss G enson B enson B enson W vyn T			3 4 5 6 7 9 11 12 13 15 16 17 18 19 20 21 22 23	Kelleher Apps M Permain Albert P Gerber C Tully G Sweet B Devellere Pitts-Hill Cheshire Clark C Kevan D Leaver T Bakranicl Davey J Finch B Boneharr Vickers M Libbis J Neilson S Whitehol	S ez A B T h D n J A	G	B				
COACH Michael H	layden				ACH wart Neil	lson						
1/4 TIM	E 1/2	TIⅣ	1E	3/4	4 TIME	FIN	NAL					
UMPIRES F: S Powell, S Graffi B: G Bertram, R Bertram												
	es. R Ponta											

2012 Senior ladders @ Round 18

A GRADE

A GRADE										
TEAM	Ρ	W	L .	D	В	FF	For	Agst	%	PTS
Trinity Aquinas	18	15	3	0	0	0	1480	1045	142	60
University	18	14	4	0	0	0	1520	1141	133	56
Collegians	18	12	6	0	0	0	1406	1182	119	48
North Beach	18	10	8	0	0	0	1405	1255	112	40
Whitford	18	10	8	0	0	0	1200	1143	105	40
Mt Lawley	18	8	10	0	0	0	1333	1242	107	32
Maddington	18	8	10	0	0	0	1236	1462	85	32
Swan Athletic	18	6	12	0	0	0	1259	1362	92	24
North Fremantle	18	6	12	0	0	0	1159	1282	90	24
Hamersley Carine	18	1	17	0	0	0	852	1736	49	4
A RESERVE										
TEAM	Р	w	L	D	в	FF	For	Agst	%	PTS
North Beach	18	18	L 0	0	0	0	1568	Agst 574	273	72
	18	15	3	0	0	0	1508	764	2/3	72 60
Trinity Aquinas			3 7							60 44
North Fremantle	18	11		0 <	0	0	1150	954	121	44 44
Collegians	18	11	7	- T.	0	0	1120	951	118	
Mt Lawley	18	10	8	0	0	0	1181	1002	118	40
Hamersley Carine	18	8	9	1	0	0	1130	1088	104	34
Whitford	18	6	11	1	0	0	1010	1137	89	26
University	18	5	13	0	0	0	929	1136	82	20
Swan Athletic	18	5	13	0	0	0	877	1337	66	20
Maddington	18	0	18	0	0	0	474	2113	22	0
B GRADE										
TEAM	Ρ	W	L .	D	В	FF	For	Agst	%	PTS
Wesley Curtin	18	16	2	0	0	0	1736	929	187	64
Fremantle C.B.C	18	13	5	0	0	0	1705	1072	159	52
Kalamunda	18	13	5	0	0	0	1648	1086	152	52
Wembley	18	12	6	0	0	0	1559	1133	138	48
Scarborough	18	11	7	0	0	0	1535	1255	122	44
Kelmscott	18	7	11	0	0	0	1302	1371	95	28
West Coast Cowan	18	7	11	0	0	0	1163	1428	81	28
Stirling	18	6	12	0	0	0	1147	1529	75	24
Willetton	18	5	13	0	0	0	1266	1615	78	20
Kingsley	18	0	18	0	0	0	764	2407	32	0
B RESERVE	~						-		~ 7	DTC
TEAM	P	W 17	L 1	D	B	FF	For	Agst	%	PTS
Wembley	18	17	1	0	0	0	1351	717 760	188	68
Kalamunda	18			_			1529		201	58
Fremantle C.B.C	18	11	7	0	0	0	1415	829	171	44
Wesley Curtin	18	11	7	0	0	0	1324	882	150	44
Kingsley	18	11	7	0	0	0	1453	994	146	44
Scarborough	18	9	9	0	0	0	1120	925	121	36
West Coast Cowan	18	8	9	1	0	0	1154	1157	100	34
Willetton	18	6	12	0	0	0	1133	1257	90	24
Kelmscott	18	1	17	0	0	0	592	2017	29	4
Stirling	18	1	17	0	0	0	393	1926	20	4
C1										
TEAM	Р	W	L -	D	В	FF	For	Agst	%	PTS
Bullcreek Leeming	18	15	3	0	0	0	2046	1078	190	60
High Wycombe	18	15	3	0	0	0	1956	1197	163	60
Melville	18	14	4	0	0	0	1558	1379	113	56
Ocean Ridge	18	11	6	1	0	0	1435	1168	123	46
Wanneroo	18	11	7	0	0	0	1637	1227	133	44
Kingsway	18	8	10	0	0	0	1470	1692	87	32
Coolbinia West Perth		5	12	1	0	0	1446	1626	89	22
Thornlie	18	4	13	1	0	0	1057	1757	60	18
Warnbro	18	3	15	0	0	0	1142	1828	62	12
Mosman Park	18	2	15	1	0	0	1117	1912	58	10

C1 RESERVE

C1 RESERVE										
TEAM	Р	W	L I	D	В	FF	For	Agst	%	PTS
Melville	18	16	2	0	0	0	1733	855	203	64
Bullcreek Leeming	18	15	3	0	0	0	1761	637	276	60
Ocean Ridge	18	13	5	0	0	0	1407	762	185	52
Kingsway	18	12	6	0	0	0	1421	883	161	48
Wanneroo	18	11	6	1	0	0	1357	1084	125	46
High Wycombe	18	7	11	0	0	0	1101	1161	95	28
Coolbinia West Perth		6	12	0	0	0	957	1434	67	24
Warnbro	18	5	13	0	0	0	947	1508	63	20
Thonrlie	18	3	14	1	0	0	714	1664	43	14
		0			0					
Mosman Park	18	0	16	2	0	0	552	1962	28	4
C2										
TEAM	Р	w	L	D	В	FF	For	Agst	%	PTS
Gosnells	18	15	3	0	0	0	2127	1234	172	60
Canning VPSP	18	14	4	0	0	0	1785	1167	153	56
Lynwood Ferndale	18	13	4	1	0	0	2041	1269	161	54
Bassendean	18	12	4	2	0	0	2041	1203	164	52
		9	4 8	2						38
Kenwick	18				0	0	1848	1348	137	
Quinns District	18	9	9	0	0	0	1623	1487	109	36
Swan Valley	18	7	11	0	0	0	1645	1753	94	28
Manning	18	6	12	0	0	0	1385	1655	84	24
Belmont Districts	18	2	16	0	0	0	650	2738	24	8
Cockburn Lakes	18	1	17	0	0	0	950	2183	44	4
C2 RESERVE										
	Р						F	A	0/	DTC
TEAM		W	L	D	B	FF	For	Agst	%	PTS
Gosnells	18	16	2	0	0	0	1785	680	262	64
Bassendean	18	15	3	0	0	0	1535	748	205	60
Kenwick	18	13	4	1	0	0	1621	1022	159	54
Quinns District	18	12	6	0	0	0	1587	900	176	48
Swan Valley	18	11	7	0	0	0	1548	934	166	44
Canning VPSP	18	8	9	1	0	0	1215	1215	100	34
Lynwood Ferndale	18	7	11	0	0	0	1284	1107	116	28
Cockburn Lakes	18	4	14	0	0	0	873	1349	65	16
Manning	18	3	15	0	0	0	663	1958	34	12
Belmont Districts	18	0	18	0	0	0	251	2449	10	0
C3										
TEAM	Р	W	L	D	В	FF	For	Agst	%	PTS
Canningvale	18	17	1	0	0	0	2446	839	292	68
Ellenbrook	18	15	3	0	0	0	1556	947	164	60
SNESA	18	13	5	0	0	0	1566	1106	142	52
Ballajura	18	11	6	1	0	0	1646	1374	120	46
Carlisle	18	11	7	0	0	0	1641	1272	129	44
Dianella Morley	18	7	10	1	0	0	1388	1465	95	30
Armadale	18	6	12	0	0	0	1452	1669	87	24
East Fremantle	18	4	13	1	0	0	1090	1898	57	18
Coolbellup	18	2	15	1	0	0	1037	2473	42	10
			16	0	0	0			57	
Brentwood Booragoor	110	2	10	0	0	0	1034	1813	57	8
C3 RESERVE										
TEAM	Р	W	L	D	В	FF	For	Agst	%	PTS
Ellenbrook	18	15	2	1	0	0	1532	547	280	62
Carlisle	18	14	4	0	0	0	1503	839	179	56
SNESA	18	14	4	0	0	0	1505	884	179	56
		14	4 5	0	0					
Canningvale	18					0	1666	934	178	52
Dianella Morley	18	8	9	1	0	0	1146	1130	101	34
Armadale	18	7	11	0	0	0	1033	1576	66	28
Ballajura	18	6	12	0	0	0	1192	1418	84	24
East Fremantle	18	6	12	0	0	0	1043	1347	77	24
Coolbellup	18	4	14	0	0	0	1083	1915	57	16
Prontwood Pooragoon	10	2	10	0	0	0	707	1001	27	0

Brentwood Booragoon 18 2 16 0 0 0 707 1894 37 8

C4										
TEAM	Р	W	L.	D	В	FF	For	Agst	%	PTS
Noranda	18	17	1	0	0	0	2568	868	296	68
Nollamara	18	13	5	0	0	0	2137	1213	176	52
Osborne Park	18	13	5	0	0	0	1883	1241	152	52
Beechboro	18	10	8	0	0	0	1683	1325	127	40
Southern River Jandakot	18 18	10 8	8 10	0 0	0 0	0 0	1696 1488	1510 1550	112 96	40 32
Cockburn Cobras	18	° 8	10	0	0	0	1686	1804	90 93	32
Roleystone	18	7	11	0	0	0	1552	1771	88	28
Bullcreek Leeming	18	4	14	0	0	0	1139	1775	64	16
Bayswater	18	0	18	0	0	0	433	3208	13	0
C4 RESERVE										
TEAM	Р	W	L	D	В	FF	For	Agst	%	PTS
Noranda	18	15	2	1	0	0	1835	533	344	62
Southern River	18	12	5	1	0	0	1560	919	170	50
Jandakot	18	11	6	1	0	0	1648	1001	165	46
Bullcreek Leeming	18	11	7	0	0	0	1612	931	173	44
Nollamara	18	10	7	1	0	0	1528	1199	127	42
Roleystone	18	9	9 1	0	0	0	1305	1351	97	36
Osborne Park 18 Beechboro	7 18	10 6	1 12	0 0	0 0	110 0	1040	1440 1575	77 66	30 24
Cockburn Cobras	18	5	12	1	0	0	1040	1375	78	24
Bayswater	18	1	17	0	0	0	345	2726	13	4
D1										
TEAM	Р	w	L	D	В	FF	For	Agst	%	PTS
Trinity Aquinas	18	18	0	0	0	0	1416	545	260	72
North Beach	18	15	3	0	0	0	1405	897	157	60 <
North Fremantle	18	13	5	0	0	0	1427	716	199	52
Whitford	18	9	9	0	0	0	1377	1043	132	36
University	18	9	9	0	0	0	1184	985	120	36
Hamersley Carine	18	3	15	0	0	0	764	1424	54	12
Mt Lawley	18	3	15	0	0	0	644	1634	39	12
Collegians	18	2	16	0	0	0	609	1582	38	8
D1 RESERVE				_	_		_			
TEAM	P	W	L 1	D 0	B 0	FF 0	For	Agst	%	PTS
University Mt Lawley	18 18	17 15	1 3	0	0	0	1554 1521	647 716	240 212	68 60
Trinity Aquinas	18	10	8	0	0	0	1253	940	133	40
North Fremantle	18	9	8	1	0	0	1053	1015	104	38
Collegians	18	9	9	0	0	0	924	971	95	36
Whitford	18	4	13	1	0	0	656	1410	47	18
North Beach	18	4	14	0	0	0	943	1142	83	16
Hamersley Carine	18	3	15	0	0	0	584	1647	35	12
D2										
TEAM	Ρ	W	L	D	В	FF	For	Agst	%	PTS
Wembley	18	17	1	0	0	0	1429	686	208	68
Scarborough	18	12	5	1	0	0	1245	833	149	50
Wesley Curtin	18	12	6	0	0	0	1264	915	138	48
Kalamunda	18	10	7	1	0	0	991	907	109	42
Fremantle C.B.C	18 18	9 6	9 12	0 0	0 0	0 0	1188 908	1047 1125	113 81	36 24
Kingsley Melville	18 18	6 4	12	0	0	0	908 902	1125	81 58	24 16
Swan Athletic	18	1	14	0	0	0	718	1569	46	4
	-0	-		0	U	Ũ		2000		•

D2 RESERVE

TEAM	Р	W	L	D	В	FF	For	Agst	%	PTS
Fremantle C.B.C	18	15	3	0	0	0	1487	648	229	60
Wesley Curtin	18	15	3	0	0	0	1420	749	190	60
Kingsley	18	13	5	0	0	0	1382	812	170	52
Wembley	18	8	10	0	0	0	963	1000	96	32
Scarborough	18	8	10	0	0	0	1132	1234	92	32
Kalamunda	18	6	12	0	0	0	886	1115	79	24
Melville	18	4	14	0	0	0	735	1643	45	16
Swan Athletic	18	3	15	0	0	0	683	1487	46	12
E1										
TEAM	Ρ	W	L)	D	В	FF	For	Agst	%	PTS
Swan View	18	15	3	0	0	0	2026	770	263	60
Rossmoyne	18	15	3	0	0	0	1537	874	176	60
Swan Districts	18	13	5	0	0	0	1780	764	233	52
West Coast Cowan	18	13	5	0	0	0	1365	912	150	52
Fremantle C.B.C	18	10	8	0	0	0	1042	1000	104	40
Willetton	18	6	12	0	0	0	939	1325	71	24
Stirling	18	6	12	0	0	0	741	1464	51	24
Safety Bay	18	5	13	0	0	0	981	1589	62	20
Kingsway	18	5	13	0	0	0	799	1430	56	20
Forrestdale	18	2	16	0	0	0	796	1878	42	8
E2										
E2 TEAM	Р	w	L	o D	в	FF	For	Agst	%	PTS
	Р 16	W 15	L 1	0 D 0	В 2	FF 0	For 1798	Agst 503	<mark>%</mark> 357	PTS 60
TEAM			-	-	-			-		
TEAM Thornlie	16	15	1	0	2	0	1798	503	357	60
TEAM Thornlie Ocean Ridge	16 16	15 11	1 5	0 0	2 2	0 0	1798 1261	503 746	357 169	60 44
TEAM Thornlie Ocean Ridge Whitford	16 16 16	15 11 11	1 5 5	0 0 0	2 2 2	0 0 0	1798 1261 1183	503 746 861	357 169 137	60 44 44
TEAM Thornlie Ocean Ridge Whitford Wanneroo	16 16 16 16	15 11 11 9	1 5 5 7	0 0 0 0	2 2 2 2	0 0 0 0	1798 1261 1183 970	503 746 861 798	357 169 137 122	60 44 44 36
TEAM Thornlie Ocean Ridge Whitford Wanneroo North Beach	16 16 16 16 16	15 11 11 9 9	1 5 5 7 7	0 0 0 0 0	2 2 2 2 2 2 2	0 0 0 0 0	1798 1261 1183 970 842	503 746 861 798 746	357 169 137 122 113	60 44 44 36 36
TEAM Thornlie Ocean Ridge Whitford Wanneroo North Beach Wesley Curtin	16 16 16 16 16 16	15 11 11 9 9 7	1 5 5 7 7 9	0 0 0 0 0 0	2 2 2 2 2 2 2 2 2	0 0 0 0 0 0	1798 1261 1183 970 842 848	503 746 861 798 746 1009	357 169 137 122 113 84	60 44 44 36 36 28
TEAM Thornlie Ocean Ridge Whitford Wanneroo North Beach Wesley Curtin High Wycombe	16 16 16 16 16 16 16	15 11 11 9 9 7 6	1 5 7 7 9 10	0 0 0 0 0 0 0	2 2 2 2 2 2 2 2 2 2	0 0 0 0 0 0 0	1798 1261 1183 970 842 848 749	503 746 861 798 746 1009 1121	357 169 137 122 113 84 67	60 44 44 36 36 28 28 24
TEAM Thornlie Ocean Ridge Whitford Wanneroo North Beach Wesley Curtin High Wycombe Warnbro	16 16 16 16 16 16 16 16	15 11 11 9 9 7 6 3	1 5 7 7 9 10 13	0 0 0 0 0 0 0 0	2 2 2 2 2 2 2 2 2 2 2 2 2 2	0 0 0 0 0 0 0 0 0	1798 1261 1183 970 842 848 749 583	503 746 861 798 746 1009 1121 1302	357 169 137 122 113 84 67 45	60 44 36 36 28 24 12
TEAM Thornlie Ocean Ridge Whitford Wanneroo North Beach Wesley Curtin High Wycombe Warnbro Cockburn Lakes	16 16 16 16 16 16 16 16	15 11 11 9 9 7 6 3	1 5 7 7 9 10 13	0 0 0 0 0 0 0 0	2 2 2 2 2 2 2 2 2 2 2 2 2 2	0 0 0 0 0 0 0 0 0	1798 1261 1183 970 842 848 749 583	503 746 861 798 746 1009 1121 1302 1438	357 169 137 122 113 84 67 45	60 44 36 36 28 24 12
TEAM Thornlie Ocean Ridge Whitford Wanneroo North Beach Wesley Curtin High Wycombe Warnbro Cockburn Lakes E3	16 16 16 16 16 16 16 16	15 11 11 9 9 7 6 3 1	1 5 7 7 9 10 13 15	0 0 0 0 0 0 0 0 0 0	2 2 2 2 2 2 2 2 2 2 2 2 2 2 2 2	0 0 0 0 0 0 0 0 0 0	1798 1261 1183 970 842 848 749 583 290	503 746 861 798 746 1009 1121 1302	357 169 137 122 113 84 67 45 20	60 44 36 36 28 24 12 4
TEAM Thornlie Ocean Ridge Whitford Wanneroo North Beach Wesley Curtin High Wycombe Warnbro Cockburn Lakes E3 TEAM Noranda	16 16 16 16 16 16 16 16 16	15 11 11 9 7 6 3 1	1 5 7 7 9 10 13 15 L	0 0 0 0 0 0 0 0 0 0 0 0 0 0	2 2 2 2 2 2 2 2 2 2 2 2 2 2 2 8	0 0 0 0 0 0 0 0 0 0 0 0 0 7 FF	1798 1261 1183 970 842 848 749 583 290 For	503 746 861 798 746 1009 1121 1302 1438 Agst	357 169 137 122 113 84 67 45 20	60 44 36 36 28 24 12 4 PTS
TEAM Thornlie Ocean Ridge Whitford Wanneroo North Beach Wesley Curtin High Wycombe Warnbro Cockburn Lakes E3 TEAM Noranda Quinns District	16 16 16 16 16 16 16 16 16 16 16 16	15 11 11 9 9 7 6 3 1 W 15	1 5 5 7 7 9 10 13 15 L 1	0 0 0 0 0 0 0 0 0 0 0 0 0 0 0 0	2 2 2 2 2 2 2 2 2 2 2 2 2 2 2 2 2 2 2	0 0 0 0 0 0 0 0 0 0 0 0 0 0 0 0 0 0 0	1798 1261 1183 970 842 848 749 583 290 For 2172	503 746 861 798 746 1009 1121 1302 1438 Agst 461 549	357 169 137 122 113 84 67 45 20 % 471 272	60 44 36 36 28 24 12 4 PTS 60
TEAM Thornlie Ocean Ridge Whitford Wanneroo North Beach Wesley Curtin High Wycombe Warnbro Cockburn Lakes E3 TEAM Noranda Quinns District Coolbinia West Perth	16 16 16 16 16 16 16 16 16 16 16 16 16 1	15 11 11 9 9 7 6 3 1 W 15 12	1 5 5 7 7 9 10 13 15 L 1 4 4	0 0 0 0 0 0 0 0 0 0 0 0 0 0 0 0	2 2 2 2 2 2 2 2 2 2 2 2 2 2 2 2 2 2 2	0 0 0 0 0 0 0 0 0 0 0 0 0 0 0 0 0 0 0	1798 1261 1183 970 842 848 749 583 290 For 2172 1492	503 746 861 798 746 1009 1121 1302 1438 Agst 461 549 689	357 169 137 122 113 84 67 45 20 % 471 272 216	60 44 36 36 28 24 12 4 PTS 60 48
TEAM Thornlie Ocean Ridge Whitford Wanneroo North Beach Wesley Curtin High Wycombe Warnbro Cockburn Lakes E3 TEAM Noranda Quinns District	16 16 16 16 16 16 16 16 16 16 16 16 16 1	15 11 11 9 9 7 6 3 1 W 15 12 12	1 5 5 7 7 9 10 13 15 L 1 4	0 0 0 0 0 0 0 0 0 0 0 0 0 0 0 0 0 0	2 2 2 2 2 2 2 2 2 2 2 2 2 2 2 2 2 2 2	0 0 0 0 0 0 0 0 0 0 0 0 0 0 0 0 0 0 0	1798 1261 1183 970 842 848 749 583 290 For 2172 1492 1487	503 746 861 798 746 1009 1121 1302 1438 Agst 461 549	357 169 137 122 113 84 67 45 20 % 471 272	60 44 36 36 28 24 12 4 PTS 60 48 48
TEAM Thornlie Ocean Ridge Whitford Wanneroo North Beach Wesley Curtin High Wycombe Warnbro Cockburn Lakes E3 TEAM Noranda Quinns District Coolbinia West Perth Brentwood Booragoor Bassendean	16 16 16 16 16 16 16 16 16 16 16 16 16 1	15 11 11 9 9 7 6 3 1 W 15 12 12 12 11 8	1 5 5 7 7 9 10 13 15 L 1 4 4 5 8	0 0 0 0 0 0 0 0 0 0 0 0 0 0 0 0 0 0 0	2 2 2 2 2 2 2 2 2 2 2 2 2 2 2 2 2 2 2	0 0 0 0 0 0 0 0 0 0 0 0 0 0 0 0 0 0 0	1798 1261 1183 970 842 848 749 583 290 For 2172 1492 1487 1274 1089	503 746 861 798 746 1009 1121 1302 1438 Agst 461 549 689 943 1069	357 169 137 122 113 84 67 45 20 % 471 272 216 135 102	60 44 36 36 28 24 12 4 PTS 60 48 48 44 32
TEAM Thornlie Ocean Ridge Whitford Wanneroo North Beach Wesley Curtin High Wycombe Warnbro Cockburn Lakes E3 TEAM Noranda Quinns District Coolbinia West Perth Brentwood Booragoor Bassendean Dianella Morley	16 16 16 16 16 16 16 16 16 16 16 16 16 1	15 11 11 9 9 7 6 3 1 W 15 12 12 12 11	1 5 5 7 7 9 10 13 15 L 1 4 4 5	0 0 0 0 0 0 0 0 0 0 0 0 0 0 0 0 0 0 0	2 2 2 2 2 2 2 2 2 2 2 2 2 2 2 2 2 2 2	0 0 0 0 0 0 0 0 0 0 0 0 0 0 0 0 0 0 0	1798 1261 1183 970 842 848 749 583 290 For 2172 1492 1487 1274	503 746 861 798 746 1009 1121 1302 1438 Agst 461 549 689 943 1069 1366	357 169 137 122 113 84 67 45 20 % 471 272 216 135 102 52	60 44 36 36 28 24 12 4 PTS 60 48 48 44 32 20
TEAM Thornlie Ocean Ridge Whitford Wanneroo North Beach Wesley Curtin High Wycombe Warnbro Cockburn Lakes E3 TEAM Noranda Quinns District Coolbinia West Perth Brentwood Boarogor Bassendean Dianella Morley Swan Valley	16 16 16 16 16 16 16 16 16 16 16 16 16 1	15 11 11 9 9 7 6 3 1 W 15 12 12 12 11 8 5	1 5 5 7 7 9 10 13 15 L 1 4 4 5 8 11 11	0 0 0 0 0 0 0 0 0 0 0 0 0 0 0 0 0 0 0	2 2 2 2 2 2 2 2 2 2 2 2 2 2 2 2 2 2 2	0 0 0 0 0 0 0 0 0 0 0 0 0 0 0 0 0 0 0	1798 1261 1183 970 842 848 749 583 290 2172 1492 1487 1274 1089 709 704	503 746 861 798 746 1009 1121 1302 1438 Agst 461 549 689 943 1069 1366 1673	357 169 137 122 113 84 67 45 20 % 471 272 216 135 102 52 42	60 44 36 36 28 24 12 4 PTS 60 48 48 44 32 20 20
TEAM Thornlie Ocean Ridge Whitford Wanneroo North Beach Wesley Curtin High Wycombe Warnbro Cockburn Lakes E3 TEAM Noranda Quinns District Coolbinia West Perth Brentwood Booragoor Bassendean Dianella Morley	16 16 16 16 16 16 16 16 16 16 16 16 16 1	15 11 11 9 9 7 6 3 1 W 15 12 12 11 8 5 5	1 5 5 7 7 9 10 13 15 L 1 4 4 5 8 11	0 0 0 0 0 0 0 0 0 0 0 0 0 0 0 0 0 0 0	2 2 2 2 2 2 2 2 2 2 2 2 2 2 2 2 2 2 2	0 0 0 0 0 0 0 0 0 0 0 0 0 0 0 0 0 0 0	1798 1261 1183 970 842 848 749 583 290 For 2172 1492 1487 1274 1089 709	503 746 861 798 746 1009 1121 1302 1438 Agst 461 549 689 943 1069 1366	357 169 137 122 113 84 67 45 20 % 471 272 216 135 102 52	60 44 36 36 28 24 12 4 PTS 60 48 48 44 32 20

PHIL SCOTT CO	LIS										LAUKIE KEENE	COI	.15	
TEAM	Ρ	W	L.	D	В	FF	For	Agst	%	PTS	TEAM	Ρ	W	L I
Trinity Aquinas	18	17	0	1	0	0	1728	529	327	70	Bassendean	16	16	0
North Fremantle	18	14	4	0	0	0	1447	779	186	56	Manning	16	13	3
University	18	14	4	0	0	0	1502	834	180	56	Quinns District	16	12	4
Mt Lawley	18	11	6	1	0	0	1505	809	186	46	Lynwood Ferndale	16	10	6
Collegians	18	11	7	0	0	0	1170	1065	110	44	Swan Valley	16	9	7
North Beach	18	8	10	0	0	0	1242	1018	122	32	Kenwick	16	5	11
Swan Athletic	18	6	12	0	0	0	1088	1212	90	24	Gosnells	16	4	12
Hamersley Carine	18	4	14	0	0	0	840	1462	57	16	Safety Bay	16	2	13
Whitford	18	4	14	0	0	0	764	1816	42	16	Beechboro	16	0	15
Maddington	18	0	18	0	0	0	177	1939	9	0	BRETT JONES	OL	rs	
DREW BANFIEI	LD (OLT	S								TEAM	Ρ	W	L
TEAM	Р	W	Ь	D	В	FF	For	Agst	%	PTS	Trinity Aquinas	18	17	1
Fremantle C.B.C	16	14	2	0	2	0	1338	700	191	56	North Fremantle	18	15	3
Wesley Curtin	16	11	5	0	2	0	1114	775	144	44	Fremantle C.B.C.	18	14	4
Kelmscott	16	11	5	0	2	0	1105	910	121	44	University	18	8	10
Kalamunda	16	10	6	0	2	0	1216	799	152	40	North Beach	18	6	12
Scarborough	16	10	6	0	2	0	1120	806	139	40	Mt Lawley	18	5	12
Willetton	16	8	8	0	2	0	981	934	105	32	Wesley Curtin	18	4	14
Kingsley	16	4	12	0	2	0	884	1067	83	16	Collegians	18	3	14
West Coast Cowan	16	3	13	0	2	0	696	1300	54	12	WEST COAST E		FC	COL
Stirling	16	1	15	0	2	0	552	1715	32	4	TEAM	P	W	L
IAN DARGIE CO	DLTS	5									Ballajura	16	15	1
TEAM	Р	w	L	D	В	FF	For	Agst	%	PTS	Swan View	16	15	1
Thornlie	18	16	2	0	0	0	1778	991	179	64	Carisle	16	12	4
Bullcreek Leeming	18	14	4	0	0	0	1474	932	158	56	North Fremantle	16	9	7
Wanneroo	18	13	5	0	0	0	1329	877	152	52	Ellenbrook	16	8	8
Kingsway	18	9	9	0	0	0	1245	1271	98	36	SNESA	16	6	10
Warnbro	18	7	11	0	0	0	1091	1490	73	28	Wanneroo	16	4	12
High Wycombe	18	5	13	0	0	0	1156	1467	79	20	Nollamara	16	3	13
Melville	18	4	13	1	0	0	1031	1445	71	18	Kwinana	16	0	16
Ocean Ridge	18	3	14	1	0	0	731	1362	54	14	INTEGRATED F	001	ΓRΔ	
											TEAM		W	

LAURIE KEENE COLTS

TEAM	Р	W	L	D	В	FF	For	Agst	%	PTS
Bassendean	16	16	0	0	2	0	1748	578	302	64
Manning	16	13	3	0	2	0	1316	773	170	52
Quinns District	16	12	4	0	2	0	1417	634	223	48
Lynwood Fernda	ale 16	10	6	0	2	0	1421	1003	142	40
Swan Valley	16	9	7	0	2	0	1238	885	140	36
Kenwick	16	5	11	0	2	0	1232	1116	110	20
Gosnells	16	4	12	0	2	0	854	1346	63	16
Safety Bay	16	2	13	1	2	0	396	1453	27	10
Beechboro	16	0	15	1	2	0	201	2035	10	2

BRETT JONES COLTS

Ρ	W	L	D	В	FF	For	Agst	%	PTS
18	17	1	0	0	0	2030	414	490	68
18	15	3	0	0	0	1920	643	299	60
18	14	4	0	0	0	1330	704	189	56
18	8	10	0	0	0	1115	1263	88	32
18	6	12	0	0	0	864	1105	78	24
18	5	12	1	0	0	743	1707	44	22
18	4	14	0	0	0	474	1586	30	16
18	3	14	1	0	0	547	1601	34	14
	18 18 18 18 18 18 18	18 17 18 15 18 14 18 8 18 6 18 5 18 4	18 17 1 18 15 3 18 14 4 18 8 10 18 6 12 18 5 12 18 4 14	18 17 1 0 18 15 3 0 18 14 4 0 18 8 10 0 18 6 12 0 18 5 12 1 18 4 14 0	$\begin{array}{cccccccccccccccccccccccccccccccccccc$	$\begin{array}{cccccccccccccccccccccccccccccccccccc$	18 17 1 0 0 0 2030 18 15 3 0 0 0 1920 18 14 4 0 0 0 1330 18 8 10 0 0 1310 18 8 10 0 0 1415 18 6 12 0 0 864 18 5 12 1 0 0 743 18 4 14 0 0 0 474	18 17 1 0 0 0 2030 414 18 15 3 0 0 0 1920 643 18 14 4 0 0 0 1330 704 18 8 10 0 0 0 1151 1263 18 6 12 0 0 0 864 1105 18 5 12 1 0 0 743 1707 18 4 14 0 0 0 474 1586	18 17 1 0 0 0 2030 414 490 18 15 3 0 0 0 1920 643 299 18 14 4 0 0 0 1330 704 189 18 8 10 0 0 0 1115 1263 88 18 6 12 0 0 864 1105 78 18 5 12 1 0 0 743 1707 44 18 4 14 0 0 0 474 1586 30

WEST COAST EAGLES COLTS


TEAM	Р	W	L	D	В	FF	For	Agst	%	PTS
Ballajura	16	15	1	0	2	0	1859	592	314	60
Swan View	16	15	1	0	2	0	1682	596	282	60
Carisle	16	12	4	0	2	0	1601	749	214	48
North Fremantle	16	9	7	0	2	0	1091	911	120	36
Ellenbrook	16	8	8	0	2	0	1094	1191	92	32
SNESA	16	6	10	0	2	0	990	1310	76	24
Wanneroo	16	4	12	0	2	0	845	1390	61	16
Nollamara	16	3	13	0	2	0	854	1568	54	12
Kwinana	16	0	16	0	2	0	311	2020	15	0

TEAM	Р	W	L	D	В	FF	For	Agst	%	PTS
Fremantle CBC Gold	8	7	1	0	0	0	456	297	154	28
Lynwood Ferndale	8	7	1	0	0	0	452	327	138	28
Kingsway (WAIFL)	8	6	1	1	0	0	543	322	169	26
Fremantle CBC Green	8	2	6	0	0	0	359	438	82	8
Warnbro	8	1	7	0	0	0	311	438	71	6
High Wycombe	8	0	7	1	0	0	193	502	38	2



Premiership list

University	74	Coolbinia West Perth		Swanbourne	5	Kingsway	2
Wembley	43	(MHWP, West Perth, 🕚		T.C. Churchlands	5	Muresk	2
North Fremantle	39	Osborne Districts.		Victoria Park	5	Nedlands T.C. (N.S.T.C.)	2
Mount Lawley	29	Coolbinia Yokine)	10	Brentwood Booragoon		Thornlie	2
Collegians (Old Scotch)	26	Dianella Morley		(Brentwood)	4	W.A.C.A.E.	2
North Beach	23	(Dianella, Morley)	10	Lynwood Ferndale	4	T.T.C. Mt Lawley	2
Fremantle CBC		Wesley Curtin		Mosman Park	4	ANZ	1
(Fremantle OB)	22	(WA.I.T., Old Wesley)	10	Sandovers	4	Beechboro	1
Scarborough	22	Kalamunda	9 0	SNESA (St Norberts)	4	Canning Vale	1
West Coast Cowan		Forrestfield	8	Swan View	4	Canning VPSP	1
(West Coast, Cowan		Hamersley Carine		T.T.C. Claremont	4	Churchlands	1
University, City Beach,		(Hamersley)	8	Hellenics	3	City of Perth	1
Floreat Marist, Marist)	20	High Wycombe	8	Manning Rippers		Claremont Nedlands	1
Trinity Aquinas		Ocean Ridge	8	(R&I Bank)	3	Ellenbrook	1
(Trinity O.B.)	18	Warnbro Swans	8	Postals	3	Fire Brigade	1
Stirling (AICA, Balcatta,		Bassendean	7	Rossmoyne	^3⊂	Fremantle	1
Balcatta Osborne Park)	15	Maylands	7	South Fremantle	3	Inglewood Mt Lawley	1
Belmont Districts		Wanneroo	7	South Perth	3	John 23rd	1
(Redcliffe, Belmont,		Willetton	7	Wonderers	3	Maddington	1
Belmont Redcliffe)	13	Bayswater	6	Ascot	2	Mallocks	1
Cockburn Lakes		East Fremantle	6	Ballajura	2	Marangaroo	1
(Robbs Jetty)	13	East Perth	6	Coolbellup	2	Midland	1
Whitford	13	Kingsley	6	East Victoria Park	2	Mundaring	
Innaloo	12	Swan Valley	6	Floreat Park	2	(Mundaring Hills)	1
Carlisle	11	T.T.C. (Teachers College)	6	Forrestdale	2	National Bank	1
Bull Creek Leeming	11	Applecross	5	Girrawheen	2	Navy	1
Melville (Palmyra)	11	Commonwealth Bank	5	Gosnells	2	Nedlands T.T.C	1
Nollamara	11	Midland Junction	5	Graylands T.C.	2	Perth	1
Swan Athletic	11	Rockingham	5	Kelmscott	2 0		





The beer behind WA Amateur footy